



Introducing the new Sky Air A-series with ultra-efficient Bluevolution R-32 technology





Why choose **Sky Air** A-series

Geared for comfort & Variable Refrigerant Temperature



- ✓ Intuitive online control
- ▼ Variable Refrigerant Temperature for optimal comfort
- ▼ Tailored to your customers' needs

Great design flexibility, making planning easier

- ✓ More compact
- **✓** Quieter
- ▼ Extended operating range in all climate conditions

Help is at hand, installer benefits

- ▼ Faster and easier installation and usability
- ☑ Quick & reliable replacement


Daikin at the heart of the system

- Exceptionally low running costs, SEER up to 7.7
- ✓ Low environmental impact, R-32 refrigerant GWP is 68% lower than R-410A
- ▼ Equipped with tested and trusted Daikin technology

BLUEVOLUTION

R-32 is an industry revolution. Be part of it.

- > R-32 is far more environmentally friendly than previous refrigerants
- > Daikin leads the market with R-32 developments
- > First full light commercial range with R-32 in the




Achieving the lowest

environmental impact

Europe's first light commercial system using R-32 refrigerant

- > R-32 Global Warming Potential (GWP) is 68% lower than the industry standard R-410A
- > Highest efficiency (SEER up to 7.7) in the market
- > Does not require yearly refrigerant containment checks, which reduces maintenance costs
- > Contains up to 16% lower refrigerant charge





BLUEVOLUTION



Unrivalled comfort

With the highest energy efficiencies, the Sky Air A-series uses Daikin Variable Refrigerant Technology to optimise comfort and flexibility to meet each customers' needs.

- > Eliminates cold drafts
- > Weather dependent setting

The unique round flow cassette ensures superior indoor comfort at the best energy efficiency to keep your customers shopping longer



- > Intelligent sensors and Variable Refrigerant Temperature avoid cold draughts and ensure energy is used efficiently
- > Near silence operation thanks to quiet mode







✓ App Control

Whether you're a small or large commercial business, our product range provides just the solution to meet your needs.



Online Controller



- > Simple control from your smartphone
- > Control your device at anytime from anywhere
- > For single shop control
- > 3rd party products and services integration via IFTTT



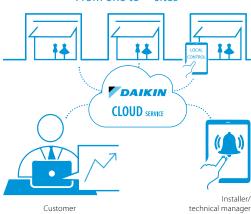
> IFTTT is a solution that connects compatible 3rd party products and services (smart meters, lights, thermostats, ...), so they work best for you.





- > User-friendly touch screen to centrally control your A/C and alarms
- > Connects to the Daikin Cloud Service
- > Built for multi-site control and monitoring
- > Installers and technical managers receive alarm so they can provide remote assistance

From one to ∞ sites





The new Sky Air A-series,

built for any Sky Air application

✓ Lighter and more compact units for easy on-site placement. Unique single fan range up to 14 kW



Full range below 1m in height!



Mew replacement technology

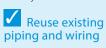


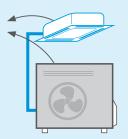
A quicker, easier and more reliable approach when replacing existing systems

- > Reduces any potential disruption and results in a system that significantly reduces energy consumption and bills for customers
- > Hepta filtration ensures reliable operation without the need for pipe cleaning
- > Cost and time effective solution, as the indoor and outdoor units only need be to changed. while keeping the pipe-work










990 mm

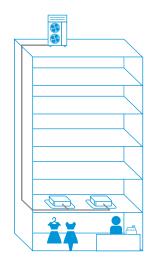





- > Cooling operation from -20°C to 52°C
- > Heating operation down to -20°C









Help is at hand

Benefits

for installers



> Up to 60% of applications can be installed without additional refrigerant charge



Redesigned pivoting front plate for easy access to vital system components



New 7-segment display to view errors and systems settings



Guaranteed reliable performance in all weather conditions, so installers can expect fewer call-outs to site

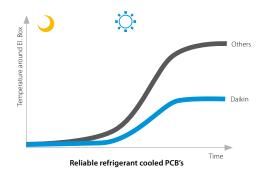
> New refrigerant passes

Lower part of the outdoor heat exchanger and drain holes are kept completely open and free of ice allowing ice water to evacuate perfectly, eliminating all risk of ice build-up.

eliminating all risk of ice bulla-up.



bottom plate refrigerant pass



> Refrigerant cooled PCB's

Reliable and stable cooling, independent from outdoor conditions





A future-proof solution,

Daikin Sky Air A-series uses patented

Daikin technology at the heart of the system

3-row heat exchanger

 Unqiue 3-row heat exchanger to allow compact casing up to 14 kW







Refrigerant cooled PCB

Jigsaw curved propeller



 Curved discharge grill and Jigsaw curved propeller for minimal turbulence and optimal airflow

Daikin swing compressor



R-32

Integration of main moving parts into one component

- > No abrasion
- > No refrigerant leakages
- > High compressor efficiencies
- > Increased system life span





Bottom plate and heat exchanger refrigerant pass



Drain holes are kept ice free



The three new leaders



Outdoor units products overview



Pair and/or twin, triple, double twin applications

System	Type	Model		Availability	Product name	PG	71	100	125	140
							6.8 kW	9.5 kW	12.1 kW	13.4 kW
		Sky ir Alpha-series - Industry leading technology for commercial applications - Dedicated solution for infrastructure cooling - Variable Refrigerant Temperature - Maximum piping length up to 85m	R-32		RZAG-MV1	15	9	9	0	0
		Replacement technology Extended operation range down to -20°C in both heating and cooling Pair, twin, triple and double twin application		June '17	RZAG-MY1	15		0	0	0
Air cooled	Heat	Sky/lif Advance-series - Technology and comfort combined for commercial applications - Very compact and easy to install outdoor units - Maximum piping length up to 50m	R-32 A+	July 17	RZASG-MV1	16	0			
coolea	Heat -V -V -V -V -V -V -V -	- Replacement technology - Operation range down to -15°C both cooling and in heating - Pair, twin, triple and double twin application		July 17	RZASG-MY1	16				
		Sky/sir Active-series - Ideal solution for busy environments and small shops - Very compact and easy to install outdoor units - Maximum piping length up to 30m	R-32	July '17	AZAS-MV1	17	0	O	0	0
		Replacement technology Easy-to-mount outdoor units: roof, terrace or wall Outdoor units with swing or scroll compressor Exclusively offered for pair applications		July 1/	AZAS-MY1	17		O	0	O

/	iain benei	ît overview	Sky/ir Alpha-series	Sky Air Advance-series	Sky/ir Active-series
			RZAG-MV1 / MY1	RZASG-MV1 / MY1	AZAS-MV1 / MY1
SL	Seasonal efficiency - Smart use of energy	Seasonal efficiency gives a more realistic indication on how efficient air conditioners operate over an entire heating or cooling season.	A++	A+	А
care icons	Inverter technology	In combination with inverter controlled outdoor units	•	•	•
We ca	Replacement technology	Service and maintenance with R-22 is prohibited after 1/01/2015, meaning repairs will be impossible to R-22 systems. Avoid unexpected downtime for your customers and replace these systems now!	•	•	•
	120				
Comfort	Night quiet	Lowers the operation sound of the outdoor unit automatically.	•	•	•
5	Auto cooling-heating changeover	Automatically selects cooling or heating mode to achieve the set temperature.	•	•	•
	Variable refrigeration Refrigerative temperature	The intelligent systems ensures highest energy savings with additional comfort to better suit application requirements.	•		
ctions	Twin/triple/double twin application	2, 3 or 4 indoor units can be connected to only 1 outdoor unit even if they have different capacities. All indoor units operate within the same mode (cooling or heating) from one remote control.	•	•	
Other functions	Swing compressor	Outdoor units are fitted with a swing compressor, renowned for its low noise and high reliability	•	•	•
5	Guaranteed operation down to -20°C	Daikin is suitable for all climates, even withstanding severe winter conditions with an operation range down to -20°C.	•		
	Infrastructure cooling	For high sensible, infrastructure cooling applications, dedicated infrastructure cooling settings and allowing asymmetric combinations enhance the system's reliability.	•		

Technical benefits

Compact single fan casing		•	•
Increased piping possibility	85 m	50 m	30 m
New frontplate design	•	•	•
7 segment display	•	•	•
Increased factory charge	•		
Integrated leak check	•		
Refrigerant bottom plate pass	•		
Refrigerant HEX pass	•	•	•
Swing compressor on R-32	•	•	•
Refrigerant cooled PCB's	•	•	•
Intelligent Tablet controller - Online controller app	•	•	•



R-32



Sky Air Alpha-series

Industry leading technology for commercial applications and technical rooms

- > Top efficiency:
- energy labels up to A++ in both cooling and heating
- compressor offers substantial improvements in efficiency
- > The perfect balance in efficiency and comfort due to Variable Refrigerant Temperature: top seasonal efficiency throughout most of the year and quick reaction speed on the hot days.



- > For high sensible infrastructure cooling applications
- > Replace existing systems without having to replace the piping



- > Extended operation range down to -20°C in heating and cooling
- > With a gas cooled PCB, reliable cooling is guaranteed, as it is not influenced by ambient temperature
- > Maximum piping length up to 85m





Comfort cooling combination table

				PCAHG-G					FCAG-A					FFA-A		FDA-A		FDXM-F3					FBA-A						FHA-A					FAA-A		FUA-A			FNA-A			FVA-A		
capaci	ty class	71	100	125	140	35	50	60	71	100	125	140	35	50	60	125	35	50	60	35	50	60	71 1	00 1	25 1	40 3	5 50) 60	71	100	12	5 140	71	100	71	100	125	35	50	60	71	100	125	140
RZAG71MV1	RZAG71MY1					2			Р				2				2			2			Р				2		Р				Р		Р			2			Р			
RZAG100MV1	RZAG100MY1		Р			3	2			Р			3	2			3	2		3	2			Р			3 2			P				Р		Р		3	2			Р		
RZAG125MV1	RZAG125MY1			Р		4	3	2			Р		4	3	2	Р	4	3	2	4	3	2			P		4 3	2			P						Р	4	3	2			Р	
RZAG140MV1	RZAG140MY1	2			Р	4	3		2			Р	4	3			4	3		4	3		2			Ρ.	4 3		2			Р	2		2			4	3					Р

 $P=application\ ; 2/3/4=twin/tripple/double\ twin\ application$

Infrastructure cooling combination table

	24/7		FAA-A				FHA-A							FBA-A					FDXM-F3			FUA-A				FVA-A			FFA-A				FCAHG-G					FCAG-A			
capaci	ty class	71	100	35	50	60	71	100	125	140	35	50	60	71	100	125	140	35	50	60	71	100	125	71	100	125	140	35	50	60	71	100	125	140	35	50	60	71	100	125	140
RZAG71MV1	RZAG71MY1		Р	3	2			Р			3	2			Р			3	2			Р			Р			3	2			Р			3	2			Р		
RZAG100MV1	RZAG100MY1	2		4	3		2			Р	4	3		2			Р	4	3		2						Р	4	3		2			Р	4	3		2			Р
RZAG125MV1	RZAG125MY1	2		4	3		2			Р	4	3		2			Р	4	3		2						Р	4	3		2			Р	4	3		2			Р
RZAG140MV1	RZAG140MY1	2		4	3		2			Р	4	3		2			Р	4	3		2						Р	4	3		2			Р	4	3		2			Р

 $P=Pair, 2=Twin, 3=Triple, 4=Double\ twin; For\ more\ information\ on\ infrastructure\ cooling\ options\ refer\ to\ infrastructure\ cooling\ catalogue.$

More details and final information can be found our **my.daikin.eu**







RZAG-MY1

Outdoor unit				RZAG	71MV1	100MV1	125MV1	140MV1	71MY1	100MY1	125MY1	140MY1
Dimensions	Unit	HeightxWi	dthxDepth	mm	990x940x320	1,430x940x320	1,430x940x320	1,430x940x320	990x940x320	1,430x940x320	1,430x940x320	1,430x940x320
Weight	Unit			kg	71	93	93	93	72	93	93	93
Sound power level	Cooling			dBA	64	66	69	70	65	66	69	70
Sound pressure level	Cooling	Nom.		dBA	46	47	50	51	46	47	50	51
	Heating	Nom.		dBA	49	51	52	52	49	51	52	52
Operation range	Cooling		Min.~Max.	°CDB				-20~	-52			
	Heating		Min.~Max.	°CWB				-20	~18			
Refrigerant	Туре							R-:	32			
	Charge			kg	2,95	3,75	3,75	3,75	2,95	3,75	3,75	3,75
				TCO₂eq	1,99	2,53	2,53	2,53	1,99	2,53	2,53	2,53
	GWP							67	75			
Piping connections	Piping length	OU - IU	Max.	m	55	85	85	85	55	85	85	85
		System	Chargeless	m				4	0			
Power supply	Phase / Frequency	y / Voltage		Hz/V		1~/50/2	20-240			3N~/50/	380-415	

R-32



Sky Air Advance-series

Technology and comfort combined for commercial applications

- > High efficiency:
- Energy labels up to A++ (cooling) /A+ (heating)
- compressor offers substantial efficiency improvements
- > Very compact and easy to install outdoor units
- > Replace existing systems without having to replace the piping



- > Guarantees operation in both heating and cooling mode down to -15°C
- > With a gas cooled PCB, reliable cooling is guaranteed, as it is not influenced by ambient temperature
- > Maximum piping length up to 50m.



Pair, twin, triple and double twin application

				- 1	FCAG-	A				FFA-A		F	DXM-I	3				FBA-A	١		
capac	city class	35	50	60	71	100	125	140	35	50	60	35	50	60	35	50	60	71	100	125	140
RZASG71MV1		2			Р				2			2			2			Р			
RZASG100MV1	RZASG100MY1	3	2			Р			3	2		3	2		3	2			Р		
RZASG125MV1	RZASG125MY1	4	3	2			Р		4	3	2	4	3	2	4	3	2			Р	
RZASG140MV1	RZASG140MY1	4	3		2			Р	4	3		4	3		4	3		2			Р

		FDA-A				FHA-A					FUA-A		FA	A-A		FV	A-A			FNA-A	
capa	city class	125	35	50	60	71	100	125	140	100	125	140	71	100	71	100	125	140	35	50	60
RZASG71MV1			2			Р							Р		Р				2		
RZASG100MV1	RZASG100MY1		3	2			Р			Р				Р		Р			3	2	
RZASG125MV1	RZASG125MY1	Р	4	3	2			Р			Р						Р		4	3	2
RZASG140MV1	RZASG140MY1		4	3		2			Р			Р	2					Р	4	3	

More details and final information can be found our **my.daikin.eu**



RZASG-MV1



RZASG-MY1

Outdoor unit			RZASG	71MV1	100MV1	125MV1	140MV1	100MY1	125MY1	140MY1
Dimensions	Unit	HeightxWidthxDe	pth mm	770x900x320	990x940x320	990x940x320	990x940x320	990x940x320	990x940x320	990x940x320
Weight	Unit		kg	67	73	74	81	74	74	81
Sound power level	Cooling		dBA	65	69	71	72	69	71	72
Sound pressure level	Cooling	Nom.	dBA	49	53	54	55	53	54	55
	Heating	Nom.	dBA	51	57	58	59	57	58	59
Operation range	Cooling	Min.~	Max. °CDB				-15~46			
	Heating	Min.~	Max. °CWB				-15~15,5			
Refrigerant	Туре						R-32			
	Charge		kg	2,45	2,6	2,6	2,9	2,6	2,6	2,9
			TCO₂eq	1,65	1,76	1,76	1,96	1,76	1,76	1,96
	GWP						675			
Piping connections	Piping length	OU - IU Max.	m				50			
		System Charg	jeless m				30			
Power supply	Phase / Frequency	// Voltage	Hz/V		1~/50/2	220-240			3N~/50 / 380-415	



Sky Air Active-series

Ideal solution for small shops

- > High efficiency:
- Energy labels up to A+ (cooling) /A (heating)
- compressor offers substantial efficiency improvements
- > Very compact and easy to install outdoor units
- > Replace existing systems without having to replace the piping



- > Guarantees operation in both heating mode down to -15°C and in cooling mode down to -5°C
- > With a gas cooled PCB, reliable cooling is guaranteed, as it is not influenced by ambient temperature
- > Maximum piping length up to 30m
- > Exclusively offered in pair applications







Pair application

1.1												
		FCA	G-A			FB	A-A			FA	A-A	
Capacity class	71	100	125	140	71	100	125	140	71	100	125	140
AZAS-MV1	Р	Р	Р	Р	Р	Р	Р	Р	Р	Р		
AZAS-MY1		Р	Р	Р		Р	Р	Р		Р		

More details and final information can be found our **my.daikin.eu**



AZAS-MV1



ZAS-MY1

Outdoor unit				AZAS	71MV1	100MV1	125MV1	140MV1	100MY1	125MY1	140MY1
Dimensions	Unit	HeightxW	idthxDepth	mm	770x900x320	990x940x320	990x940x320	990x940x320	990x940x320	990x940x320	990x940x320
Weight	Unit			kg	67	73	74	81	74	74	81
Sound power level	Cooling			dBA	65	70	71	72	70	71	72
Sound pressure level	Cooling	Nom.		dBA	49	53	54	55	53	54	55
	Heating	Nom.		dBA	51	57	58	59	57	58	59
Operation range	Cooling		Min.~Max.	°CDB				-5~46			
	Heating		Min.~Max	°CWB				-15~15,5			
Refrigerant	Туре							R-32			
	Charge			kg	2,45	2,6	2,6	2,9	2,6	2,6	2,9
				TCO₂eq	1,65	1,76	1,76	1,96	1,76	1,76	1,96
	GWP							675			
Piping connections	Piping length	OU - IU	Max.	m				30			
		System	Chargeless	m				30			
Power supply	Phase / Frequenc	y / Voltage		Hz/V		1~/50/2	220-240			3N~/50 / 380-415	

Indoor units

Product overview

Туре	Availability	Model	Product name		PG	
	June '17	UNIQUE High COP, round flow cassette	FCAHG-G		25	
Ceiling mounted cassette	June '17	UNIQUE Round flow cassette	FCAG-A		26-29	
	June '17	UNIQUE Fully flat cassette	FFA-A	GERMAN AGAIN D SPECIAL 2015	33	
	June '17	Slim concealed ceiling unit	FDXM-F3		36	
Concealed ceiling	June 17	Concealed ceiling unit with medium ESP	FBA-A		37-40	
	October '17	Concealed ceiling unit with high ESP	FDA-A		41	
Wall mounted	August '17	Wall mounted unit	FAA-A		42-44	
	August '17	Ceiling suspended unit	FHA-A		45-47	
Ceiling suspended	August '17	UNIQUE 4-way blow ceiling suspended unit	FUA-A		48-49	
	September '17	Floor standing unit	FVA-A		50-51	
Floor standing	September '17	Concealed floor standing unit	FNA-A		53	

Full R-32 BLUEVOLUTION line up

Capacity class

	25	35	50	60	71	100	125	140	Sky Air Alpha- series	Sky Air Advance- series	Sky Air Active- series	
360° air discharge for the highest efficiency and comfort - High COP cassette ensures top performance for commercial applications - Auto cleaning function ensures high efficiency - Intelligent sensors save energy and maximize comfort - Flexibility to suit every room layout					•	•	•	•	✓			
360° air discharge for the highest efficiency and comfort - Auto cleaning function ensures high efficiency - Intelligent sensors save energy and maximize comfort - Flexibility to suit every room layout - Lowest installation height in the market - 27~29 dB(A) on low fan speed		•	•	•	•	•	•	•	✓	✓	✓	-
Unique design in the market that integrates fully flat into the ceiling - Perfect integration in standard architectural ceiling tiles - Blend of iconic design and engineering excellence with a white or silver and white finish - Intelligent sensors save energy and maximize comfort - Flexibility to suit every room layout without changing the location of the unit! - Quietest 600 x 600 cassette on the market	•	•	•	•					✓	✓		
Slim design for flexible installation - Compact dimensions enable installation in narrow ceiling voids - Medium external static pressure up to 40Pa - Small capacity unit developed for small of well insulated rooms - Auto cleaning function ensures high efficiency and reliability		•	•	•	•	•	•	•	✓	✓		NEW auto cleaning option
Slimmest yet most powerfull medium static pressure unit on the market! - Slimmest unit in class, only 245mm - Low operating sound level - Medium external static pressure up to 150Pa facilitates using flexible ducts of varying lengths - Automatic air flow adjustment function measures the air volume and static pressure and adjusts it towards the nominal air flow, guaranteeing comfort		•	•	•	•	•	•	•	✓	✓	✓	NEW Multi zoning option
ESP up to 200Pa, ideal for large sized buildings - Discretely concealed in the ceiling: only the grilles are visible - Possibility to change ESP via wired remote control allows optimisation of the supply air volume - Flexible installation as the air suction direction can be altered from rear to bottom suction							•		✓	✓		-
For rooms with no false ceilings nor free floor space - The air is comfortably spread up- and downwards thanks to 5 different discharge angles - Easy maintenance as this can be done from the front of the unit - Easy to install: 100 class is 35% lighter than previous model - Flexible to install: pipe connection can be bottom, left or right					•	•			√	✓	✓	-
For wide rooms with no false ceilings nor free floor space - Ideal for comfortable air flow in wide rooms thanks to Coanda effect - Even rooms with ceilings up to 3.8m can be heated up or cooled down very easily! - Can be mounted in corners or narrow spaces without any problem		•	•	•	•	•	•	•	√	✓		-
Unique Daikin unit for high rooms with no false ceilings nor free floor space - Even rooms with ceilings up to 3.5m can be heated up or cooled down very easily! - Flexibility to suit every room layout without changing the location of the unit! - Optimum comfort guaranteed with automatic air flow adjustment to the required load - The air is comfortably spread up- and downwards thanks to 5 different discharge angles					•	•	•		✓	✓		-
For spaces with high ceilings - Ideal solution for commercial spaces with no or narrow false ceilings - Even rooms with very high ceilings can be heated up or cooled down very easily! - Guarantees a stable temperature - Vertical and horizontal outblow					•	•	•	•	✓	✓		
Designed to be concealed in walls, only grilles remain visible - Slimmest unit on the market with a depth of only 200mm! - Both window sill or ducted installation are possible thanks to sufficient ESP - Whisper quiet operation allows installation in any location	•	•	•	•					✓	✓		

Benefits overview **Sky/ir**

	Ī	*	Seasonal efficiency - Smart use of energy	Seasonal efficiency gives a more realistic indication on how efficient air conditioners operate over an entire heating or cooling season.
		INVERTER	Inverter technology	In combination with inverter controlled outdoor units
			Home leave operation	During absence, the indoor temperature can be maintained at a certain level.
	we care	3	Fan only	The air conditioner can be used as fan, blowing air without cooling or heating.
*		*	Auto cleaning filter	The filter automatically cleans itself. Simplicity of upkeep means optimum energy efficiency and maximum comfort without the need for expensive or time-consuming maintenance.
			Floor and presence sensor	The presence sensor directs the air away from any person detected in the room, when the air flow control is on. The floor sensor detects the average floor temperature and ensures an even temperature distribution between ceiling and floor.
	ָ ֪֖֖	2	Draught prevention	When starting to warm up or when the thermostat is off, the air discharge direction is set horizontally and the fan to low speed, to prevent draught. After warming up, air discharge and fan speed are set as desired.
1	01110		Whisper quiet	Daikin indoor units are whisper quiet. Also the outdoor units are guaranteed not to disturb the quiet of the neightbourhood.
	ິ [A	Auto cooling-heating changeover	Automatically selects cooling or heating mode to achieve the set temperature.
	Air treatment		Air filter	Removes airborne dust particles to ensure a steady supply of clean air.
1	control	∂ ∂ DRY	Dry programme	Allows humidity levels to be reduced without variations in room temperature.
			Ceiling soiling prevention	A special function prevents air blowing out too long in horizontal position, to prevent ceiling stains.
	<u> </u>	8	Vertical auto swing	Possibility to select automatic vertical moving of the air discharge louvre, for uniform air flow and temperature distribution.
, P		S	Fan speed steps	Allows to select up to the given number of fan speed.
		×	Individual flap control	Individual flap control via the wired remote controller makes it simple to fix the position of each flap individually, to suit any new room configuration. Optional closure kits are available as well.
_				
		24/7	Weekly timer	Timer can be set to start operation anytime on a daily or weekly basis
0	Remote control & tim		Infrared remote control	Infrared remote control with LCD to start, stop and regulate the air conditioner from a distance.
1	one cor	Ī		Wired remote control to start, stop and regulate the air conditioner from a distance.
	Yem [I	Centralised control	Centralised control to start, stop and regulate several air conditioners from one central point.
			Multi zoning NEW	Allows up to 6 individual climate zones with one indoor unit
L				
		24/7	Infrastructure cooling	Remove in a reliable, efficient and flexible way the heat constantly generated by the IT and server equipment to ensure maximum uptime while offering the best return on investment.
] ي	AUTO	Auto-restart	The unit restarts automatically at the original settings after power failure.
, c 140			Self-diagnosis	Simplifies maintenance by indicating system faults or operating anomalies.
1	ner II	₩	Drain pump kit	Facilitates condensation draining from the indoor unit.
Ċ	5		Twin/triple/double twin application	2, 3 or 4 indoor units can be connected to only 1 outdoor unit even if they have different capacities. All indoor units operate within the same mode (cooling or heating) from one remote control.
			Multi model application	Up to 5 indoor units (even different capacities) can be connected to a single outdoor unit. All indoor units can individually be operated within the same mode.
-			•	

	Ceiling mounted cassette units	I		Concealed ceiling units	J	Ceiling suspended units	4-Way blow ceiling suspended unit	Wall mounted unit	stan	oor ding iits
FCAHG-G	FCAG-A	FFA-A	FDXM-F3	FBA-A	FDA-A	FHA-A	FUA-A	FAA-A	FVA-A	FNA-A
							m			
•	•	•		•	•	•	•	•	•	•
•	•	•		•	•	•	•	•	•	•
•	•	•		•	•	•	•	•	•	•
•	•	•	•	•	•	•	•	•	•	•
•	•		• NEW							
•	•	•								
•	•	•					•			
•	•	•		•						
•	•	•		•	•	•	•	•	•	•
•	•	•	•	•	•	•	•	•	•	•
		I			l	I			l	
•	•	•	•	•	•	•	•	•	•	•
•	•	•							_	
5	5	3	3	3	3	3	5	3	3	2
	3	3	3	3	3	3	3	3	3	2
•	•	•					•			
•	•	•	depending on controller	•	•	•	•	•	•	•
optional	optional	optional	optional	optional	optional	optional	optional	optional		optional
optional	optional	optional	optional	optional	optional	optional	optional	optional	optional	optional
optional	optional	optional	optional	optional	optional	optional	optional	optional	optional	optional
			• NEW	• NEW						
		1	1		1	1				
•	•	•		•		•	•	•	•	
•	•	•	•	•	•	•	•	•	•	•
•	•	•	•	•	•	•	•	•	•	•
standard	standard	standard		standard	standard	optional	standard	optional		
•	•	•		•	•	•	•	•		•
	•	•	•	•		•				•



FCAHG-G/FCAG-A

Auto cleaning cassette

More energy efficient and user-friendly than any other cassette

- > Running costs are reduced by 50% compared with standard solutions
- > Automatic filter cleaning.
- > Less time is required to maintain the filter: dust can be removed easily with a vacuum cleaner without opening the unit.

Finer mesh panel

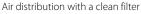
- > For dust prone areas (i.e. clothing and book shops) a finer mesh panel (BYCQ140DGF9) ensures consistent performance and optimum air distribution
- > Clean ceilings ensured thanks to fine mesh and clean filter

BYCQ140DG9	BYCQ140DGF9
Auto-cleaning panel	auto-cleaning panel with fine mesh filter
White with grey louvers	White with grey louvers



Auto-cleaning cassette for maintaining the optimum store atmosphere







Air distribution with a dusty filter

Dust can be removed easily with a vacuum cleaner without opening the unit.





Coral shop, UK

Running costs were reduced by up to 50% compared with standard solutions thanks to clean filter

Energy consumption 9000 Standard round Up to 50% savings 8000 flow cassette thanks to 7000 automated cleaning 6000 5000 Auto cleaning cassette 4000 3000 2000 1000 Dec. May Nov. Jan. Feb. March July April June

Why choose a round flow cassette?

- 360° air discharge for optimum comfort
- Intelligent sensors for maximum efficiency



360° air discharge for improved comfort

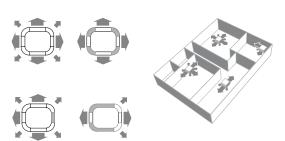
> Industry-first and proven design.

Intelligent sensors improve efficiency and comfort even more

- > The presence sensor adjusts the set point if no one is detected in the room leading to up to 27% savings. It also automatically directs air flow away from any person presence floor sensor to avoid draught.
- > The infrared floor sensor detects the average floor temperature and ensures even temperature distribution between ceiling and floor to prevent cold feet.

Flexible installation

> Flaps can be individually controlled or closed using the wired remote control, to suit room configuration. Optional closure kits are also available.



Benefits for the installer

Benefits for the consultant

- Benefits for the end user

 Designed for use in all types and sizes of commercial offices

Marketing tools

> Visit the website: https://www.daikin.eu/en_us/product-group/round-flow-cassette.html



www.youtube.com/DaikinEurope









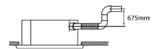
High COP, round flow cassette

360° air discharge for optimum efficiency and comfort

Combination with Sky Air Alpha-series ensures best in class quality, highest efficiency and performance

- > Unified range for R-32 and R-410A simplifying stock
- > High COP cassette ensures top performance, great savings in energy consumption and a comfortable environment for commercial applications
- > Lowest installation height in the market: 204mm for class 71
- > Individual flap control: flexibility to suit every room layout without changing the location of the unit!
- Modern style decoration panel is available in 3 different variations: white (RAL9010) with grey louvers, full white (RAL9010) or auto cleaning panel
- > Automatic filter cleaning results in higher efficiency & comfort and lower maintenance costs. 2 filters available: standard filter and finer mesh filter (for fine dust applications e.g. clothing shops)

- Two optional intelligent sensors improve energy efficiency and comfort.
- No optional adapter needed for DIII-connection, link your unit into the wider building management system.
- Branch duct discharge allows to optimize air distribution in irregular shaped rooms or to supply air to small adjacent rooms
- > Reduced energy consumption thanks to specially developed small tube heat exchanger, DC fan motor and drain pump
- > Optional fresh air intake
- Standard drain pump with 675mm lift increases flexibility and installation speed



Efficiency data			FCAH	G + RZAG	71A + 71LV1	100A + 100LV1	125A + 125LV1	140A + 140LV1	71A + 71LY1	100A + 100LY1	125A + 125LY1	140A + 140LY1		
Cooling capacity	Nom.			kW	6.80	9.5	12.1	13.4	6.80	9.5	12.1	13.4		
Heating capacity	Nom.			kW	7.50	10.8	13.5	15.5	7.50	10.8	13.5	15.5		
Power input	Cooling	Nom.		kW	-	-	-	-	-	-	-	-		
	Heating	Nom.		kW	-	-	-	-	-	-	-	-		
Seasonal efficiency	Cooling	Energy effi	iciency class		A++	A++	-	-	A++	A++	-	-		
(according to		Pdesign		kW	-	-	-	-	-	-	-	-		
EN14825)		SEER			7.72	7.35	-	-	7.72	7.35	-	-		
		Annual energy	y consumption	kWh	-	-	-	-	-	-	-	-		
	Heating (Average	Energy effi	iciency class		A++	A++	-	-	A++	A++	-	-		
	climate)	Pdesign		kW	-	-	-	-	-	-	-	-		
		SCOP/A			4.61	4.81	-	-	4.61	4.81	-	-		
		Annual energy	y consumption	kWh	-	-	-	-	-	-	-	-		
Nominal efficiency	EER		, ,		4.29	4.64	4.08	3.69	4.29	4.64	4.08	3.69		
,	COP				5.04	5.04	4.49	4.12	5.04	5.04	4.49	4.12		
	Annual energy con	sumption		kWh	-	-	-		-	5.01	-			
	Energy labeling Directive	Cooling/H	eating		_	_	_	_		_	_	_		
	Energy labeling Directive	Cooming/11	cuting											
Indoor unit Dimensions	Unit	Hoighty///	dthxDepth	FCAHG mm	71G	100G	125G	140G 288x84	71G	100G	125G	140G		
Weight	Unit	neignixwi	ишхрерш		25		26	288X84			26			
Decoration panel	Model			kg	25 26 25 26									
Decoration panel	Model				BYCQ140DGF9 - auto cleaning panel with fine mesh filter / BYCQ140DG9 - auto cleaning panel / BYCQ1							LQ140DW		
	Colour				- full white / BYCQ140D - white with grey louvers Pure White (RAL 9010)									
	Dimensions	Hoighty/Mi	dthxDepth	mm			120050050			/				
	Weight	neignixwi	ишхрерш				130X950X950	/ 130x950x950		/ 50X950X950				
Air filter				kg				10.3 / 10.3						
Fan - Air flow rate	Type	History / Laure		m³/min		222422		Resin net with r			225422	22 - 12 - 4		
ran - Air now rate	Cooling	High/Low			21.2/12.2	32.3/19.0	33.5/19.9	33.5/21.1	21.2/12.2	32.3/19.0	33.5/19.9	33.5/21.1		
C	Heating	High/Low		m³/min	21.2/12.2	32.3/19.0	33.5/19.9	33.5/21.1	21.2/12.2	32.3/19.0	33.5/19.9	33.5/21.1		
Sound power level	Cooling			dBA	53		61		53		61			
6 1 1	Heating			dBA	53		61		53		61			
Sound pressure level	Cooling	High/Low		dBA	36/29	44/33	45/35	45/37	36/29	44/33	45/35	45/37		
2 ()	Heating	High/Low		dBA	36/29	44/33	45/35	45/37	36/29	44/33	45/35	45/37		
Refrigerant	Туре							R-32 / F						
Control systems	Infrared remote co							BRC7F.						
	Wired remote cont				BRC1D52 / BRC1E53A / BRC1E53B / BRC1E53C									
Power supply	Phase / Frequency	/ Voltage		Hz/V				1~/50/	220-240					
Outdoor unit				RZAG	71MV1	100MV1	125MV1	140MV1	71MY1	100MY1	125MY1	140MY1		
Dimensions	Unit	HeightxWi	dthxDepth	mm	990x940x320	1,430x940x320	1,430x940x320	1,430x940x320	990x940x320	1,430x940x320	1,430x940x320			
Weight	Unit			kg	71	93	93	93	72	93	93	93		
Sound power level	Cooling			dBA	64	66	69	70	65	66	69	70		
Sound pressure level	Cooling	Nom.		dBA	46	47	50	51	46	47	50	51		
	Heating	Nom.		dBA	49	51	52	52	49	51	52	52		
Operation range	Cooling		Min.~Max.	°CDB				-20~	-52					
	Heating		Min.~Max.	°CWB				-20	~18					
Refrigerant	Type<<<<							R-:	32					
	Charge			kg	2,95	3,75	3,75	3,75	2,95	3,75	3,75	3,75		
				TCO₂eq	1,99	2,53	2,53	2,53	1,99	2,53	2,53	2,53		
	GWP							67	75					
Piping connections	Piping length	OU - IU	Max.	m	55	85	85	85	55	85	85	85		
, , ,			CI I					4	0					
		System	Chargeless	m				4	U					

^{*}Note: blue cells contain preliminary data

⁽¹⁾ BYCQ140D7W1: pure white standard panel with grey louvers; BYCQ140D7W1W: pure white standard panel with white louvers; BYCQ140D7GW1: pure white auto cleaning panel. (2) EER/COP according to Eurovent 2012, for use outside EU only

⁽³⁾ The BYCQ140D7W1W has white insulations. Be informed that formation of dirt on white insulation is visibly stronger and that it is consequently not advised to install the BYCQ140D7W1W decoration panel in environments exposed to concentrations of dirt.

⁽⁴⁾ MFA is used to select the circuit breaker and the ground fault circuit interrupter (earth leakage circuit breaker). For more detailed information on each combination, please refer to the electrical data drawing.





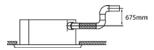
Round flow cassette

360° air discharge for optimum efficiency and comfort

Combination with Sky Air Alpha-series ensures best in class quality, highest efficiency and performance

- > Unified range for R-32 and R-410A simplifying stock
- > Lowest installation height in the market: 204mm for class 71
- > Individual flap control: flexibility to suit every room layout without changing the location of the unit!
- > Modern style decoration panel is available in 3 different variations: white (RAL9010) with grey louvers, full white (RAL9010) or auto cleaning panel
- > Automatic filter cleaning results in higher efficiency & comfort and lower maintenance costs. 2 filters available: standard filter and finer mesh filter (for fine dust applications e.g. clothing shops)
- > Two optional intelligent sensors improve energy efficiency and comfort.

- > No optional adapter needed for DIII-connection, link your unit into the wider building management system.
- Branch duct discharge allows to optimize air distribution in irregular shaped rooms or to supply air to small adjacent rooms
- > Reduced energy consumption thanks to specially developed small tube heat exchanger, DC fan motor and drain pump
- > Optional fresh air intake
- Standard drain pump with 675mm lift increases flexibility and installation speed



Efficiency data			FCA	G + RZAG	71A + 71MY1	100A + 100MY1	125A + 125MY1	140A + 140MY1	71A + 71MV1	100A + 100MV1	125A + 125MV1	140A + 140MV1
Cooling capacity	Nom.			kW	6.8	9.5	12.1	13.4	6.8	9.5	12.1	13.4
Heating capacity	Nom.			kW	7.5	10.8	13.5	15.5	7.5	10.8	13.5	15.5
Power input	Cooling	Nom.		kW	-	-	-	-	-	-	-	-
	Heating	Nom.		kW	-	-	-	-	-	-	-	-
Seasonal efficiency	Cooling	Energy effi	ciency class		A++	A++	-	-	A++	A++	-	-
(according to	-	Pdesign		kW	-	-	-	-	-	-	-	-
EN14825)		SEER			7.34	7.14	-	-	7.34	7.14	-	-
_		Annual energy	consumption	kWh	-	-	-	-	-	-	-	-
	Heating (Average		ciency class		A+	A++	-	-	A+	A++	-	-
	climate)	Pdesign	, , , , , , , , , , , , , , , , , , , ,	kW	-	-	-	-	-	-	-	-
		SCOP/A			4.20	4.61	-	-	4.20	4.61	-	-
		Annual energy	consumption	kWh	-	-	_	-	-	-	_	_
Nominal efficiency	EER				3.43	4.06	3.79	3.37	3.43	4.06	3.79	3.37
rtorimiai emelericy	COP				4.17	4.19	3.64	3.61	4.17	4.19	3.64	3.61
	Annual energy con	sumption		kWh	-	-	3.04	-	-	-	-	5.01
	Energy labeling Directive	Cooling/He	eating	KVVII	-	_	_	_	_	_	_	_
	Energy labeling Directive	Cooming/Tit	catting	FCAC								
Indoor unit Dimensions	Unit	HeightxWi	dthyDenth	FCAG mm	71A 204x840x840	100A	125A 246x840x840	140A	71A 204x840x840	100A	125A 246x840x840	140A
Weight	Unit	rieigitawi	анкрери	kg	21		24		21		24	
Decoration panel	Model			ĸy		2050						0140014
Decoration panel	Model				BYCQ140DGF9 - auto cleaning panel with fine mesh filter / BYCQ140DG9 - auto cleaning panel / BYCQ140D\ - full white / BYCQ140D - white with grey louvers							.Q140DW
	Colour						- Iuli whit			ey louvers		
		11.2.1.1.146	lul. D ul.					Pure White		/== === ===		
	Dimensions	HeightxWi	atnxDeptn	mm			130x950x950	/ 130x950x950		/ 50x950x950		
A1. C1.	Weight			kg								
Air filter	Туре			2	Resin net with mold resistance							
Fan - Air flow rate	Cooling	High/Low		m³/min	15.0/9.1	22.8/12.4	26.0/		15.0/9.1	22.8/12.4	26.0/	
	Heating	High/Low		m³/min	15.0/9.1	22.8/12.4	26.0/12.4 15.0/9.1 22.8/12.4				26.0/	
Sound power level	Cooling			dBA	49	54	5		49	54	5	
	Heating			dBA	49	54	5		49	54	5	
Sound pressure level	Cooling	High/Low		dBA	35/28	37/29	41/		33/28	37/29	41/	
	Heating	High/Low		dBA	33/28	37/29	41/		33/28	37/29	41/	29
Refrigerant	Туре							R-32 /				
Control systems	Infrared remote co							BRC7F				
	Wired remote cont						BRC1D5	2 / BRC1E53A /	BRC1E53B / BF	RC1E53C		
Power supply	Phase / Frequency	/ Voltage		Hz/V				1~/50/	220-240			
Outdoor unit				RZAG	71MV1	100MV1	125MV1	140MV1	71MY1	100MY1	125MY1	140MY1
Dimensions	Unit	HeightxWi	dthxDepth	mm	990x940x320	1,430x940x320	1,430x940x320	1,430x940x320	990x940x320	1,430x940x320	1,430x940x320	1,430x940x32
Weight	Unit			kg	71	93	93	93	72	93	93	93
Sound power level	Cooling			dBA	64	66	69	70	65	66	69	70
Sound pressure level	Cooling	Nom.		dBA	46	47	50	51	46	47	50	51
	Heating	Nom.		dBA	49	51	52	52	49	51	52	52
Operation range	Cooling		Min.~Max.	°CDB				-20 [,]	~52			
	Heating		Min.~Max.	°CWB				-20	~18			
Refrigerant	Туре							R-	32			
	Charge			kg	2,95	3,75	3,75	3,75	2,95	3,75	3,75	3,75
	-			TCO₂eq	1,99	2,53	2,53	2,53	1,99	2,53	2,53	2,53
	GWP			'		,			75	,	,	,
Piping connections	Piping length	OU - IU	Max.	m	55	85	85	85	55	85	85	85
Piping connections		OU - IU System	Max. Chargeless	m m	55	85	85	85 4	55 0	85	85	85



⁽¹⁾ BYCQ140D7W1: pure white standard panel with grey louvers; BYCQ140D7W1W: pure white standard panel with white louvers; BYCQ140D7GW1: pure white auto cleaning panel.

(2) EER/COP according to Eurovent 2012, for use outside EU only | The BYCQ140D7W1W has white insulations. Be informed that formation of dirt on white insulation is visibly stronger and that it is consequently not advised to install the BYCQ140D7W1W

According to Little 12, to use durable 20 only. The included with its asset to concentrations of dirt.





Round flow cassette

360° air discharge for optimum efficiency and comfort

Combination with Sky Air Advance-series ensures good value for money for all types of commercial applications



Efficiency data			FCAG + RZASG	71A + 71MV1	100A + 100MV1	125A + 125MV1	140A + 140MV1	100A + 100MY1	125A + 125MY1	140A + 140MY1	
Cooling capacity	Nom.		kW	6.8	9.5	12.1	13.4	9.5	12.1	13.4	
Heating capacity	Nom.		kW	7.5	10.8	13.5	15.5	10.8	13.5	15.5	
Power input	Cooling	Nom.	kW	-	-	-	-	-	-	-	
	Heating	Nom.	kW	-	-	-	-	-	-	-	
Seasonal efficiency	Cooling	Energy efficienc	y class	A++	A++	-	-	A++	-	-	
(according to		Pdesign	kW	-	-	-	-	-	-	-	
EN14825)		SEER		6.47	6.76	-	-	6.76	-	-	
		Annual energy consu	mption kWh	-	-	-	-	-	-	-	
	Heating (Average	Energy efficienc	y class	A+	A+	-	-	A+	-	-	
	climate)	Pdesign	kW		-	-	-	-	-	-	
		SCOP/A		4.10	4.10	_	_	4.10	_	_	
		Annual energy consu	mption kWh			_	_	-1.10	_	_	
Nominal efficiency	EER	7 miliaur energy consu		3.21	3.46	3.21	3.16	3.46	3.21	3.16	
. tommar emercine	COP			3.79	3.58	3.50	3.41	3.58	3.50	3.41	
	Annual energy cor	sumption	kWh		3.58	3.50	3.41	3.38	3.50	3.41	
	Energy labeling Directive	Cooling/Heating		-	-	-	-	-	-	_	
	Energy labeling Directive	cooming/Ticuting	,					-			
Indoor unit			FCAG		100A	125A	140A	100A	125A	140A	
Dimensions	Unit	HeightxWidthx[<u> </u>					40x840			
Weight	Unit		kg					24			
Decoration panel	Model			BYCQ140DGF9 - auto cleaning panel with fine mesh filter / BYCQ140DG9 - auto cleaning panel / I - full white / BYCQ140D - white with grey louvers							
	Colour					Pı	ure White (RAL 90	110)			
	Dimensions	HeightxWidthx[Depth mm			130x950x95	0 / 130x950x950	/50x950x950			
	Weight		kg	kg 10.3 / 10.3 / 5.4 / 5.4							
Air filter	Type			Resin net with mold resistance							
Fan - Air flow rate	Cooling	High/Low	m³/min	15.0/9.1	22.8/12.4	2.8/12.4 26.0/12.4 22.8/12.4 26.0/12.4					
	Heating	High/Low	m³/min		22.8/12.4	26.0)/12.4	22.8/12.4	26.0	/12.4	
Sound power level	Cooling		dBA		54		58	54		8	
	Heating		dBA		54		58	54		8	
Sound pressure level	Cooling	High/Low	dBA		37/29		/29	37/29	41		
	Heating	High/Low	dBA	33/28	37/29	41	/29	37/29	41	/29	
Refrigerant	Туре						R-32 / R-410A				
Control systems	Infrared remote co						BRC7FA532F				
D	Wired remote cont		Hz/V			BRC1D52 / BR	C1E53A / BRC1E5				
Power supply	Phase / Frequency	/ voitage	HZ/V				1~/50/220-24	0			
Outdoor unit			RZASG	71MV1	100MV1	125MV1	140MV1	100MY1	125MY1	140MY1	
Dimensions	Unit	HeightxWidthx[Depth mm	770x900x320	990x940x320	990x940x320	990x940x320	990x940x320	990x940x320	990x940x320	
Weight	Unit		kg	67	73	74	81	74	74	81	
Sound power level	Cooling		dBA	65	69	71	72	69	71	72	
Sound pressure level	Cooling	Nom.	dBA	49	53	54	55	53	54	55	
	Heating	Nom.	dBA	51	57	58	59	57	58	59	
Operation range	Cooling		n.~Max. °CDB				-15~46				
	Heating	Mir	n.~Max. °CWB				-15~15,5				
Refrigerant	Туре						R-32				
	Charge		kg	2,45	2,6	2,6	2,9	2,6	2,6	2,9	
			TCO₂eq	1,65	1,76	1,76	1,96	1,76	1,76	1,96	
	GWP						675				
		OU - IU Ma					50				
Piping connections	Piping length	OU - IU Ma	x. m				30				
Piping connections	Piping length		rgeless m				30				

^{*}Note: blue cells contain preliminary data

⁽¹⁾ BYCQ140D7W1: pure white standard panel with grey louvers; BYCQ140D7W1W: pure white standard panel with white louvers; BYCQ140D7GW1: pure white auto cleaning panel.

⁽²⁾ EER/COP according to Eurovent 2012, for use outside EU only
(3) The BYCQ140D7W1W has white insulations. Be informed that formation of dirt on white insulation is visibly stronger and that it is consequently not advised to install the BYCQ140D7W1W decoration panel in environments exposed to concentrations of dirt.
(4) MFA is used to select the circuit breaker and the ground fault circuit interrupter (earth leakage circuit breaker). For more detailed information on each combination, please refer to the electrical data drawing.





Round flow cassette

360° air discharge for optimum efficiency and comfort

Ideal solution for small businesses



Efficiency data			FCA	G + AZAS	71A + 71MV1	100A + 100MV1	125A + 125MV1	140A + 140MV1	100A + 100MY1	125A + 125MY1	140A + 140MY1			
Cooling capacity	Nom.			kW	6.8	9.5	12.1	13.0	9.5	12.1	13.0			
Heating capacity	Nom.			kW	7.5	10.8	13.5	15.5	10.8	13.5	15.5			
Power input	Cooling	Nom.		kW	-	-	-	-	-	-	-			
	Heating	Nom.		kW	-	-	-	-	-	-	-			
Seasonal efficiency	Cooling	Energy effi	ciency class		A+	A+	-	-	A+	-	-			
(according to		Pdesign		kW	-	-	-	-	-	-	-			
EN14825)		SEER			5.87	5.67	-	-	5.67	-	-			
•		Annual energy	y consumption	kWh	-	-	-	-	-	-	-			
	Heating (Average	Energy effi	ciency class		Α	A	-	-	A	-	-			
•	climate)	Pdesign		kW	-	-	-	-	-	-	-			
		SCOP/A			4.00	3.85	-	-	3.85	-	-			
		Annual energy	y consumption	kWh	-	-	-	-	-	-	-			
Nominal efficiency	EER				3.11	3.21	3.10	3.00	3.21	3.10	3.00			
	COP				3.61	3.50	3.41	3.30	3.50	3.41	3.30			
	Annual energy cor	sumption		kWh	-	-	-	-	-	-	-			
	Energy labeling Directive	Cooling/H	eating		-	-	-	-	-	-	-			
Indoor unit				FCAG	71A	100A	125A	140A	100A	125A	140A			
Dimensions	Unit	HeiahtxWi	dthxDepth	mm	204x840x840				40x840					
Weight	Unit			kg	21				24					
Decoration panel	Model					GF9 - auto cleanin			Q140DG9 - auto c	leaning panel / B	SYCQ140DW			
	Colour						Pu	re White (RAL 90	10)					
	Dimensions	HeightxWi	dthxDepth	mm		130			0x950 / 50x950x9	50				
	Weight			kg				0.3 / 10.3 / 5.4 / 5						
Air filter	Type							net with mold res						
Fan - Air flow rate	Cooling	High/Low		m³/min	15.0/9.1	22.8/12.4		/12.4	22.8/12.4	26.0	/12.4			
	Heating	High/Low		m³/min	15.0/9.1	22.8/12.4		/12.4	22.8/12.4	26.0				
Sound power level	Cooling			dBA	49	54		8	54	5				
·	Heating			dBA	49	54		8	54	5				
Sound pressure level	Cooling	High/Low		dBA	35/28	37/29	41,		37/29	41,				
	Heating	High/Low		dBA	33/28	37/29	41.		37/29	41,				
Refrigerant	Type					01,-2		R-32 / R-410A						
Control systems	Infrared remote co	ntrol						BRC7FA532F						
,,,,,,,,,,,,,,,,,,,,,,,,,,,,,,,,,,,,,,,	Wired remote cont						BRC1D52 / BR	C1E53A / BRC1E5	3B / BRC1F53C					
Power supply	Phase / Frequency			Hz/V				1~/50/220-240						
Outdoor unit				AZAS	71MV1	100MV1	125MV1	140MV1	100MY1	125MY1	140MY1			
Dimensions	Unit	HeightxWi	dthxDepth	mm	770x900x320	990x940x320	990x940x320	990x940x320	990x940x320	990x940x320	990x940x32			
Weight	Unit			kg	67	73	74	81	74	74	81			
Sound power level	Cooling			dBA	65	70	71	72	70	71	72			
Sound pressure level	Cooling	Nom.		dBA	49	53	54	55	53	54	55			
	Heating	Nom.		dBA	51	57	58	59	57	58	59			
Operation range	Cooling		Min.~Max.	°CDB	5.		50	-5~46	, J,	50				
	Heating		Min.~Max	°CWB				-15~15,5						
Refrigerant	Туре				R-32									
-	Charge			kg	2,45	2,6	2,6	2,9	2,6	2,6	2,9			
				TCO₂eq	1,65	1,76	1,76	1,96	1,76	1,76	1,96			
	GWP							675						
Piping connections	Piping length	OU - IU	Max.	m				30						
		System	Chargeless	m				30						
Power supply	Phase / Frequency	.,			z/V 1~/50/220-240 3N~/50 / 380-415									

^{*}Note: blue cells contain preliminary data

⁽¹⁾ BYCQ140D7W1: pure white standard panel with grey louvers; BYCQ140D7W1W: pure white standard panel with white louvers; BYCQ140D7GW1: pure white auto cleaning panel. (2) EER/COP according to Eurovent 2012, for use outside EU only

⁽³⁾ The BYCQ140D7WIW has white insulations. Be informed that formation of dirt on white insulation is visibly stronger and that it is consequently not advised to install the BYCQ140D7WIW decoration panel in environments exposed to concentrations of dirt.



BLUEVOLUTION

Round flow cassette

360° air discharge for optimum efficiency and comfort

Combination with Split outdoor units is ideal for small retail, offices or residential applications



Efficiency data			FC	AG + RXM	35A + 35M9	50A +		60A + 60M		
Cooling capacity	Nom			kW	3.4	5		5.7		
Heating capacity	Nom.			kW	4.2	6	.0	7.0		
Power input	Cooling	Min./Nom.		kW	-	-		-		
	Heating	Min./Nom.		kW	=	-		<u>-</u>		
Seasonal efficiency	Cooling		ciency class			A++		A+		
according to		Pdesign		kW	-	-		-		
EN14825)		SEER			6,41	6,		6,28		
<u></u>		Annual energy		kWh	-	-		-		
	Heating (Average		ciency class	1344		A++		A+		
	climate)	Pdesign		kW	-	-		-		
		SCOP/A		1344	4,90	4,		4,00		
	EER	Annual energy	consumption	kWh				-		
Nominal efficiency	COP				3,77	3,		3,51		
				LAME	3,50	3,		3,52		
	Annual energy con Energy labeling Directive		atina	kWh	455 (2)	705		820 (2)		
	Energy labeling Directive	Cooling/He	eating		A/B	A,	Α	A/B		
ndoor unit				FCAG	35F	50)F	60F		
Dimensions	Unit	HeightxWi	dthxDepth	mm		204x84				
Veight	Unit			kg	18	20170	19			
Decoration panel	Model			ng		uning panal with for a real CI		a classing part / DVCO1 405		
accordation parier					BTCQ140DGF9 - auto clea	ning panel with fine mesh fil				
						white with grey louvers	,			
	Colour					(RAL 9010)				
	Dimensions	HeightxWi	dthxDepth	mm) / 50x950x950 / 50x950; 3 / 5.4 / 5.4	x950			
	Weight			kg						
\ir filter	Type					Resin net with I	nold resistance			
an - Air flow rate	Cooling	High/Low		m³/min	12.5/8.7	12.6	/8.7	13.6/8.7		
	Heating	High/Low		m³/min	12.5/8.7	12.5/8.7 12.6/8.		13.6/8.7		
Sound power level	Cooling			dBA		49		51		
	Heating			dBA		49		51		
Sound pressure level	Cooling	High/Low		dBA		31/27		33/28		
Journa pressure level	Heating	High/Low		dBA			33/28			
Refrigerant	Type	Tilgii/Low		UDA		31/27 R-32 / I	0.4104	53/26		
Control systems	Infrared remote co	ntral				BRC7F				
Control systems										
S	Wired remote cont			Hz/V			BRC1E53B / BRC1E53C			
Power supply	Phase / Frequency	/ voitage		HZ/V		1~/50/	220-240			
Outdoor unit				RXM	25M9	35M9	50M9	60M9		
Dimensions	Unit	HeightxWi	dthxDepth	mm	550x76	5x285				
Veight	Unit			kg	32	2		44		
Sound power level	Cooling			dBA	59	61		63		
•	Heating			dBA	59	61	62	63		
Sound pressure level	Cooling	High/Low		dBA	46/-	49/-	02	48/44		
Journa pressure level				dBA						
	Heating	High/Low	14: 14:		47/-	49/-		49/45		
Operation range	Cooling	Ambient	Min.~Max.	°CDB		-10-				
	Heating	Ambient	Min.~Max.	°CWB		-15	~18			
Refrigerant	Type					R-	32			
	Charge			kg	0.7	6	1.4	1.45		
	-			TCO₂eq	0		0.9	1.0		
	GWP			2	0	67		1.0		
lining connections	Liquid	OD		man-						
Piping connections				mm		6.	35			
	Gas	OD		mm	9.5					
	Piping length	OU - IU	Max.	m	30)		30		
		System	Chargeless	m	m 10					
	Additional refrigera	ant charge		kg/m		0.02 (for piping leng				
	Level difference	IU - OU	Max.	m	20		, sacceaning rolli)	20		
			ITIUA.	111	20	,		20		
lower supply				U-z /\/		4 /=0 /	220 240			
Power supply Current - 50Hz	Phase / Frequency Maximum fuse am	/ Voltage		Hz/V A	10	1~/50/	220-240	15		

^{*}Note: blue cells contain preliminary data

⁽¹⁾ EER/COP according to Eurovent 2012, for use outside EU only
(2) BYCQ140D7W1: pure white standard panel with grey louvers; BYCQ140D7W1W: pure white louvers; BYCQ140D7GW1: pure white auto cleaning panel.
(3) The BYCQ140D7W1W has white insulations. Be informed that formation of dirt on white insulation is visibly stronger and that it is consequently not advised to install the BYCQ140D7W1W decoration panel in environments exposed to concentrations of dirt.

⁽⁴⁾ MFA is used to select the circuit breaker and the ground fault circuit interrupter (earth leakage circuit breaker). For more detailed information on each combination, please refer to the electrical data drawing.





Why choose fully flat cassette

- Unique design in the market that integrates fully flat into the ceiling
- Advanced technology and top efficiency combined
- Most guiet cassette available on the market

FFA-A



Choice between grey or white panel





Benefits for the installer

- > Unique product in the market
- Most quiet unit (25dBA)
- The user-friendly remote control, available in severa languages, enables the easy set-up of sensor option and control of the individual flap position
- > Meeting European design taste

Benefits for the consultant

- > Unique product in the market!
- Blends seamlessly in any modern office interior design
- Ideal product to improve BREEAM score/EPBD in combination with Sky Air (FFQ-C) or VRV IV heat pump units (FXZQ-A).

Benefits for the end user

- Engineering excellence and unique design in one
- > Most quiet unit (25dBA)
- Perfect working conditions: no more cold draughts
- Save up to 27% on your energy bill thanks to the optional sensors
- > Flexible usage of space and suits any room configuration thanks to individual flap control
- User-friendly remote control, available in several languages.





Unique design

- Designed by a European design office to fully meet the European taste.
- > Fully flat into the ceiling, leaving only 8mm.
- > Fully integrated in the one ceiling tile, enabling lights, speakers and sprinklers to be installed in adjoining ceiling tiles.
- > Decoration panel available in 2 colours (white and white-silver).





Differentiating in technology

Optional presence sensor

- When the room is empty, it can adjust the set temperature or switch off the unit – saving energy.
- When people are detected, the direction of the airflow is adapted to avoid cold draughts being directed towards occupants.


Optional floor sensor

 Detects the temperature difference and re-directs the airflow to ensure even temperature distribution.



Top efficiency

- > Seasonal labels up to A
- When the room is empty, the sensor option can adjust the set temperature or switch off the unit – saving up to 27% energy.
 - * for FFQ25,35C in combination with RXS25,35L3



Other benefits


- Individual flap control: easily control one or more flaps via the wired remote controller (BRC1E*) when rearranging the room. When fully closing or blocking the flaps, the option "Sealing member of air discharge outlet" is needed.
- > Most silent cassette in the market (25dBA), important for office applications.



Marketing tools

- > https://www.daikin.eu/en_us/product-group/fully-flat-cassette.html
- > www.youtube.com/DaikinEurope











Fully flat cassette

Unique design in the market that integrates fully flat into the ceiling

- > Unified range for R-32 and R-410A simplifying stock
- > Outdoor unit silent operation: "silent" button on the remote control lowers the operation sound of the outdoor unit by 3dBA to ensure a quiet environment for the neighbourhood.
- Fully flat integration in standard architectural ceiling tiles, leaving only 8mm
- Remarkable blend of iconic design and engineering excellence with an elegant finish in white or a combination of silver and white
- > Individual flap control: flexibility to suit every room layout without changing the location of the unit!
- > Two optional intelligent sensors improve energy efficiency and



> No optional adapter needed for DIII-connection, link your unit into the wider building management system.



- > Reduced energy consumption thanks to specially developed small tube heat exchanger, DC fan motor and drain pump
- > Optional fresh air intake
- Standard drain pump with 675mm lift increases flexibility and installation speed

Efficiency data			FFA + RXM	1 25A + 25M9	35A + 35M9	50A + 50M9	60A + 60M9			
Cooling capacity	Nom.		k۷	2.5	3.4	5	5.7			
Heating capacity	Nom.		k٧	3.2	4.2	5.8	7.0			
Power input	Cooling	Min./Nom./Max	. kV	-	-	-	-			
	Heating	Min./Nom./Max	kV	-	-	-	-			
Seasonal efficiency	Cooling	Energy efficiend	cy class		A++	Α	+			
(according to	J	Pdesign	, kV	-	_	_	_			
EN14825)		SEER		6.17	6.38	5.98	5.76			
		Annual energy cons	umption kW		-	3.50	5.70			
•	Heating (Average	Energy efficien			A+		Α			
•	climate)	Pdesign	kV	-						
	ciiiiate)	SCOP/A	KV	4.24	4.10	3.90	4.04			
		Annual energy cons	umption kW			5.90	4.04			
Nominal efficiency	EER	Allitual ellergy collsi	лприоп куу		-		-			
Nominal efficiency				4.57	3.81	3.24	3.05			
	COP			3.90	3.50	3.49	3.41			
	Annual energy con		kW		-	-	-			
	Energy labeling Directive	Cooling/Heatin	g	-	-	-	-			
ndoor unit			FF	25A	35A	50A	60A			
Dimensions	Unit	HeightxWidthx				575x575				
Weight	Unit		k		16	17	7.5			
Decoration panel	Model			BYFQ6	OCW (white panel) / BYFQ60CS (g	rey panel) / BYFQ60B3W1 (stan	dard panel)			
	Colour				White (N9.5) / White (N9.	5) + Silver / White (RAL9010)				
	Dimensions	HeightxWidthx	Depth mr	า	46x620x620 / 46x6	620x620 55x700x700				
	Weight		. k							
Air filter	Type			Resin net with mold resistance						
Fan - Air flow rate	Cooling	High/Low	m³/mi	9/6.5	10/6.5	12/7.5	14.5/9.5			
	Heating	High/Low	m³/mi		10/6.5	12/7.5	14.5/9.5			
Sound power level	Cooling	111911/2011	dB	27013	51	56	60			
Sound pressure level	Cooling	High/Low	dB		34/25	39/27	43/32			
Souria pressure level	Heating	High/Low	dB							
Refrigerant		nigii/Low	UD	31/25	34/25	39/27	43/32			
	Type			200000		/ R-410A	1 1 1			
Control systems	Infrared remote co			BRC7F5	30W (white panel) / BRC7F530S (ndard panel)			
	Wired remote cont					/ BRC1E53B / BRC1E53C				
Power supply	Phase / Frequency	/ Voltage	Hz/	/	1~/50	/ 220-240				
Outdoor unit			RXI	1 25M9	35M9	50M9	60M9			
Dimensions	Unit	HeightxWidthx	Depth mr	า 55	0x765x285					
Weight	Unit		k		32	4	4			
Sound power level	Cooling		dB	59	61	6	i3			
	Heating		dB	N 59	61	62	63			
Sound pressure level	Cooling	High/Low	dB	46/-	49/-	48	/44			
	Heating	High/Low	dB		49/-		/45			
Operation range	Cooling		n.~Max. °CD			0~46				
	Heating		n.~Max. °CW			5~18				
Refrigerant	Type					R-32				
	Charge		k	1	0.76	1.4	1.45			
	cargc		TCO₂e		0.5	0.9	1.45			
	GWP		rcO₂e	1		675	1.0			
Piping connections	Liquid	OD	mr							
riping connections						5.35				
	Gas	OD	mr		9.5					
	Piping length	OU - IU Ma			30		0			
				m 10						
	Additional refriger		kg/r							
		IU - OU Ma	ax. r		20	2	.0			
	Level difference				20					
Power supply	Phase / Frequency		Hz/			/ 220-240				

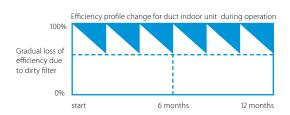
^{*}Note: blue cells contain preliminary data



A unique success story repeated

Reduced runningcosts

- > Automatic filter cleaning
- > Reduces running costs as the filter is alwas clean



Improved room air quality

> Ensures optimum airflow at all times eliminating draft or increased sound

Minimal time required for filter cleaning

- > Dust can easily be removed with a vacuum cleaner, once the dust box is full
- > No more dirty ceilings

Unique technology

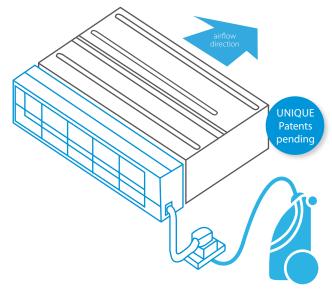
 Unique and newly developed filter technology based on experience from Daikin Auto cleaning cassette



Combination table

	S	plit/	Sky A	ir	VRV								
		FDX	M-F3		FXDQ-A3								
	25	35	50	60	15	20	25	32	40	50	63		
BAE20A62	•	•			•	•	•	•					
BAE20A82									•	•			
BAE20A102			•	•							•		

*Note: blue cells combination to be confirmed



How does it work?

- Filter cleaning takes place automatically with the timing set via the remote control
- The dust is collected in a dustbox integrated in the unit
- Once full dust can be removed easily via a vaccuum cleaner without opening the unit

Specifications

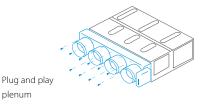
	BAE20A62	BAE20A82	BAE20A102
Heigth (mm)		212	
Width (mm)	764	964	1164
Width (mm) (incl. hanger bracket)	984	1094	1294
Depth (mm)		201	



Increase flexiblity: heat or cool multiple rooms with one indoor unit

The zoning kit increases the flexibility of Split, Sky Air and VRV system applications by allowing multiple individually-controlled climate zones to be served by one indoor unit

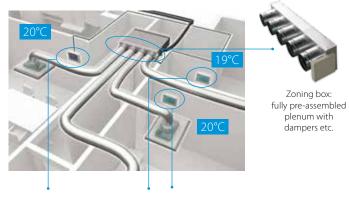
- > Increases comfort levels by allowing more individual zone control
 - Up to 8 individual zones can be served thanks to separate modulating dampers
 - Individual thermostat for room-by-room or zone-by-zone control
- > Eco-adapt reduces the power consumption thanks to use dynamic setpoint temperatures
- > Automatic air flow adjustment according to the demand
- > Easy to install, integrates with the Daikin indoor units and system controls
- > Promote the all in one package for the multi-zoning
- Time saving as plenum comes fully pre-assembled with dampers, and control boards
- > Reduces the amount of refrigerant required in the installation



Connectable to: (preliminary)

- > FDXM-F3
- > FBO-D
- > ADEQ-C
- > FXDQ-A3
- > FXSQ-A

How does it work?



Individual zone thermostats

Blueface - Airzone Main Thermostat

- Color graphic interface for controlling zones
- Wired communication

Airzone Zone Thermostat

- Graphic interface with low-energy e-ink screen for
- controlling zones

 > Radio communi-

cation

Airzone Zone Thermostat

- Thermostat
 with buttons for
 controlling the
 temperature
- > Radio communication

BLUEVOLUTION

Concealed ceiling unit

Compact concealed ceiling unit, with a height of only 200mm

- > Unified range for R-32 and R-410A simplifying stock
- Discretely concealed in the ceiling: only the suction and discharge grilles are visible
- Compact dimensions, can easily be mounted in a ceiling void of only 240mm



- Medium external static pressure up to 40Pa facilitates unit use with flexible ducts of varying lengths
- > Low energy consumption thanks to DC fan motor
- > Seasonal efficiency values up to A+ in cooling and heating



		FDX	(M + RXM	25F3 + 25M9	35F3 + 35M9	50F3 + 50M9	60F3 + 60M9	
Min./Nom./Max.			kW	1.3/2.4/3.0	1.4/3.4/3.8	1.7/5.0/5.3	1.7/6.0/6.5	
Min./Nom./Max.			kW	1.3/3.2/4.5	1.4/4.0/5.0	1.7/5.8/6.0	1.7/7.0/8.0	
Cooling	Nom.		kW	0.641	1.148	1.650	2.060	
Heating	Nom.		kW	0.800	1.150	1.870	2.180	
•	Energy effic	iency class		A+	A	A+	A	
3				2.40	3.40	5.00	6.00	
				5.63	5.21	5.72	5.51	
		onsumption	kWh				381	
Heating (Average								
climate)	• • • • • • • • • • • • • • • • • • • •				2 90			
·			KVV				3.80	
		oncumption	k/M/b				1,693	
EED	Allitual energy C	onsumption	KVVII		·		2.91 (1)	
			1344				3.21 (1)	
			kWh				1,030	
Energy labeling Directive				A/A	B/A	B/D	C/C	
			FDXM	25F3	35F3	50F3	60F3	
Unit	Jnit HeightxWidthxDepth			200x750x620		200x1,150x620		
Unit	Init			2	21 30		30	
Туре	Туре			Removable / washable / mildew proof				
Cooling	High/Low			8.7	8.7/7.3 12.0/10.0 16		16.0/13.5	
Heating	High/Low		m³/min	8.7/7.3		16.0/13.5		
			Pa	30		40		
· · · · · · · · · · · · · · · · · · ·						55	56	
				**			56	
	High/Low					38/30		
	-							
Power supply Phase / Frequency / Voltage						-		
			RXM	25M9	35M9	50M9	60M9	
	HeightxWidthxDepth		mm	550x7	550x765x285			
Unit			kg	3	32	44		
Cooling			dBA	59	61		63	
Heating			dBA	59	61	62	63	
Cooling	High/Low		dBA	46/-	49/-	48	3/44	
Heating	High/Low		dBA	47/-	49/-	49	9/45	
Cooling	Ambient	Min.~Max.	°CDB		-10)~46		
Heating	Ambient Min.~Max. °CWB			-15~18				
Туре				R-32				
Charge	kg		0.76		1.4	1.45		
	TC		TCO₂eq	0.5		0.9	1.0	
GWP			675					
oing connections Liquid		OD mm		6.35				
Gas	OD		mm	9	0.5			
Piping length			m	30		30		
		Chargeless	m	10				
. ip.i.g iciigiii	System				0.02 (for piping length exceeding 10m)			
	System ant charge		ka/m		0.02 (for piping lop	ath exceeding 10m)		
Additional refriger	ant charge		kg/m m	-		•	20	
	ant charge IU - OU	Max.	kg/m m Hz/V	2	20	•	20	
	Min./Nom./Max. Cooling Heating Cooling Heating (Average climate) EER COP Annual energy cor Energy labeling Directive Unit Unit Type Cooling Heating Nom. Cooling Heating Cooling Heating Unit Unit Cooling Heating Unit Unit Unit Unit Unit Unit Cooling Heating Type Charge	Min./Nom./Max. Cooling Nom. Heating Nom. Cooling Energy effor Pdesign SEER Annual energy of Pdesign SCOP/A Annual energy of	Min./Nom./Max. Min./Nom./Max. Cooling Nom. Heating Nom. Energy efficiency class Pdesign SEER Annual energy consumption Eergy efficiency class Pdesign SCOP/A Annual energy consumption EER COP Annual energy consumption Energy labeling Directive Cooling/Heating Unit HeightxWidthxDepth Unit Type Cooling High/Low Heating High/Low Heating High/Low Heating High/Low Heating High/Low Heating High/Low Type Infrared remote control Phase / Frequency / Voltage Unit HeightxWidthxDepth Unit Cooling High/Low Heating High/Low Type Infrared remote control Phase / Frequency / Voltage Unit HeightxWidthxDepth Unit Cooling High/Low Heating High/Low Heating High/Low Heating High/Low Ambient Min.~Max. Heating High/Low Cooling High/Low Heating High/Low Min.~Max. Heating Ambient Min.~Max. Type Charge	Min./Nom./Max. kW Cooling Nom. kW Heating Nom. kW Cooling Energy efficiency class Pdesign kW kW SEER Annual energy consumption kWh kWh Heating (Average climate) Energy efficiency class Pdesign kW SCOP/A Annual energy consumption kWh kWh EER COP Annual energy consumption kWh kWh Energy labeling Directive cooling/Heating FDXM Unit HeightxWidthxDepth mm mm Unit HeightxWidthxDepth wmm m³/min Nom. Pa Cooling High/Low m³/min dBA Heating High/Low dBA dBA Cooling High/Low dBA dBA Heating High/Low dBA Haz /v Wired remote control Wired remote control Wired remote control dBA Cooling High/Low dBA Aga Cooling High/Low dBA Aga Cooling High/Low dBA Aga Cooling High/Low dBA Aga Cooling Ambient Min.~Max. "CDB Heating Ambie	Min./Nom./Max. kW 1.3/2.4/3.0 Min./Nom./Max. kW 1.3/3.2/4.5 Cooling Nom. kW 0.641 Heating Nom. kW 0.800 Cooling Energy efficiency class A+ Pdesign kW 2.40 SEER 5.63 Annual energy consumption kWh 1.49 Heating (Average climate) Energy efficiency class A+ 4.00 4.00 5.00 4.00 6.00	Min./Nom/Max. kW 1.3/2.4/3.0 1.4/3.4/3.8 Min./Nom/Max. kW 1.3/3.2/4.5 1.4/4.0/5.0 Cooling Nom. kW 0.641 1.148 Heating Nom. kW 0.800 1.150 Cooling Energy efficiency class A+ A Pdesign kW 2.40 3.40 SEER 5.63 5.21 Annual energy consumption kWh 149 2.28 Heating (Average climate) Energy efficiency class A+ SECDE/A Amula energy consumption kWh 2.60 2.90 SCOP/A 4.24 3.88 1,047 EER 3.74 (1) 2.96 (1) COP 4.00 (1) 3.48 (1) Annual energy consumption kWh 321 574 Erergy labeling Directive Cooling/Heating A/A B/A Unit Heightz WildthxDepth mm 2007.50x50 1 Unit Heightz Low m³/min 8.77.3 </td <td> Min./Mom./Max</td>	Min./Mom./Max	

^{*}Note: blue cells contain preliminary data

⁽¹⁾ EER/COP according to Eurovent 2012, for use outside EU only,

⁽²⁾ MFA is used to select the circuit breaker and the ground fault circuit interrupter(earth leakage circuit breaker). For more detailed information on each combination, please refer to the electrical data drawing.



Concealed ceiling unit with medium ESP

Slimmest yet most powerful medium static pressure unit on the market

Combination with Sky Air Alpha-series ensures best in class quality, highest efficiency and performance

- > Unified range for R-32 and R-410A simplifying stock
- > Top efficiency in the market! Energy label up to A++
- > Slimmest unit in class, only 245mm (300mm built-in height) and therefore narrow ceiling voids are no longer a challenge
- > Lowest sound levels in the market: down to 25dBA!
- Medium external static pressure up to 150Pa facilitates using flexible ducts of varying lengths
- Possibility to change ESP via wired remote control allows optimisation of the supply air volume
- > Discretely concealed in the ceiling: only the suction and discharge grilles are visible
- > Optional fresh air intake
- Reduced energy consumption thanks to specially developed DC fan motor and drain pump
- > No optional adapter needed for DIII-connection, link your unit into the wider building management system.
- > Flexible installation: air suction direction can be altered from rear to bottom suction and choice between free use or connection to optional suction grilles



 Standard built-in drain pump with 625mm lift increases flexibility and installation speed

Efficiency data			FB	A + RZAG	71A + 71MV1	100A + 100MV1	125A + 125MV1	140A + 140MV1	71A + 71MY1	100A + 100MY1	125A + 125MY1	140A + 140MY1
Cooling capacity	Nom.			kW	6.80	9.50	12.1	13.4	6.80	9.50	12.1	13.4
Heating capacity	Nom.			kW	7.50	10.8	13.5	15.5	7.50	10.8	13.5	15.5
Power input	Cooling	Nom.		kW	-	-	-	-	-	-	-	-
	Heating	Nom.		kW	-	-	-	-	-	-	-	-
Seasonal efficiency	Cooling	Energy lak	el		A++	A++	-	-	A++	A++	-	-
(according to		Pdesign		kW	-	-	-	-	-	-	-	-
EN14825)		SEER			6.65	6.16	-	-	6.65	6.16	-	-
		Annual energy	consumption	kWh	-	-	-	-	-	-	-	-
	Heating (Average	Energy lak	el		A+	A++	-	-	A+	A++	-	-
•	climate)	Pdesign		kW	-	-	-	-	-	-	-	-
		SCOP/A			4.31	4.78	-	-	4.31	4.78	-	-
		Annual energy	consumption	kWh	-	-	-	-	-	-	-	-
Nominal efficiency	EER	•			3.78 (1)	4.00 (1)	3.38 (1)	3.52 (1)	3.78 (1)	4.00 (1)	3.38 (1)	3.52 (1)
	COP				4.21 (1)	4.45 (1)	3.98 (1)	3.60 (1)	4.21 (1)	4.45 (1)	3.98 (1)	3.60 (1)
	Annual energy con	sumption		kWh	-	-	-	-	-	-	-	-
	Energy label	Cooling/H	eating		-	-	-	-	-	-	-	-
Indoor unit				FBA	71A	100A	125A	140A	71A	100A	125A	140A
Dimensions	Unit	HeightxW	idthxDepth	mm	245x1,000x800		245x1,400x800		245x1,000x800		245x1,400x800	
Weight	Unit kg		35	46			35		46			
Air filter	Type			- 55			Resin net with		P			
Fan - Air flow rate Cooling High/Low			m³/min	18/12.5	29/23		23.5	18/12.5	29/23	34/	23.5	
	Heating	High/Low		m³/min	18/12.5	29/23		23.5	18/12.5	29/23		23.5
Fan - External static pressure		Maximum available/High Pa		150/30/-	150/40/-		/50/-	150/30/-	150/40/-		/50/-	
Sound power level	Cooling		-,	dBA	56	58		52	56	58		2
Sound pressure level	Cooling	High/Low		dBA	30/25	34/30		/32	30/25	34/30		/32
Sound pressure level	Heating	High/Low		dBA	31/25	36/30			31/25	36/30		
Refrigerant	Type	1.1.9.1, 2011		ub/ t	31/23	31/25 36/30 38/32 31/25 36/30 38/32 R-32 / R-410A					752	
Control systems	Infrared remote co	ntrol			BRC4C65							
control systems	Wired remote cont				BRC1E53A / BRC1E53B / BRC1E53C / BRC1D528							
Power supply	Phase / Frequency			Hz/V	1~/50/220-240							
Outdoor unit	·			RZAG	71MV1	100MV1	125MV1	140MV1	71MY1	100MY1	125MY1	140MY1
Dimensions	Unit	HeightxW	idthxDepth	mm	990x940x320	1,430x940x320				1,430x940x320		
Weight	Unit			kg	71	93	93	93	72	93	93	93
Sound power level	Cooling			dBA	64	66	69	70	65	66	69	70
Sound pressure level	Cooling	Nom.		dBA	46	47	50	51	46	47	50	51
	Heating	Nom.		dBA	49	51	52	52	49	51	52	52
Operation range	Cooling		Min.~Max.	°CDB				-20-	~52			
	Heating		Min.~Max.	°CWB				-20	~18			
Refrigerant	Туре							R-	32			
	Charge			kg	2,95	3,75	3,75	3,75	2,95	3,75	3,75	3,75
	CUID			TCO₂eq	1,99	2,53	2,53	2,53	1,99	2,53	2,53	2,53
D'	GWP	011 111							75			
Piping connections	Piping length	OU - IU	Max.	m	55	85	85	85	55	85	85	85
Danier annach	System Chargeless m			40								
Power supply	Phase / Frequency	/ voltage		Hz/V		1~/50/2	20-240			3N~/50/	380-415	

*Note: blue cells contain preliminary data

⁽¹⁾ EER/COP according to Eurovent 2012, for use outside EU only

⁽²⁾ MFA is used to select the circuit breaker and the ground fault circuit interrupter (earth leakage circuit breaker). For more detailed information on each combination, please refer to the electrical data drawing.



Concealed ceiling unit with medium ESP

Slimmest yet most powerful medium static pressure unit on the market

Combination with Sky Air Advance-series ensures good value for money for all types of commercial applications

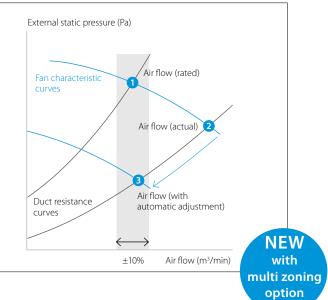
Optimised supply air volume

Automatically selects the most appropriate fan curve to achieve the units' nominal air flow within $\pm 10\%$

Why?

After installation the real ducting will frequently differ from the initially calculated air flow resistance \rightarrow the real air flow may be much lower or higher than nominal, leading to a lack of capacity or uncomfortable air temperature

Automatic Airflow Adjustment function will adapt the unit's fan speed to any ducting automatically(10 or more fan curves are available on every model), making installation much faster



Efficiency data		FE	A + RZASG	71A+ 71MV1	100A + 100MV1	125A + 125MV1	140A + 140MV1	100A + 100MY1	125A + 125MY1	140A + 140MY1
Cooling capacity	Nom.		kW	6.80	9.50	12.1	13.4	9.50	12.1	13.4
Heating capacity	Nom.		kW	7.50	10.8	13.5	15.5	10.8	13.5	15.5
Power input	Cooling	Nom.	kW	-	-	-	-	-	-	-
	Heating	Nom.	kW	-	-	-	-	-	-	-
Seasonal efficiency	Cooling	Energy label		A++	A+	-	-	A+	-	-
(according to	-	Pdesign	kW	-	-	-	-	-	-	-
EN14825)		SEER		6.19	5.83	-	-	5.83	-	-
_		Annual energy consumption	kWh	-	-	-	-	-	-	-
	Heating (Average	Energy label		A+	A+	-	-	A+	-	-
	climate)	Pdesign	kW	-	-	-	-	-	-	-
		SCOP/A		4.01	4.15	-	-	4.15	-	-
		Annual energy consumption	kWh	-	-	-	-	-	-	-
Nominal efficiency	EER	•, ,		3.60 (1)	3.52 (1)	3.29 (1)	3.21 (1)	3.52 (1)	3.29 (1)	3.21 (1)
,	COP			4.12 (1)	3.71 (1)	3.70 (1)	3.50 (1)	3.71 (1)	3.70 (1)	3.50 (1)
	Annual energy cor	nsumption	kWh	-	-	-	-	-	-	-
	Energy label	Cooling/Heating		-	-	-	-	-	-	-
Indoor unit			FBA	71A	100A	125A	140A	100A	125A	140A
Dimensions	Unit	HeightxWidthxDepth	mm	245x1,000x800	245x1,400x800					
Weight	Unit	Unit kg						46		
Air filter	Туре			35		Resin	net with mold re	sistance		
Fan - Air flow rate	Cooling	Cooling High/Low m ³ /min		18/12.5	29/23		/23.5	29/23	34/	23.5
	Heating	High/Low	m³/min	18/12.5	29/23		/23.5	29/23		23.5
Fan - External static pressure	High/Nom./Maxim	imum available/High Pa		150/30/-	150/40/-)/50/-	150/40/-	150	/50/-
Sound power level	Cooling	dBA		56	58		62	58		52
Sound pressure level	Cooling	High/Low	dBA	30/25	34/30	37/32		34/30		/32
	Heating	High/Low	dBA	31/25	36/30		3/32	36/30		/32
Control systems	Infrared remote co			- 1,	BRC4C65					
	Wired remote cont			BRC1E53A / BRC1E53B / BRC1E53C / BRC1D528						
Power supply	Phase / Frequency		Hz/V	1~/50/220-240						
Outdoor unit		-	RZASG	71MV1	100MV1	125MV1	140MV1	100MY1	125MY1	140MY1
Dimensions	Unit	HeightxWidthxDepth	mm	770x900x320	990x940x320	990x940x320	990x940x320	990x940x320	990x940x320	990x940x320
Weight	Unit		kg	67	73	74	81	74	74	81
Sound power level	Cooling		dBA	65	69	71	72	69	71	72
Sound pressure level	Cooling	Nom.	dBA	49	53	54	55	53	54	55
•	Heating	Nom.	dBA	51	57	58	59	57	58	59
Operation range	Cooling	Min.~Max.	°CDB	J.	J.	30	-15~46	3,	30	33
.,	Heating	Min.~Max.	°CWB				-15~15,5			
Refrigerant	Туре		2.70				R-32			
· y	Charge		kg	2,45	2,6	2,6	2,9	2,6	2,6	2,9
	3-		TCO₂eq	1.65	1,76	1,76	1,96	1,76	1,76	1,96
	GWP			1,05	1,70	1,70	675	1,70	1,70	1,50
Piping connections	Piping length	OU - IU Max.	m				50			
pg connections	ping icngur	System Chargeless	m				30			
<u></u>	Di / E			4 /50/220 212	4 /50/220 212	4 /50/220 212		211 /50 / 200 ***	2N /50 / 200 ***	2N /F0 / 205 : -
Power supply	Phase / Frequency	/ voitage	Hz/V	1~/50/220-240	1~/50/220-240	1~/50/220-240	1~/50/220-240	3N~/50 / 380-415	3N~/50 / 380-415	3N~/50 / 380-415



⁽¹⁾ EER/COP according to Eurovent 2012, for use outside EU only

⁽²⁾ MFA is used to select the circuit breaker and the ground fault circuit interrupter (earth leakage circuit breaker). For more detailed information on each combination, please refer to the electrical data drawing.



Concealed ceiling unit with medium ESP

Slimmest yet most powerful medium static pressure unit on the market

Ideal solution for small businesses



Efficiency data			FB	A + AZAS	71A + 71MV1	100A + 100MV1	125A + 125MV1	140A + 140MV1	100A + 100MY1	125A + 125MY1	140A + 140MY1
Cooling capacity	Nom.			kW	6.80	9.50	12.1	13.0	9.50	12.1	13.0
Heating capacity	Nom.			kW	7.50	10.8	13.5	15.5	10.8	13.5	15.5
Power input	Cooling	Nom.		kW	-	-	-	-	-	-	-
	Heating	Nom.		kW	-	-	-	-	-	-	-
Seasonal efficiency	Cooling	Energy lab	el		Α	Α	-	-	Α	-	-
(according to		Pdesign		kW	-	-	-	-	-	-	-
EN14825)		SEER			5.57	5.25	-	-	5.25	-	-
		Annual energ	y consumption	kWh	-	-	-	-	-	-	-
	Heating (Average	Energy lab	el		Α	Α	-	-	Α	-	-
•	climate)	Pdesign		kW	-	-	-	-	-	-	-
		SCOP/A			3.81	3.81	-	-	3.81	-	-
		Annual energ	y consumption	kWh	-	-	-	-	-	-	-
Nominal efficiency	EER				3.24 (1)	3.17 (1)	2.97 (1)	3.01 (1)	3.17 (1)	2.97 (1)	3.01 (1)
	COP				3.70 (1)	3.42 (1)	3.41 (1)	3.41 (1)	3.42 (1)	3.41 (1)	3.41 (1)
	Annual energy cor	sumption		kWh	-	-	-	-	-	-	-
	Energy label	Cooling/H	eating		-	-	-	-	-	-	-
Indoor unit				FBA	71A	100A	125A	140A	100A	125A	140A
Dimensions	Unit	HeightxWi	dthxDepth	mm	245x1,000x800			245x1,4	100x800		
Weight	Unit kg				35			4	16		
Air filter	Туре						Resin r	net with mold res	istance		
Fan - Air flow rate	Cooling	g High/Low m³/min		18/12.5	29/23	34/2	23.5	29/23	34/2	23.5	
	Heating	High/Low		m³/min	18/12.5	29/23	34/2	23.5	29/23	34/2	23.5
Fan - External static pressure	High/Nom./Maximum available/High Pa		150/30/-	150/40/-	150/	′50/-	150/40/-	150/	50/-		
Sound power level	Cooling	dBA		56	58	6	2	58	6	2	
Sound pressure level	Cooling	High/Low		dBA	30/25	34/30	37/32		34/30	37/	'32
	Heating	High/Low		dBA	31/25	36/30	36/30 38/32			38/	'32
Control systems	Infrared remote co	ntrol			BRC4C65						
	Wired remote cont	rol			BRC1E53A / BRC1E53B / BRC1E53C / BRC1D528						
Power supply	Phase / Frequency	/ Voltage		Hz/V	1~/50/220-240						
Outdoor unit				AZAS	71MV1	100MV1	125MV1	140MV1	100MY1	125MY1	140MY1
Dimensions	Unit	HeightxWi	dthxDepth	mm	770x900x320	990x940x320	990x940x320	990x940x320	990x940x320	990x940x320	990x940x320
Weight	Unit			kg	67	73	74	81	74	74	81
Sound power level	Cooling			dBA	65	70	71	72	70	71	72
Sound pressure level	Cooling	Nom.		dBA	49	53	54	55	53	54	55
	Heating	Nom.		dBA	51	57	58	59	57	58	59
Operation range	Cooling		Min.~Max.	°CDB				-5~46			
	Heating		Min.~Max	°CWB				-15~15,5			
Refrigerant	Туре							R-32			
	Charge			kg	2,45	2,6	2,6	2,9	2,6	2,6	2,9
				TCO₂eq	1,65	1,76	1,76	1,96	1,76	1,76	1,96
	GWP							675			
Piping connections P	Piping length	OU - IU	Max.	m				30			
Piping connections	System Chargeless m			m 30 /V 1 ₂₆ /50/220-240 3N ₂₆ /50 / 380-415							
Piping connections		System	Chargeless	m				30			

^{*}Note: blue cells contain preliminary data

⁽¹⁾ EER/COP according to Eurovent 2012, for use outside EU only

⁽²⁾ MFA is used to select the circuit breaker and the ground fault circuit interrupter (earth leakage circuit breaker). For more detailed information on each combination, please refer to the electrical data drawing.

BLUEVOLUTION

Concealed ceiling unit with medium ESP

Slimmest yet most powerful medium static pressure unit on the market

Combination with Split outdoor units is ideal for small retail, offices or residential applications



Efficiency data			F	BA + RXM	35A + 35M9	50A + 50M9	60A + 60M9		
Cooling capacity	Nom.			kW	3.40	5.00	5.70		
Heating capacity	Nom.			kW	4.00	5.50	7.00		
Power input	Cooling	Nom.		kW	-	-	-		
·	Heating	Nom.		kW	-	-	-		
Seasonal efficiency	Cooling	Energy effi	ciency class		A++	A++	A+		
(according to	J	Pdesign	, , , , , , , , , , , , , , , , , , , ,	kW	3.40	5.00	5.70		
EN14825)		SEER			6.23	6.27	5.91		
		Annual energy	consumption	kWh	-	-	-		
•	Heating (Average		ciency class		A+	A+	A+		
	climate)	Pdesign	cicitey class	kW	2.90	4.40	4.60		
		SCOP/A		KVV	4.07	4.06	4.01		
		Annual energy	concumption	kWh	-	-	-		
M	FFD	Annual energy	consumption	KVVII					
Nominal efficiency	EER				4.02	3.55	3.48		
	COP			1140	4.02	3.83	3.71		
	Annual energy con			kWh	<u>-</u>	-	-		
	Energy labeling Directive	Cooling/He	eating		=	-	-		
Indoor unit				FBA	35A	50A	60A		
Dimensions	Unit	HeightxWi	dthyDenth	mm		.700x800	245x1,000x800		
Weight	Unit	rieigiitxvvi	шихоерии	kg	2-13/	28	35		
Air filter	Туре			Ng		33			
Fan - Air flow rate		11:		m³/min	1.5	10/12.5			
ran - Air flow rate	Cooling	High/Low			15	18/12.5			
	Heating	High/Low		m³/min	IS	5/10.5	18/12.5		
Fan - External static pressure	High/Nom./Maxim	um available	e/High	Pa		150/30/-			
Sound power level	Cooling	dBA			60	56			
Sound pressure level		High/Low		dBA		5/29	30/25		
	Heating	High/Low		dBA	3	37/29	31/25		
Refrigerant	Туре					R-32 / R-410A			
Control systems	Infrared remote co	ntrol				BRC4C65			
	Wired remote cont	rol				BRC1E53A/BRC1E53B/BRC1E53C/BRC	1D528		
Power supply	Phase / Frequency	/Voltage		Hz/V	1~/50/220-240				
Outdoor unit				RXM	35M9	50M9	60M9		
Dimensions	Unit	HeightxWi	dthxDepth	mm	550x765x285		,		
Weight	Unit			kg	32		44		
Sound power level	Cooling			dBA	61		63		
	Heating			dBA	61	62	63		
Sound pressure level		High/Low		dBA	49/-	02	48/44		
	Heating	High/Low		dBA	49/-		49/45		
Operation range	Cooling	Ambient	Min.~Max.	°CDB	72/	-10~46	13/13		
operation runge	Heating	Ambient	Min.~Max.	°CWB		-15~18			
Refrigerant	Type		maxi			R-32			
gerane	Charge			kg	0.76	1.4	1.45		
	charge			TCO₂eq	0.76	0.9	1.45		
	GWP			100204	0.5	675	1.0		
Piping connections	Liquid	OD		mm		6.35			
.pig confections	Gas	OD		mm	9.5	0.33			
	Piping length	OU - IU	Max.	m	9.5	30			
	i ipilig letigui								
	System Chargeless			m ka/m		10	2)		
	Additional f.:	Additional refrigerant charge kg/m			111 3 3 3 1				
2	Level difference	IU - OU	Max.	m		20			
Power supply Current - 50Hz		IU - OU / Voltage	Max.		10	20 1~/50/220-240	15		

^{*}Note: blue cells contain preliminary data

⁽¹⁾ EER/COP according to Eurovent 2012, for use outside EU only

⁽²⁾ MFA is used to select the circuit breaker and the ground fault circuit interrupter (earth leakage circuit breaker). For more detailed information on each combination, please refer to the electrical data drawing.





Concealed ceiling unit with high ESP

ESP up to 200, ideal for large sized spaces

- > Unified range for R-32 and R-410A simplifying stock
- High external static pressure up to 200Pa facilitates extensive duct and grille network
- Possibility to change ESP via wired remote control allows optimisation of the supply air volume
- Discretely concealed in the ceiling: only the suction and discharge grilles are visible
- Reduced energy consumption thanks to specially developed DC fan motor
- > No optional adapter needed for DIII-connection, link your unit into the wider building management system.
- Flexible installation, as the air suction direction can be altered from rear to bottom suction
- > Standard built-in drain pump with 625mm lift increases flexibility and installation speed



				Sky Air Al	pha-series	Sky Air Adv	ance-series
Efficiency data		FDA + RZAG	G/RZASG	125A + 125MV1	125A + 125MY1	125A + 125MV1	125A + 125MY1
Cooling capacity	Nom.		kW	12.1	12.1	12.1	12.1
Heating capacity	Nom.		kW	13.5	13.5	13.5	13.5
Power input	Cooling	Nom.	kW	-	-	-	-
	Heating	Nom.	kW	-	-	-	-
Seasonal efficiency (according to	Cooling	Energy efficiency class		=	-	-	-
		Pdesign	kW	=	-	-	-
EN14825)		SEER		-	-	-	-
		Annual energy consumption	kWh	-	-	-	-
	Heating (Average	Energy efficiency class		-	-	-	-
	climate)	Pdesign	kW	-	-	-	-
		SCOP/A		-	-	-	-
		Annual energy consumption	kWh	-	-	-	-
Nominal efficiency	EER			3.83	3.83	3.21	3.21
	COP			3.91	3.91	3.52	3.52
	Annual energy con	sumption	kWh	-	-	-	-
	Energy Jaheling Directive	Cooling/Heating		_	_	_	_

Indoor unit			FDA	125A		
Dimensions	Unit	HeightxWidthxDepth	mm	300x1,400x700		
Required ceiling void	>		mm	350		
Weight	Unit		kg	45		
Decoration panel	Model			BYBS125DJW1		
	Colour			White (10Y9/0.5)		
	Dimensions	HeightxWidthxDepth	mm	55x1,500x500		
	Weight		kg	6.5		
Air filter	Type			Resin net with mold resistance		
Fan - Air flow rate	Cooling	High/Low	m³/min	39/28		
	Heating	High/Low	m³/min	39/28		
Fan - External static pressure	High/Nom./Max	ximum available/High	Pa	200/50/-		
Sound power level	Cooling		dBA	66		
Sound pressure level	Cooling	High/Low	dBA	40/33		
	Heating	High/Low	dBA	40/33		
Refrigerant	Туре			R-32 / R-410A		
Control systems	s Infrared remote control			BRC4C65		
	Wired remote c	ontrol		BRC1D52 / BRC1E53A / BRC1E53B / BRC1E53C		
Power supply	Phase / Frequer	ncy / Voltage	Hz/V	1~/50/60/220-240/220		

Outdoor unit			RZA	G/RZASG	125MV1	125MY1	125MV1	125MY1
Dimensions	Unit	HeightxWi	dthxDepth	mm	1,430x940x320	1,430x940x320	990x940x320	990x940x320
Weight	Unit			kg	93	93	74	74
Sound power level	Cooling			dBA	69	69	71	71
Sound pressure level	Cooling	Nom.		dBA	50	50	54	54
	Heating	Nom.		dBA	52	52	58	58
	Cooling	Ambient	Min.~Max.	°CDB	-20~52		-15~46	
	Heating	Ambient	Min.~Max.	°CWB	-20~18		-15~	15,5
Refrigerant	Type				R-32			
	Charge			kg	3,:	75	2	,6
				TCO₂eq	2,:	53	1,	76
	GWP					6	75	
	Piping length	OU - IU	Max.	m	8	5	5	0
		System	Chargeless	m	4	0	3	0
Power supply	Phase / Frequency	/ Voltage		Hz/V	1~/50/220-240	3N~/50 / 380-415	1~/50/220-240	3N~/50 / 380-415

*Note: blue cells contain preliminary data



Wall mounted unit

For rooms with no false ceilings nor free floor space

Combination with Sky Air Alpha-series ensures best in class quality, highest efficiency and performance

- > Unified range for R-32 and R-410A simplifying stock
- > Flat, stylish front panel blends easily within any interior décor and is easier to clean
- > Can easily be installed in both new and refurbishment projects
- > Reduced energy consumption thanks to specially developed DC fan motor
- > The air is comfortably spread up- and downwards thanks to 5 different discharge angles that can be programmed via the remote control
- > Maintenance operations can be performed easily from the front of the unit

- Flexible to install as the largest casing only weighs 17kg and piping connection can be done at the bottom, left or right of the unit
- > Optimum comfort guaranteed with automatic air-flow volume control as this minimises the difference between room and required temperature. No action required from occupants to meet the desired temperature.
- > No optional adapter needed for DIII-connection, link your unit into the wider building management system.

Efficiency data		FAA -	+ RZAG	71A + 71MV1	100A + 100MV1	71A + 71MY1	100A + 100MY1
Cooling capacity	Nom.		kW	6.80	9.50	6.80	9.50
Heating capacity	Nom.		kW	7.5	10.8	7.5	10.8
Power input	Cooling	Nom.	kW	-	-	-	-
	Heating	Nom.	kW	=	-	-	-
Seasonal efficiency Cooling (according to	Energy efficiency class		A++	A++	A++	A++	
		Pdesign	kW	-	-	-	-
EN14825)		SEER		7.03	6.42	7.03	6.42
•		Annual energy consumption	kWh	-	-	-	-
·	Heating (Average climate)	Energy efficiency class		A+	A+	A+	A+
•		Pdesign	kW	-		-	
		SCOP/A		4.02	4.01	4.02	4.01
		Annual energy consumption	kWh	=	-	-	-
Nominal efficiency	EER			3.45	3.77	3.45	3.77
	COP			3.89	3.61	3.89	3.61
	Annual energy con	sumption	kWh	=	-	-	-
	Energy labeling Directive	Cooling/Heating		-	-	-	-
Indoor unit			FAA	71A	100A	71A	100A
Dimensions	Unit	HeightxWidthxDepth	mm	290x1,050x238	340x1,200x240	290x1,050x238	340x1,200x240
Weight	Unit		kg	13	17	13	17

Indoor unit			FAA	71A	100A	71A	100A		
Dimensions	Unit	HeightxWidthxDepth	mm	290x1,050x238	340x1,200x240	290x1,050x238	340x1,200x240		
Weight	Unit		kg	13	17	13	17		
Fan - Air flow rate	Cooling	High/Low	m³/min	18/14	26/19	18/14	26/19		
	Heating	High/Low	m³/min	18/14	26/19	18/14	26/19		
Sound power level	Cooling		dBA	61	65	61	65		
	Heating		dBA	61	65	61	65		
Sound pressure level	Cooling	High/Low	dBA	45/40	49/41	45/40	49/41		
	Heating	High/Low	dBA	45/40	49/41	45/40	49/41		
Refrigerant	Туре		ĺ		R-32 / I	R-410A			
Control system	Infrared remo	ite control		BRC7EB518					
·	Wired remote	control		BRC1E53A / BRC1E53B /BRC1E53C / BRC1D52					
Power supply	Phase / Frequ	ency / Voltage	Hz/V		1~/50/	220-240			
Outdoor unit			RZAG	71MV1	100MV1	71MY1	100MY1		

	Will Carlettiote cor				BRCTESSKY BRCTESSEY BRCTESSE						
Power supply	Phase / Frequenc	y / Voltage		Hz/V		1~/50/	220-240				
Outdoor unit				RZAG	71MV1	100MV1	71MY1	100MY1			
Dimensions	Unit	HeightxW	idthxDepth	mm	990x940x320	1,430x940x320	990x940x320	1,430x940x320			
Weight	Unit			kg	71	93	72	93			
Sound power level	Cooling			dBA	64	66	65	66			
Sound pressure level	Cooling	Nom.		dBA	46	47	46	47			
	Heating	Nom.		dBA	49	51	49	51			
	Cooling		Min.~Max.	°CDB		-20 _°	~52				
	Heating		Min.~Max.	°CWB	-20~18						
Refrigerant	Type					R-	32				
	Charge			kg	2,95	3,75	2,95	3,75			
				TCO₂eq	1,99	2,53	1,99	2,53			
	GWP				675						
Piping connections	Piping length	OU - IU	Max.	m	55	85	55	85			
. 3		System	Chargeless	m	40						
Power supply	Phase / Frequency / Voltage Hz / V			Hz/V	1~/50/220-240 3N~/50 / 380-415						

^{*}Note: blue cells contain preliminary data

⁽¹⁾ EER/COP according to Eurovent 2012, for use outside EU only

⁽²⁾ MFA is used to select the circuit breaker and the ground fault circuit interrupter (earth leakage circuit breaker). For more detailed information on each combination, please refer to the electrical data drawing.



Wall mounted unit

For rooms with no false ceilings nor free floor space



Efficiency data		FA	A + RZASG	71A + 71MV1	100A + 100MV1	100A + 100MY1	
Cooling capacity	Nom.		kW	6.80	9.	50	
Heating capacity	Nom.		kW	7.50	11	0.8	
Power input	Cooling	Nom.	kW	-		-	
	Heating	Nom.	kW	-		-	
Seasonal efficiency	Cooling	Energy efficiency class		A++	A+		
(according to	•	Pdesign	kW	-		-	
EN14825)		SEER		6.41	5.83		
•		Annual energy consumption	kWh	-		=	
·	Heating (Average	Energy efficiency class		Α	,	ı+	
•	climate)	Pdesign	kW	-		=	
		SCOP/A		3.90	4.	01	
		Annual energy consumption	kWh	-		-	
Nominal efficiency	EER	-, ,		3.21	3.	11	
,	COP			3.67		42	
	Annual energy con	sumption	kWh	-		-	
	Energy labeling Directive	Cooling/Heating		-		-	
	<i>J, J</i>						
Indoor unit			FAA	71A	10	0A	
Dimensions	Unit	HeightxWidthxDepth	mm	290x1,050x238	340x1,200x240		
Weight	Unit kg			13	17		
Fan - Air flow rate	Cooling	High/Low	m³/min	18/14	26	/19	
	Heating	High/Low	m³/min	18/14		/19	
	Cooling	<u> </u>	dBA	61	6	5	
	Heating dBA		61	65			
Sound pressure level		High/Low dBA		45/40	49/41		
	Heating	High/Low	dBA	45/40		/41	
Refrigerant	Type				R-32 / R-410A		
Control systems	Infrared remote co	ntrol		BRC7EB518			
	Wired remote cont			BRC1E53A / BRC1E53B /BRC1E53C / BRC1D52			
Power supply	Phase / Frequency		Hz/V		1~/50/220-240		
Outdoor unit Dimensions	Unit	HeightxWidthxDepth	RZASG mm	71MV1	100MV1	100MY1	
Weight	Unit	пеідпіхміцпхрерш	kg	770x900x320 67	73	40x320 74	
Sound power level	Cooling		dBA	65		9	
Sound pressure level		Nom.	dBA	49		3	
	Heating	Nom.	dBA	51		7	
Operation range	Cooling	Min.~Max.	°CDB		-15~46		
	Heating	Min.~Max.	°CWB		-15~15,5		
Refrigerant	Туре				R-32		
	Charge		kg	2,45	2,6		
			TCO₂eq	1,65 1,76			
	GWP				675		
Piping connections	Piping length	OU - IU Max.	m		50		
		System Chargeless	m		30		
Power supply	Phase / Frequency / Voltage Hz / V			1~/50/	220-240	3N~/50 / 380-415	

^{*}Note: blue cells contain preliminary data

⁽¹⁾ EER/COP according to Eurovent 2012, for use outside EU only

⁽²⁾ MFA is used to select the circuit breaker and the ground fault circuit interrupter (earth leakage circuit breaker). For more detailed information on each combination, please refer to the electrical data drawing.



Wall mounted unit

For rooms with no false ceilings nor free floor space



Efficiency data		ı	AA + AZAS	71A + 71MV1	100A + 100MV1	100A + 100MY1			
Cooling capacity	Nom.		kW	6.80	9.5	0			
Heating capacity	Nom.		kW	7.50	10.	8			
Power input	Cooling	Nom.	kW	-	-				
	Heating	Nom.	kW	-	-				
Seasonal efficiency	Cooling	Energy efficiency class		A+	A				
(according to	•	Pdesign	kW	-	-				
EN14825)		SEER		5.77	5.25				
		Annual energy consumption	kWh	-	-				
	Heating (Average	Energy efficiency class		Α	A				
•	climate)	Pdesign	kW	-					
		SCOP/A		3.81	3.8	1			
		Annual energy consumption	kWh	-	-				
Nominal efficiency	EER	3,		2.89	2.8	0			
ŕ	COP			3.30	3.0	8			
	Annual energy con	nsumption	kWh	-	-				
	Energy labeling Directive	Cooling/Heating		_	_				
	Energy labeling Directive	cooming/ricating			I.				
Indoor unit			FAA	71A	100	A			
Dimensions	Unit	HeightxWidthxDepth	mm	290x1,050x238	340x1,200x240				
Weight	Unit	kg		13	17				
Fan - Air flow rate	Cooling	High/Low	m³/min	18/14	26/1				
			m³/min	18/14	26/1				
Sound power level			dBA	61	65				
Sound porter level			dBA	61	65				
Sound pressure level	Cooling	High/Low	dBA	45/40	49/41				
Souria pressure iever	Heating	High/Low	dBA	45/40	49/4				
Refrigerant	Type				R-32 / R-410A				
Control systems	Infrared remote co	ntrol			BRC7EB518				
	Wired remote cont			BR	C1E53A / BRC1E53B /BRC1E53C / BRC1D5	52			
Power supply	Phase / Frequency		Hz/V		1~/50/220-240				
		· · · · J ·		74 881/4		4.005474			
Outdoor unit Dimensions	Unit	HeightxWidthxDepth	AZAS mm	71MV1 770x900x320	100MV1 990x940	100MY1			
Weight	Unit	Heightxwidthxbepth	kg	770x900x320 67	73	74			
Sound power level	Cooling		dBA	65	73				
Sound pressure level	Cooling	Nom.	dBA	49	53				
	Heating	Nom.	dBA	51	57				
Operation range	Cooling	Min.~Max.	°CDB		-5~46				
	Heating	Min.~Max.	. °CWB		-15~15,5				
Refrigerant	Туре				R-32				
	Charge		kg	2,45	2,6				
			TCO₂eq	1,65	1,7	5			
	GWP				675				
Piping connections	Piping length	OU - IU Max.	m		30				
	System Chargeless m								
Power supply	pply Phase / Frequency / Voltage Hz / Y								



⁽¹⁾ EER/COP according to Eurovent 2012, for use outside EU only (2) MFA is used to select the circuit breaker and the ground fault circuit interrupter (earth leakage circuit breaker). For more detailed information on each combination, please refer to the electrical data drawing.





Ceiling suspended unit

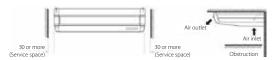
For wide rooms with no false ceilings nor free floor space

Combination with Sky Air Alpha-series ensures best in class quality, highest efficiency and performance

- > Unified range for R-32 and R-410A simplifying stock
- > Ideal for comfortable air flow in wide rooms thanks to Coanda effect: up to 100° discharge angle



- > Even rooms with ceilings up to 3.8m can be heated up or cooled down very easily without capacity loss
- Can easily be mounted in corners and narrow spaces, as it only needs 30mm lateral service space



- Reduced energy consumption thanks to specially developed DC fan motor and drain pump
- > Stylish unit blends easily with any interior. The flaps close entirely when the unit is not operating and there are no air intake grilles visible
- > No optional adapter needed for DIII-connection, link your unit into the wider building management system.
- > Drain pump kit available as accessory
- > Fresh air intake integrated in the same system thus reducing installation cost as no additional ventilation device is required

Efficiency data		FH	A + RZAG	71A + 71MV1	100A + 100MV1	125A + 125MV1	140A + 140MV1	71A + 71MY1	100A + 100MY1	125A + 125MY1	140A + 140MY1
Cooling capacity	Nom.		kW	6.80	9.5	12.1	13.4	6.80	9.5	12.1	13.4
Heating capacity	Nom.		kW	7.50	10.8	13.5	15.5	7.50	10.8	13.5	15.5
Power input	Cooling	Nom.	kW	-	-	-	-	-	-	-	-
	Heating	Nom.	kW	-	-	-	-	-	-	-	-
Seasonal efficiency Cooling		Energy efficiency class		A++	A++	-	-	A++	A++	-	-
(according to EN14825)		Pdesign	kW	-	-	-	-	-	-	-	-
		SEER		7.51	6.42	-	-	7.51	6.42	-	-
		Annual energy consumption	kWh	-	-	-	-	-	-	-	-
	Heating (Average climate)	Energy efficiency class		A+	A++	-	-	A+	A++	-	-
•		Pdesign	kW	-	-	-	-	-	-	-	-
		SCOP/A		4.32	4.61	-	-	4.32	4.61	-	-
		Annual energy consumption	kWh	-	-	-	-	-	-	-	-
Nominal efficiency	EER			3.96	4.31	3.59	3.48	3.96	4.31	3.59	3.48
	COP			4.34	4.42	3.90	3.63	4.34	4.42	3.90	3.63
	Annual energy con	sumption	kWh	-	-	-	-	-	-	-	-
	Energy labeling Directive	Cooling/Heating		-	-	-	-	-	-	-	-
Indoor unit			FHA	71A	100A	125A	140A	71A	100A	125A	140A
Dimensions	Unit	HeightxWidthxDepth	mm	235x1,270x690		235x1,590x690)	235x1,270x690		235x1,590x690)
Weight	Unit ko			32		38		32		38	

Indoor unit						100A	125A	140A	71A	100A	125A	140A	
Dimensions	Unit	HeightxW	idthxDepth	mm	235x1,270x690		235x1,590x690)	235x1,270x690	235x1,590x690			
Weight	Unit			kg	32		38		32	38			
Air filter	Туре					Resin net with mold resistance							
Fan - Air flow rate	Cooling	High/Low		m³/min	20.5/14	28/20	31/23	34/24	20.5/14	28/20	31/23	34/24	
	Heating	High/Low		m³/min	20.5/14	28/20	31/23	34/24	20.5/14	28/20	31/23	34/24	
Sound power level	Coolingw			dBA	55	60	62	64	55	60	62	64	
	Heating			dBA	55	60	62	64	55	60	62	64	
Sound pressure level	Cooling	High/Low		dBA	38/34	42/34	44/37	46/38	38/34	42/34	44/37	46/38	
	Heating	High/Low		dBA	38/34	42/34	44/37	46/38	38/34	42/34	44/37	46/38	
Refrigerant	Туре							R-32 /	R-410A				
Control systems	Infrared remote co	ntrol			BRC7G53								
	Wired remote cont	trol					BRC1D5	52 / BRC1E53A /	BRC1E53B / BR	RC1E53C			
Power supply	Phase / Frequency	/ Voltage		Hz/V				1~/50/	220-240				
Outdoor unit				RZAG	71MV1	100MV1	125MV1	140MV1	71MY1	100MY1	125MY1	140MY1	
Dimensions	Unit	HeightxW	idthxDepth	mm	990x940x320	1,430x940x320	1,430x940x320	1,430x940x320	990x940x320	1,430x940x320	1,430x940x320	1,430x940x320	
Weight	Unit			kg	71	93	93	93	72	93	93	93	
Sound power level	Cooling			dBA	64	66	69	70	65	66	69	70	
Sound pressure level	Cooling	Nom.		dBA	46	47	50	51	46	47	50	51	
	Heating	Nom.		dBA	49	51	52	52	49	51	52	52	
Operation range	Cooling		Min.~Max.	°CDB	-20~52								
	Heating		Min.~Max.	°CWB				-20	~18				
Refrigerant	Туре							R-	32				
	Charge			kg	2,95	3,75	3,75	3,75	2,95	3,75	3,75	3,75	
				TCO₂eq	1,99	2,53	2,53	2,53	1,99	2,53	2,53	2,53	
	GWP							67	75				
Piping connections	Piping length	OU - IU	Max.	m	55	85	85	85	55	85	85	85	
Piping connections	Piping length Phase / Frequency	System	Max. Chargeless	m m Hz/V	55	85	85		55 0	85	85	85	

^{*}Note: blue cells contain preliminary data

⁽¹⁾ EER/COP according to Eurovent 2012, for use outside EU only

⁽²⁾ MFA is used to select the circuit breaker and the ground fault circuit interrupter (earth leakage circuit breaker). For more detailed information on each combination, please refer to the electrical data drawing.



Ceiling suspended unit

For wide rooms with no false ceilings nor free floor space



Efficiency data			FHA	+ RZASG	71A + 71MV1	100A + 100MV1	125A + 125MV1	140A + 140MV1	100A + 100MY1	125A + 125MY1	140A + 140MY1	
Cooling capacity	Nom.			kW	6.80	9.50	12.1	13.4	9.50	12.1	13.4	
Heating capacity	Nom.			kW	7.50	10.8	13.5	15.5	10.8	13.5	15.5	
Power input	Cooling	Nom.		kW	-	-	-	-	-	-	-	
	Heating	Nom.		kW	-	-	-	-	-	-	-	
Seasonal efficiency	Cooling	Energy effici	ency class		A+	A+	-	-	A+	-	-	
(according to		Pdesign		kW	-	-	-	-	-	-	-	
EN14825)		SEER			5.95	5.83	-	-	5.83	-	-	
•		Annual energy o	onsumption	kWh	-	-	-	-	-	-	-	
	Heating (Average	Energy effici	ency class		Α	Α	-	-	Α	-	-	
•	climate)	Pdesign		kW	-	-	-	-	-	-	-	
		SCOP/A			3.90	3.91	-	-	3.91	-	-	
		Annual energy o	onsumption	kWh	-	-	-	-	-	-	-	
Nominal efficiency	EER	3,			3.51	3.37	2.95	3.16	3.37	2.95	3.16	
	COP				4.15	3.65	3.83	3.41	3.65	3.83	3.41	
	Annual energy con	sumption		kWh	-	-	-	-	-	-	-	
	Energy labeling Directive	Cooling/Hea	iting		-	-	-	-	-	-	-	
Indoor unit				FHA	71A	100A	125A	140A	100A	125A	140A	
Dimensions	Unit	HeightxWidt	hxDepth	mm	235x1,270x690		'	235x1,	590x690			
Weight	Unit			kg	32			3	38			
Air filter	Type						Resin	net with mold res	sistance			
Fan - Air flow rate	Cooling	High/Low		m³/min	20.5/14	28/20	31/23	34/24	28/20	31/23	34/24	
	Heating	High/Low		m³/min	20.5/14	28/20	31/23	34/24	28/20	31/23	34/24	
Sound power level	Cooling			dBA	55	60	62	64	60	62	64	
•	Heating			dBA	55	60	62	64	60	62	64	
Sound pressure level	Cooling	High/Low		dBA	38/34	42/34	44/37	46/38	42/34	44/37	46/38	
	Heating	High/Low		dBA	38/34	42/34	44/37	46/38	42/34	44/37	46/38	
Refrigerant	Type							R-32 / R-410A				
Control systems	Infrared remote co	ntrol						BRC7G53				
	Wired remote cont				BRC1D52 / BRC1E53A / BRC1E53C							
Power supply	Phase / Frequency			Hz/V		1~/50/220-240						
Outdoor unit				RZASG	71MV1	100MV1	125MV1	140MV1	100MY1	125MY1	140MY1	
Dimensions	Unit	HeightxWidt	hxDepth	mm	770x900x320	990x940x320	990x940x320	990x940x320	990x940x320	990x940x320	990x940x32	
Weight	Unit			kg	67	73	74	81	74	74	81	
Sound power level	Cooling			dBA	65	69	71	72	69	71	72	
Sound pressure level	Cooling	Nom.		dBA	49	53	54	55	53	54	55	
	Heating	Nom.		dBA	51	57	58	59	57	58	59	
Operation range	Cooling		Min.~Max.	°CDB				-15~46				
Dofrigorant	Heating		Min.~Max.	°CWB				-15~15,5				
Refrigerant	Type Charge			kg	2.45	2.0	2.0	R-32	2.5	2.0	20	
	Charge			TCO ₂ eq	2,45 1.65	2,6 1,76	2,6 1.76	2,9 1,96	2,6 1,76	2,6 1.76	2,9 1.96	
	GWP			1CO2Eq	1,05	1,70	1,76	675	1,76	1,/0	1,90	
D' - '	Piping length	OU - IU	Max.	m				50				
Piping connections	pg .ciigiii											
Piping connections		System	Chargeless	m				30				

^{*}Note: blue cells contain preliminary data

⁽¹⁾ EER/COP according to Eurovent 2012, for use outside EU only

⁽²⁾ MFA is used to select the circuit breaker and the ground fault circuit interrupter (earth leakage circuit breaker). For more detailed information on each combination, please refer to the electrical data drawing.

Ceiling suspended unit

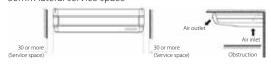
For wide rooms with no false ceilings nor free floor space

Combination with split outdoor units is ideal for small retail, offices or residential applications



> Unified range for R-32 and R-410A simplifying stock

- > Ideal for comfortable air flow in wide rooms thanks to Coanda effect: up to 100° discharge angle
- Even rooms with ceilings up to 3.8m can be heated up or cooled down very easily without capacity loss
- Can easily be mounted in corners and narrow spaces, as it only needs
 30mm lateral service space



- > Reduced energy consumption thanks to specially developed DC fan motor and drain pump
- > Stylish unit blends easily with any interior. The flaps close entirely when the unit is not operating and there are no air intake grilles visible




- > No optional adapter needed for DIII-connection, link your unit into the wider building management system.
- > Drain pump kit available as accessory
- > Fresh air intake integrated in the same system thus reducing installation cost as no additional ventilation device is required

Efficiency data			FH	IA + RXM	35A + 35M9	50A + 50M9	60A + 60M9			
Cooling capacity	Nom.			kW	3.4	5.0	5.7			
Heating capacity	Nom.			kW	4.0	6.0	7.2			
Power input	Cooling	Nom.		kW	-	-	-			
	Heating	Nom.		kW	-	-	-			
Seasonal efficiency	Cooling	Energy effic	ciency class		A++		A+			
(according to		Pdesign		kW	-	-	-			
EN14825)		SEER			6.24	5.92	6.08			
		Annual energy	consumption	kWh	-	-	-			
·	Heating (Average	Energy effic	ciency class		A+	Α	A+			
•	climate)	Pdesign		kW	-	-	-			
		SCOP/A			4.43	3.86	3.87			
		Annual energy	consumption	kWh	-	-	-			
Nominal efficiency	EER				3.73	3.21	3.29			
	COP				4.08	3.35	3.32			
	Annual energy con	sumption		kWh	-	-	_			
	Energy labeling Directive	Cooling/He	ating		-	-	-			
la de en contr			-	FILE	354	F0.5	C0.8			
Indoor unit Dimensions	Unit	Hoight AM	lthyDonth	FHA mm	35A	50A	60A			
	Unit	HeightxWid	инхрерт			960x690	235x1,270x690			
Weight				kg	24	25	31			
Air filter Fan - Air flow rate	Type	Lliab /I a···		m³/min	14/10	Resin net with mold resistance	10.5/11.5			
ran - Air flow rate	Cooling	High/Low			14/10	15/10	19.5/11.5			
	Heating	High/Low		m³/min	14/10	15/10	19.5/11.5			
Sound power level	Cooling			dBA	53		54			
	Heating			dBA	53		54			
Sound pressure level	Cooling	High/Low		dBA	36/31	37/32	37/33			
	Heating	High/Low		dBA	36/31	37/32	37/33			
Refrigerant	Туре					R-32 / R-410A				
Control systems	Infrared remote co					BRC7G53				
	Wired remote cont				BF	RC1D52 / BRC1E53A / BRC1E53B / BRC1E	53C			
Power supply	Phase / Frequency	/ Voltage		Hz/V		1~/50/220-240				
Outdoor unit				RXM	35M9	50M9	60M9			
Dimensions	Unit	HeightxWid	dthxDepth	mm	550x765x285					
Weight	Unit	-	-	kg	32		44			
Sound power level	Cooling			dBA	61		63			
•	Heating			dBA	61	62	63			
Sound pressure level	Cooling	High/Low		dBA	49/-		B/44			
	Heating	High/Low		dBA	49/-		9/45			
Operation range	Cooling	Ambient	Min.~Max.	°CDB	.21	-10~46	· · · ·			
, 5.	Heating	Ambient	Min.~Max.	°CWB		-15~18				
Refrigerant	Type			25		R-32				
	Charge			kg	0.76	1.4	1.45			
				TCO₂eq	0.5	0.9	1.0			
	GWP			. cozeq	0.3	675	1.0			
Piping connections	Liquid	OD		mm		6.35				
pg connections	Gas	OD		mm	9.5	0.55				
	Piping length	OU - IU	Max.	m	9.5	30				
	i ipilig letigui	System	Chargeless	m						
	Additional refrieer		Chargeless		10					
	Additional refriger	IU - OU	May	kg/m	0.02 (for piping length exceeding 10m)					
Dower cumply			Max.	m Hz/V		20				
Power supply	Phase / Frequency			HZ / V		1~/50/220-240				
Current - 50Hz	Maximum fuse am				10		15			

^{*}Note: blue cells contain preliminary data

⁽¹⁾ EER/COP according to Eurovent 2012, for use outside EU only

⁽²⁾ MFA is used to select the circuit breaker and the ground fault circuit interrupter (earth leakage circuit breaker). For more detailed information on each combination, please refer to the electrical data drawing.





4-way blow ceiling suspended unit

Unique Daikin unit for high rooms with no false ceilings nor free floor space

Combination with Sky Air Alpha-series ensures best in class quality, highest efficiency and performance

- > Unified range for R-32 and R-410A simplifying stock
- > Even rooms with ceilings up to 3.5m can be heated up or cooled down very easily without capacity loss
- > Individual flap control: flexibility to suit every room layout without changing the location of the unit!
- 5 different discharge angles between 0 and 60°can be programmed via the remote control

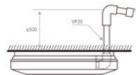


> Stylish unit blends easily with any interior. The flaps close entirely when the unit is not operating and there are no air intake grilles visible



UNIQUE

- Optimum comfort guaranteed with automatic air flow adjustment to the required load
- Standard drain pump with 500mm lift increases flexibility and installation speed



> No optional adapter needed for DIII-connection, link your unit into the wider building management system.

Efficiency data			UA + RZAG	71A + 71MV1	100A + 100MV1	125A + 125MV1	71A + 71MY1	100A + 100MY1	125A + 125MY
Cooling capacity	Nom.		kW	6.80	9.50	12.1	6.80	9.50	12.1
Heating capacity	Nom.		kW	7.50	10.8	13.5	7.50	10.8	13.5
Power input	Cooling	Nom.	kW	-	-	-	-	-	-
	Heating	Nom.	kW	-	-	-	-	-	-
Seasonal efficiency	Cooling	Energy efficiency class		A++	A++	-	A++	A++	-
(according to		Pdesign	kW	-	-	-	-	-	-
EN14825)		SEER		7.02	6.42	-	7.02	6.42	-
		Annual energy consumption	kWh	-	-	-	-	-	-
•	Heating (Average	Energy efficiency class		A+	A+	-	A+	A+	-
•	climate)	Pdesign	kW	-	-	-	-	-	-
		SCOP/A		4.20	4.50	-	4.20	4.50	-
		Annual energy consumption	kWh	-	-	-	-	-	-
Nominal efficiency	EER	3/		4.14	4.22	3.47	4.14	4.22	3.47
,	COP			4.47	4.08	4.08	4.47	4.08	4.08
	Annual energy cor	nsumption	kWh	-	-	-	-	-	=
	Energy labeling Directive	Cooling/Heating		-	-	-	-	-	-
I I	3,		FILE	74.4	1000	4054	74.4	1001	4054
Indoor unit			FUA	71A	100A	125A	71A	100A	125A
Dimensions	Unit	HeightxWidthxDepth	mm		1	198x95		1	
Weight	Unit		kg	25		26	25	2	6
Air filter	Type		2			Resin net with r			
Fan - Air flow rate	Cooling	High/Low	m³/min	23/16	31/20	32.5/20.5	23/16	31/20	32.5/20.5
	Heating	High/Low	m³/min	23/16	31/20	32.5/20.5	23/16	31/20	32.5/20.5
Sound power level	Cooling		dBA	59	64	65	59	64	65
	Heating		dBA	59	64	65	59	64	65
Sound pressure level		High/Low	dBA	41/35	46/39	47/40	41/35	46/39	47/40
	Heating	High/Low	dBA	41/35	46/39	47/40	41/35	46/39	47/40
Refrigerant	Туре					R-32 / I			
Control systems	Infrared remote co					BRC			
	Wired remote cont	trol			BR	C1D52 / BRC1E53A /	BRC1E53B /BRC1E5	3AC	
Power supply	Phase / Frequency	/ Voltage	Hz/V			1~ / 50/60 / :	220-240/220		
Outdoor unit			RZAG	71MV1	100MV1	125MV1	71MY1	100MY1	125MY1
Dimensions	Unit	HeightxWidthxDepth	mm	990x940x320	1,430x940x320	1,430x940x320	990x940x320	1,430x940x320	1,430x940x320
Weight	Unit		kg	71	93	93	72	93	93
Sound power level	Cooling		dBA	64	66	69	65	66	69
Sound pressure level	Cooling	Nom.	dBA	46	47	50	46	47	50
	Heating	Nom.	dBA	49	51	52	49	51	52
Operation range	Cooling	Min.~Max				-20-	-52		
	Heating	Min.~Max	°CWB				~18		
Refrigerant	Туре					R-			
	Charge		kg	2,95	3,75	3,75	2,95	3,75	3,75
	CIAID		TCO₂eq	1,99	2,53	2,53	1,99	2,53	2,53
D' . '	GWP	OH III M				67			
Piping connections	Piping length	OU - IU Max.	m	55	85	85	55	85	85
D	Dhasa / Fasani	System Chargeless				4	U		
Power supply	Phase / Frequency	/ voitage	Hz/V		1~/50/220-240			3N~/50 / 380-415	



⁽¹⁾ EER/COP according to Eurovent 2012, for use outside EU only

⁽²⁾ MFA is used to select the circuit breaker and the ground fault circuit interrupter (earth leakage circuit breaker). For more detailed information on each combination, please refer to the electrical data drawing.



4-way blow ceiling suspended unit

Unique Daikin unit for high rooms with no false ceilings nor free floor space



Efficiency data		FUA	+ RZASG	71A + 71MV1	100A + 100MV1	125A + 125MV1	100A + 100MY1	125A + 125M		
Cooling capacity	Nom.		kW	6.80	9.50	12.1	9.50	12.1		
Heating capacity	Nom.		kW	7.50	10.8	13.5	10.8	13.5		
Power input	Cooling	Nom.	kW	-	-	-	-	-		
	Heating	Nom.	kW	-	-	-	-	-		
Seasonal efficiency	Cooling	Energy efficiency class		A++	A+	-	A+	-		
according to	-	Pdesign	kW	-	-	-	-	-		
EN14825)		SEER		6.16	5.83	-	5.83	-		
		Annual energy consumption	kWh	-	-	-	-	-		
≪	Heating (Average	Energy efficiency class		A+	A+	-	A+	-		
•	climate)	Pdesign	kW	-	-	-	-	-		
		SCOP/A		3.90	4.01	_	4.01	_		
		Annual energy consumption	kWh	-	-	_	-	_		
Nominal efficiency	EER	Annual energy consumption	KVVII	3.37	3.37	2.70	3.37	2.70		
Norminaremetericy	COP			3.79	3.65	3.48	3.65	3.48		
	Annual energy con	sumption	kWh	5./9	3.03	- -	3.03	3.40		
	Energy labeling Directive	Cooling/Heating	KVVII	<u> </u>	- -	-	-	-		
	Lifergy labeling Directive	Cooling/neating			_	-	_	-		
Indoor unit			FUA	71A	100A	125A	100A	125A		
Dimensions	Unit	HeightxWidthxDepth	mm	717	1007	198x950x950	100/1	IZSK		
Weight	Unit		kg	25			!6			
Air filter	Туре		9		Re	sin net with mold resista				
Fan - Air flow rate	Cooling	High/Low	m³/min	23/16	31/20	32.5/20.5	31/20	32.5/20.5		
run /iii now rute	Heating	High/Low	m³/min	23/16	31/20	32.5/20.5	31/20	32.5/20.5		
Sound power level	Cooling	Tilgii/Low	dBA	59	64	65	64	65		
Journa power level	Heating		dBA	59	64	65	64	65		
Sound pressure level	Cooling	High/Low	dBA	41/35	46/39	47/40	46/39	47/40		
souriu pressure ievei		<u> </u>	dBA	41/35	46/39	47/40	46/39	47/40		
D. (Heating	High/Low	GBA	41/35	40/39		40/39	47/40		
Refrigerant	Type					R-32 / R-410A				
Control systems	Infrared remote co					BRC7C58				
	Wired remote cont			BRC1D52 / BRC1E53A / BRC1E53B / BRC1E53C						
Power supply	Phase / Frequency	/ Voltage	Hz/V			1~ / 50/60 / 220-240/220	0			
Outdoor unit			RZASG	71MV1	100MV1	125MV1	100MY1	125MY1		
Dimensions	Unit	HeightxWidthxDepth	mm	770x900x320	990x940x320	990x940x320	990x940x320	990x940x320		
Weight	Unit		kg	67	73	74	74	74		
Sound power level	Cooling		dBA	65	69	71	69	71		
Sound pressure level	Cooling	Nom.	dBA	49	53	54	53	54		
	Heating	Nom.	dBA	51	57	58	57	58		
Operation range	Cooling	Min.~Max.	°CDB			-15~46				
D-f-:	Heating	Min.~Max.	°CWB			-15~15,5				
Refrigerant	Type		les	2.45	26	R-32	2.6	2.6		
	Charge		kg TCO₂eq	2,45	2,6	2,6	2,6	2,6		
	GWP		rco₂eq	1,65	1,76	1,76 675	1,76	1,76		
Piping connections	Piping length	OU - IU Max.	m			50				
iping connections	i ipilig leligili	System Chargeless	m			30				
	Diameter / East	· · · · · · · · · · · · · · · · · · ·			1 /50/220 2:5	30	2N (=2	200 445		
Power supply	Phase / Frequency	/ Voltage	Hz/V		1~/50/220-240		3N~/50 /	380-415		

^{*}Note: blue cells contain preliminary data

⁽¹⁾ EER/COP according to Eurovent 2012, for use outside EU only

⁽²⁾ MFA is used to select the circuit breaker and the ground fault circuit interrupter (earth leakage circuit breaker). For more detailed information on each combination, please refer to the electrical data drawing.

Efficiency data



Floor standing unit

For commercial spaces with high ceilings

Combination with Sky Air Alpha-series ensures best in class quality, highest efficiency and performance

- > Unified range for R-32 and R-410A simplifying stock
- > Ideal solution for commercial and busy environments
- Decrease of temperature variation by automatic fan speed selection or freely selectable 3-step fan speed.
- > Improved comfort as a result of better airflow distribution from the vertical out blow which allows manual adjustment of air outlet blades at the top of the unit.
- > Selectable horizontal out blow to better suit the layout of the room (via wired remote controller BRC1E52)
- > No optional adapter needed for DIII-connection, link your unit into the wider building management system.



100A +

100MY1

125MY1

140MY1

					71MV1	100MV1	125MV1	140MV1	71MY1	100MY1	125MY1	140MY1	
Cooling capacity	Nom.			kW	6.80	9.50	12.1	13.4	6.80	9.50	12.1	13.4	
Heating capacity	Nom.			kW	7.50	10.8	13.5	15.5	7.50	10.8	13.5	15.5	
Power input	Cooling	Nom.		kW	-	-	-	-	-	-	-	-	
·	Heating	Nom.		kW	-	-	-	-	-	-	-	-	
Seasonal efficiency	Cooling	Energy efficie	ency class		A++	A+	-	-	A++	A+	-	-	
(according to	J	Pdesign	.,	kW	-	-	-	-	-	-	-	-	
EN14825)		SEER			6.81	5.89	-	-	6.81	5.89	-	-	
		Annual energy co	nsumption	kWh	-	-	_	_	-	_	_	_	
<u></u>	Heating (Average	Energy efficie			A+	A+	_	-	A+	A+	_	_	
•	climate)	Pdesign	incy class	kW	-	-	_	_		-	_	_	
		SCOP/A		NVV	4.05	4.20	_	_	4.05	4.20	_	_	
		Annual energy co	ncumption	kWh		-	_	_		-	_	-	
Nominal efficiency	EER	Ailliual ellelgy Co	iisuiiipuoii	KVVII	3.42	4.00	3.27	3.37	3.42	4.00	3.27	3.37	
Nominal emciency	COP				3.82	4.00	3.70	3.61	3.82	4.00	3.70	3.61	
				1.14/1							3.70		
	Annual energy cor	•		kWh	-	-	-	-	-	-	-	-	
	Energy labeling Directive	Cooling/Heat	ing		-	-	-	-	-	-	-	-	
Indoor unit				FVA	71A	100A	125A	140A	71A	100A	125A	140A	
Dimensions	Unit	HeightxWidtl	nxDepth	mm	1,850x600x270		1,850x600x350)	1,850x600x270		1,850x600x350)	
Weight	Unit			kg	39	39 47 39							
Air filter	Туре							Resin net with r	nold resistance	2			
Fan - Air flow rate	Cooling	High/Low		m³/min	18/14	28/22	28/24	30/26	18/14	28/22	28/24	30/26	
	Heating	High/Low		m³/min	18/14	28/22	28/24	30/26	18/14	28/22	28/24	30/26	
Sound power level	Cooling			dBA	55	62	63	65	55	62	63	65	
	Heating			dBA	55	62	63	65	55	62	63	65	
Sound pressure level	Cooling	High/Low		dBA	43/38	50/44	51/46	53/48	43/38	50/44	51/46	53/48	
sound pressure level	Heating	High/Low		dBA	43/38	50/44	51/46	53/48	43/38	50/44	51/46	53/48	
Refrigerant	Type	riigii, Low		db/t	13/30	30/11	31740	R-32 / I		30/11	317-10	33/10	
Control systems	Wired remote cont	trol					RRC1D5			C1E53C			
Power supply	Phase / Frequency			Hz/V	BRC1D52 / BRC1E53A / BRC1E53B / BRC1E53C 1~/50/60 / 220-240/220								
rowei suppiy	rilase / Frequency	/ voitage		IIZ/V				1~7 30/007	220-240/220				
Outdoor unit				RZAG	71MV1	100MV1	125MV1	140MV1	71MY1	100MY1	125MY1	140MY1	
Dimensions	Unit	HeightxWidtl	nxDepth	mm	990x940x320	1,430x940x320		1,430x940x320		1,430x940x320	1,430x940x320		
Weight	Unit			kg	71	93	93	93	72	93	93	93	
Sound power level	Cooling	News		dBA	64	66	69	70	65	66	69	70	
Sound pressure level	Cooling Heating	Nom.		dBA dBA	46	47	50	51	46	47	50	51	
Operation range	Cooling		Min.~Max.	°CDB	49	51	52	52	49	51	52	52	
Operation range	Heating		Min.~Max.	°CWB	20 32								
			iviiii.∼iviax.	CWD				-20 R-					
Refrigerant		**								2.75	2.75	3,75	
Refrigerant	Туре			ka	2 95	3.75	3.75	3 75					
Refrigerant				kg TCO ₂ eq	2,95 1.99	3,75 2,53	3,75 2.53	3,75 2.53	2,95 1.99	3,75 2.53	3,75 2.53		
Refrigerant	Туре			kg TCO₂eq	2,95 1,99	3,75 2,53	3,75 2,53	2,53	1,99	2,53	2,53	2,53	
_	Type Charge	OU - IU	Max.			2,53		2,53 67	1,99				
Refrigerant Piping connections	Type Charge		Max. Chargeless	TCO₂eq	1,99		2,53	2,53	1,99 75 55	2,53	2,53	2,53	

100A +

100MV1

125MV1

140MV1

71MY1

FVA + RZAG

71MV1



⁽¹⁾ EER/COP according to Eurovent 2012, for use outside EU only

⁽²⁾ MFA is used to select the circuit breaker and the ground fault circuit interrupter (earth leakage circuit breaker). For more detailed information on each combination, please refer to the electrical data drawing.



Floor standing unit

For commercial spaces with high ceilings




Efficiency data			FVA	+ RZASG	71A + 71MV1	100A + 100MV1	125A + 125MV1	140A + 140MV1	100A + 100MY1	125A + 125MY1	140A + 140MY1		
Cooling capacity	Nom.			kW	6.80	9.50	12.1	13.4	9.50	12.1	13.4		
Heating capacity	Nom.			kW	7.50	10.8	13.5	15.5	10.8	13.5	15.5		
Power input	Cooling	Nom.		kW	-	-	-	-	-	-	-		
	Heating	Nom.		kW	-	-	-	-	-	-	-		
Seasonal efficiency	Cooling	Energy effici	ency class		A+	A+	-	-	A+	-	-		
(according to	•	Pdesign		kW	-	-	-	-	-	-	-		
EN14825)		SEER			5.83	5.72	-	-	5.72	-	-		
		Annual energy co	onsumption	kWh	-	-		-	-		-		
	Heating (Average	Energy effici			Α	A+	-	-	A+	-	-		
•	climate)	Pdesign	,	kW	-	-	-	_	-	-	-		
		SCOP/A			3.86	4.01	-	_	4.01	_	_		
		Annual energy of	oncumption	kWh	-	-	_	_	-	_	_		
Nominal efficiency	EER	Allitual ellergy C	unsumption	KVVII	3.21	3.37	2.81	3.16	3.37	2.81	3.16		
Nominal efficiency	COP				3.69								
				1114		3.65	3.47	3.41	3.65	3.47	3.41		
	Annual energy cor	•		kWh	-	-	-	-	-	-	-		
	Energy labeling Directive	Cooling/Hea	ting		-	-	-	-	-	-	-		
Indoor unit				FVA	71A	100A	125A	140A	100A	125A	140A		
Dimensions	Unit	HeightxWidt	hxDepth	mm	1,850x600x270			1,850x	600x350				
Weight	Unit			kg	39	39 47							
Air filter	Туре				Resin net with mold resistance								
Fan - Air flow rate	High/Low		m³/min	18/14	28/22	28/24	30/26	28/22	28/24	30/26			
	Cooling Heating	High/Low		m³/min	18/14	28/22	28/24	30/26	28/22	28/24	30/26		
Sound power level	Cooling			dBA	55	62	63	65	62	63	65		
Sound porrer level	Heating			dBA	55	62	63	65	62	63	65		
Sound pressure level	Cooling	High/Low		dBA	43/38	50/44	51/46	53/48	50/44	51/46	53/48		
Journa pressure level	Heating	High/Low		dBA	43/38	50/44	51/46	53/48	50/44	51/46	53/48		
Refrigerant	Type	Tilgii/Low		UDA	43/30	30/44	31/40	R-32 / R-410A	30/44	31/40	33/40		
		t1					DDC1DE2 / DD		2D /DDC1F53AC				
Control systems	Wired remote cont				BRC1D52 / BRC1E53A / BRC1E53B /BRC1E53AC 1~ / 50/60 / 220-240/220								
Power supply	Phase / Frequency	/ Voltage		Hz/V			1~	/ 50/60 / 220-240	/220				
Outdoor unit				RZASG	71MV1	100MV1	125MV1	140MV1	100MY1	125MY1	140MY1		
Dimensions	Unit	HeightxWidt	thxDepth	mm	770x900x320	990x940x320	990x940x320	990x940x320	990x940x320	990x940x320	990x940x320		
Weight	Unit			kg	67	73	74	81	74	74	81		
Sound power level	Cooling			dBA	65	69	71	72	69	71	72		
Sound pressure level	Cooling	Nom.		dBA	49	53	54	55	53	54	55		
	Heating	Nom.		dBA	51	57	58	59	57	58	59		
Operation range	Cooling		Min.~Max.	°CDB				-15~46					
2.11	Heating		Min.~Max.	°CWB				-15~15,5					
Refrigerant	Type			le	2.45	2.6	2.6	R-32	26	2.6	2.0		
	Charge			kg	2,45	2,6	2,6	2,9	2,6	2,6	2,9		
	GWP			TCO₂eq	1,65	1,76	1,76	1,96	1,76	1,76	1,96		
Dining connections		OU - IU	Max.	,				675					
Piping connections	Piping length	System	Chargeless	m m				50					
			Chargeless										
Power supply	Phase / Frequency	///		Hz/V		1~/50/	220 240			3N~/50 / 380-415			

^{*}Note: blue cells contain preliminary data

⁽¹⁾ EER/COP according to Eurovent 2012, for use outside EU only

⁽²⁾ MFA is used to select the circuit breaker and the ground fault circuit interrupter (earth leakage circuit breaker). For more detailed information on each combination, please refer to the electrical data drawing.



BLUEVOLUTION

Concealed floor standing unit

Designed to be concealed in walls

Combination with split outdoor units is ideal for small retail, offices or residential applications

> Unified range for R-32 and R-410A simplifying stock

- > Ideal for installation in offices, hotels and residential applications
- Blends unobtrusively with any interior décor: only the suction and discharge grills are visible
- Its low height (620 mm) enables the unit to fit perfectly beneath a window
- Requires very little installation space as the depth is only 200mm
- > High ESP allows flexible installation





Efficiency data		FI	NA + RXM	25A + 25M9	35A + 35M9	50A + 50M9	60A + 60M9
Cooling capacity	Nom.		kW	2.60	3.40	5.00	6.00
Heating capacity	Nom.		kW	3.20	4.00	5.80	7.00
Power input	Cooling	Nom.	kW	-	-	-	-
	Heating	Nom.	kW	-	-	-	-
Seasonal efficiency (according to EN14825)	Cooling	Energy efficiency class			A+		Α
	J	Pdesign	kW	2.60	3.40	5.00	6.00
		SEER		5.68	5.70	5.77	5.56
•		Annual energy consumption	kWh	-	-	-	-
•	Heating (Average climate)	Energy efficiency class			A	\ +	
•		Pdesign	kW	2.80	2.90	4.00	4.60
		SCOP/A		4.24	4.05	4.09	4.16
		Annual energy consumption	kWh	-	-	-	-
Nominal efficiency	EER			3.80	3.09	3.38	2.70
,	COP			4.00	3.48	3.34	3.11
	Annual energy con	sumption	kWh	-	-	-	-
	Energy labeling Directive	Cooling/Heating		-	-	-	-

	Energy labeling Directive	Cooling/He	ating		-	-	-	-			
11				FALA	254	254	T04	50.5			
Indoor unit				FNA	25A	35A	50A	60A			
Dimensions	Unit	HeightxWic	IthxDepth	mm	620 / 720(2		620 / 720(2)x1,150x200				
Weight	Unit			kg	2	23 30					
Air filter	Туре						mold resistance				
Fan - Air flow rate	Cooling	High/Low		m³/min	8.7/		16.0				
	Heating	High/Low		m³/min	8.7/		16.0	/13.5			
Fan - External static pressure	High/Nom./Maxin	num available,	/High	Pa	48/3	30/-	49/-	40/-			
Sound power level	Cooling			dBA	5	3	5	6			
Sound pressure level	Cooling	High/Low		dBA	33/	/28	36,	/30			
	Heating	High/Low		dBA	33/	/28	36	/30			
Refrigerant	Type				R-32 / R-410A						
Control systems	Infrared remote co	ontrol			BRC4C65						
	Wired remote con	trol			BRC1D52 / BRC1E53A / BRC1E53B / BRC1E53C						
Power supply	Phase / Frequency	//Voltage		Hz/V		1~/50/60/220-240/220					
Outdoor unit				RXM	25M9	35M9	50M9	60M9			
Dimensions	Unit	HeightxWic	lthxDepth	mm	550x76	55x285					
Weight	Unit			kg	3	2	4	4			
Sound power level	Cooling			dBA	59	59 61		3			
	Heating			dBA	59	61	62	63			
Sound pressure level	Cooling	High/Low		dBA	46/-	49/-	48,	/44			
	Heating	High/Low		dBA	47/-	49/-	49,	/45			
Operation range	Cooling	Ambient	Min.~Max.	°CDB		-10	~46				
	Heating	Ambient	Min.~Max.	°CWB		-15	~18				
Refrigerant	Туре					R-	-32				
	Charge			kg	0.3	76	1.4	1.45			
				TCO₂eq	0.	.5	0.9	1.0			
	GWP					6	75				
Piping connections	Liquid	OD		mm		6.	35				
	Gas	OD		mm	9.	.5					
	Piping length	OU - IU	Max.	m	3	0	3	0			
		System	Chargeless	m			0				
	Additional refriger	rant charge		kg/m							
	Level difference	IU - OU	Max.	m	2		2	0			
Power supply	Phase / Frequency	//Voltage		Hz/V			/ 220-240				

^{*}Note: blue cells contain preliminary data

Maximum fuse amps (MFA)

Current - 50Hz

10

15

⁽¹⁾ EER/COP according to Eurovent 2012, for use outside EU only

⁽²⁾ Including installation legs (3) MFA is used to select the circuit breaker and the ground fault circuit interrupter (earth leakage circuit breaker). For more detailed information on each combination, please refer to the electrical data drawing.





climate control for your business and customers.

Design flexibility. More compact. Quieter. With an extended operating range in all climate conditions.

Help is at hand. Quicker and easier installation and usability, even for replacement systems.

Daikin at the heart of the system. Exceptionally low running costs. Even lower environmental impact. All thanks to Daikin's tried, tested and trusted technology.

Geared for comfort. Optimal remote control, geared to your customers' individual needs.


R32 is an industry revolution. Be part of it.

Get ahead of the competition. Talk to Daikin about Sky Air today. www.daikin.eu/skyairbluevolution

Sky ir Alpha-series Sky ir Advance-series Sky Active-series

BLUEVOLUTION

Daikin Europe N.V. Naamloze Vennootschap Zandvoordestraat 300 · 8400 Oostende · Belgium · www.daikin.eu · BE 0412 120 336 · RPR Oostende (Responsible Editor)









programme for Liquid Chilling Packages (LCP). Air handling units (AHU), Fan coil units (FCU) and variable refrigerant flow systems (VRF) Check ongoing validity of certificate online:

The present publication is drawn up by way of information only and does not constitute an offer binding upor Daikin Europe N.V. Daikin Europe N.V. has compiled the content of this publication to the best of its knowledge. No express or implied warranty is given for the completeness, accuracy, reliability or fitness for particular purpose of its content and the products and services presented therein. Specifications are subject to change without prior notice. Daikin Europe N.V. explicitly rejects any liability for any direct or indirect damage, in the broadest sense, arising from related to the use and/or interpretation of this publication. All content is copyrighted by Daikin Europe N.V.