

Setting the new heat pump standard









# Table of contents

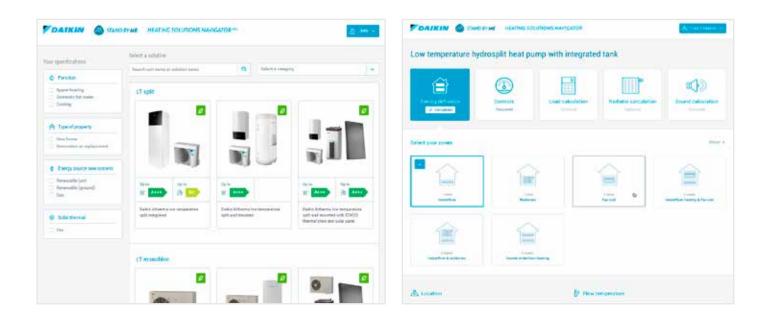
Supporting tools	4
Daikin Altherma 3 R-32	6
Bluevolution floor standing unit	<b>8</b>
EHVH-D6V(G)/D9W(G) + ERGA-DV3	10
EHVX-D3V(G)/D6V(G)/D9W(G) + ERGA-DV3	11
EHVZ-D6V(G)/D9W(G) + ERGA-DV3	12
EHVH-DV(G) + ERGA-DV3	13
Options	14
Bluevolution integrated ECH2O unit	<b>16</b>
EHSH-D + ERGA-DV3	18
EHSHB-D + ERGA-DV3	19
EHSX-D + ERGA-DV3	20
EHSXB-D + ERGA-DV3	21
Options	22
Bluevolution wall mounted unit	<b>24</b>
EHBH-D6V/D9W + ERGA DV3	26
EHBX-D6V/D9W + ERGA-DV3	27
Options	28
<b>Thermal stores and tanks</b>	<b>30</b>
EKHWP-B/EKHWP-PB	32
EKHWS(U)-D	33
Madoka	<b>34</b>
BRC1HHDK/S/W	35
EKRTR/EKRTW	36
Low sound cover	37
Combination table	38

# Supporting tools

# Heating Solutions Navigator

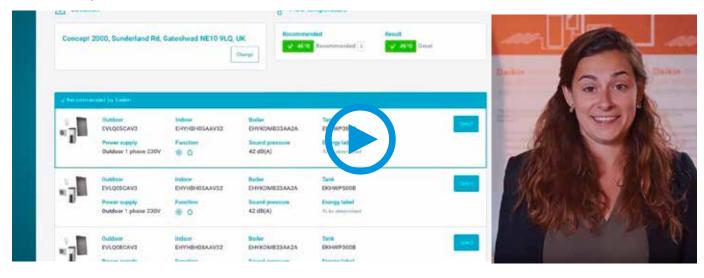
HSN provides the best fit solution for your customers home:

- > User-friendly interface showcases the wide array of Daikin Heating Solutions available
- > Estimation of the required heat load from a simple intuitive approach to a deeper detailed room-by-room calculation
- > Country specific elements are taken into account
- > Create custom made piping & wiring diagrams
- > Link to flue gas selection tool for gas based solutions
- > Set the configuration of your installation
- > Overview of all the options specifically for your installation
- > Quick link to the installation specific literature
- > Compare economic and ecological benefit of the Daikin solution against a conventional heating installation.
- > Storage of all your leads on you Stand By Me account
- > Easy conversion from lead to installation to invite your end user for extra after-sales services



#### Want to know more about our Heating Solutions Navigator?

> Have a look at your video on YouTube!



# Stand By Me, my climate of security

With your customer's new Daikin installation and Stand By Me service programme, you can rest assured they are benefiting from the best comfort, energy efficiency, usability and service available on the market.



### After-sales services

**Stand By Me** offers after-sales services such as warranty extensions and maintenance contracts:

- warranty extension on parts and/or labour
- starts on commissioning date



# Quick follow-up by Daikin service partners

Daikin service partners are automatically linked with their customer after registration on **www.standbyme.daikin.eu**. A notification is sent when a customer purchases a maintenance contract.

Your customer is guaranteed:

- 🗹 quick and reliable service
- complete installation logbook including registration documents, maintenance deadlines, repair reports etc.



STAND BY ME

## Key account portal

The key account portal is the perfect solution for large accounts:

- keep track of all your installations
- 🗹 project management
- ✓ remote metering (UK only)

> For more details about the Stand By Me services in your country, contact your local Daikin office.

# **Business portal**

- > Learn more about Daikin's units on our extranet portal: my.daikin.eu
- Receive information in a matter of seconds using our powerful search tool
- Customise search options to only see information that is relevant for you
- Accessible via a mobile device or computer

# E-care app

#### All-in-one app for the dealer

- Register your installation on Stand By Me via simple QR code scanning
- Quick configuration of your heat pump in only
   7 steps
- Diagnosis of malfunction by QR code scanning and error code input



my.daikin.eu









# Why choose Daikin Altherma 3?

Bluevolution technology combines very high efficient compressors developed by Daikin with the future of refrigerants: R32.



### High performance

- Delivering temperatures up to 65°C at high efficiency, the R32 Daikin Altherma 3 is suitable for both underfloor heating and radiators and retains its pedigree trademark in frost protection down to -25°C, ensuring reliable operation even in the coldest climates.
- The optimal combination of Bluevolution technology offers the highest performance:
  - » seasonal efficiency up to A+++
  - » heating efficiency up to a COP of 5,1 (at 7°C/35°C)
- » Domestic hot water efficiency up to COP of 3,3 (EN16147)
- > Available in 4, 6 and 8 kW

### Easy to install

- > Delivered ready to work: all key hydraulic elements are already factory mounted
- The new design enables that all servicing can be done from the front and all piping can be accessed at the top of the unit
   Stylish modern outlook
- > The outdoor unit is tested and charged with refrigerant, installation time is reduced

#### Easy commissioning :

- > Integrated high resolution colour interface
- Quick wizard allowing commissioning in maximum 9 easy steps to have the full system ready to work
- > Next to that the configuration can take place remotely to upload later on the unit after the day of the installation.

#### Easy to control

- The combined effect of the Daikin Altherma weather dependent set-point controls and its inverter compressors maximises the efficiency of the new R32 Daikin Altherma 3 at each outdoor temperature, assuring consistent room temperatures at all times.
- > To control on a daily basis your home temperature, settings can be done anywhere at any time via the Daikin Online Controller app. This online controller allows adjustment of home comfort levels to suit individual preferences while achieving further energy efficiencies. The R32 Daikin Altherma 3 range can also be fully integrated with other home control systems



# **Daikin Altherma 3** offers a wide range to adapt to your customers needs

- **Best seasonal efficiencies** providing the highest savings on running costs
- Perfect fit for **new builds**, as well as for low energy houses
- A leaving water temperature up to 65°C makes
   it also a perfect choice for refurbishments



# To cover all applications, the R32 Daikin Altherma 3 is available in **3 different indoor units**



# Floor standing unit with integrated domestic hot water tank

# Compact and yet 100 % comfort guaranteed

- All components and connections are factory mounted
- Very small 595 x 625 mm installation footprint required
- Minimum electrical input with constantly available hot water
- Dedicated bi-zone models available: two temperature zones automatically regulated by the same indoor unit
- Modern stylish design available in white or silver-grey



# Floor standing unit with integrated ECH<sub>2</sub>O tank

#### Integrated solar unit and domestic hot water tank

Maximising renewable energy with top comfort for hot water preparation > Solar support for domestic hot water

- Solar support for domest
   Lightweight plastic tank
- Bivalent option: can be combined with a secondary heat source
- > App control available



#### Wall mounted unit

# High flexibility for installation and domestic hot water connection

- Compact unit with small installation (almost no side clearance is required)
- Can be combined with a space separate domestic hot water tank up to 500 litres, with or without solar support
- Stylish modern design







### **BLUEVOLUTION**

# Daikin Altherma 3 floor standing unit

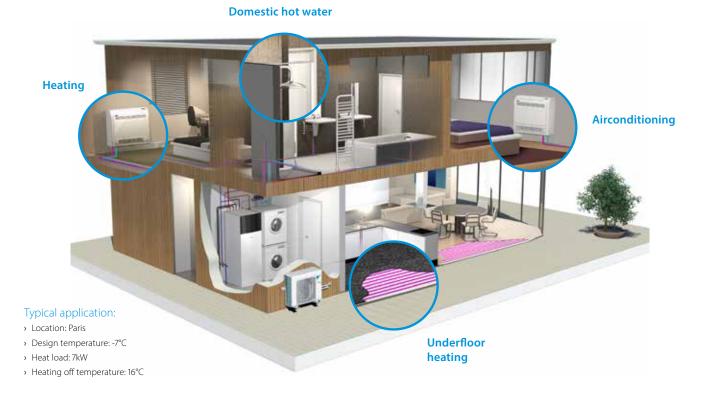
with integrated domestic hot water tank

# Why choose Daikin floor standing unit with integrated domestic hot water tank?

The Daikin Altherma 3 floor standing unit is the ideal system **to deliver heating, domestic hot water and cooling** for new build and low energy houses.

# All in one system to save installation space and time

- > A combined stainless steel domestic hot water tank of 180 or 230 L and heatpump ensures a faster installation compared to traditional systems.
- Inclusion of all hydraulic components means no third party components are required.
- > PCB board and hydraulic components are located in the front for easy access
- > Small installation footprint of 600 x 600 mm
- Integrated back-up heater choice of 3, 6, 9 kW aswell as back-up heater less models are available
- Dedicated bi-zone models allowing temperature monitoring for 2 zones connect underfloor heating to radiators for optimise efficiency



# All-in one design

# Reduces the installation footprint and height


Compared to the traditional split version for a wall mounted indoor unit and a separate domestic hot water tank, the integrated indoor unit greatly reduces the installation space required.

With a small footprint of 600 x 600 mm, the integrated indoor unit has a similar footprint when compared to other household appliances.

For installation projects, almost no side clearance is necessary as the piping is located at the top of the unit.

With an installation height of 1,65 m for an 180 L tank and 1,85 m for a 230 L tank, the required installation height is less than 2m.

The compactness of the integrated indoor unit is emphasised by its sleek design and modern look, easy blending in with other household appliances.



### Advanced user interface



#### The Daikin Eye

The intuitive Daikin eye shows you in real time the status of your system.

Blue is perfect! Should the eye turn red, an error has occured.

#### Quick to configure

Log in and you'll be able to completely configure the unit via the new MMI in less than 10 steps. You can even check if the unit is ready for use by running test cycles!

#### **Easy operation**

Work super-fast with the new MMI. It's super easy to use with just a few buttons and 2 navigational knobs.

#### Beautiful design

The MMI was especially designed to be very intuitive. The high contrasted colour screen delivers stunning and practical visuals that really help you as installer or service engineer.

### Integrated indoor unit



# Daikin Altherma 3 low temperature split integrated floor standing unit

# Floor standing air to water heat pump for **heating and hot water**; ideal for low energy houses

- > A combined stainless steel domestic hot water tank of 180 or 230L and heat pump for easy installation
- Inclusion of all hydraulic components means no third party components are required
- > PCB board and hydraulic components are located in the front for easy access
- > Small installation footprint of 595 x 600 mm
- > Integrated back-up heater choice of 6 or 9 kW
- > Outdoor unit extracts heat from the outdoor air, even at -25°C







BRC1HHDW

**BLUEVOLUTION** 

Efficiency data			EHVH -	ERGA	04S18D6V(G)+ 04DV	04S23D6V(G) + 04DV	08S18D6V(G)/D9W(G) + 06DV	08S23D6V(G)/D9W(G) + 06DV	08S18D6V(G)/D9W(G) + 08DV	08S23D6V(G)/D9W(G) + 08DV							
Heating capacity	Nom.			kW	4.30 (1)	/ 4.60 (2)	6.00 (1)	/ 5.90 (2)	7.50 (1) / 7.80 (2)								
Power input	Heating	Nom.		kW	0.850 (1)	/ 1.26 (2)	1.24 (1)	/ 1.69 (2)	1.63 (1)	/ 2.23 (2)							
COP					5.10(1)	/ 3.65 (2)	4.85 (1)	/ 3.50 (2)	4.60 (1)	/ 3.50 (2)							
Space heating	Average	General	SCOP				3.26		3.32								
climate water outlet 55°C		ns (Seasonal space heating efficiency)	%			127		130									
			Seasonal space heating eff.				A++										
	Average	General	SCOP		4.	48	4.	47	4.	56							
	climate water outlet 35°C	climate water	climate water	climate water				ns (Seasonal space heating efficiency)						176		1	79
			Seasonal space heating eff.	class	1			A+++ (3)									
Domestic hot water heating	General	Declared I	oad profile		L	XL	L	XL	L	XL							
	Average	ŋwh (water	heating efficiency)	%	125	133	125	133	125	133							
	climate	Water hea	ting energy efficiency cla				A+ (3)										

DA

altherma

Indoor Unit				EHVH	04S18D6V(G)	04S23D6V(G)	08S18D6V(G)/D9W(G)	08S23D6V(G)/D9W(G)	08S18D6V(G)/D9W(G)	08S23D6V(G)/D9W(G)			
Casing	Colour							White + Black					
	Material							Resin / Sheet metal					
Dimensions	Unit	HeightxWic	dthxDepth	mm	1,650x595x625	1,850x595x625	1,650x595x625	1,850x595x625	1,650x595x625	1,850x595x625			
Weight	Unit			kg	131	139	131	139	131	139			
Tank	Water volu	me		1	180	230	180	230	180	230			
	Maximum	water temper	ature	°C				70					
	Maximum	water pressur	e	bar				10					
	Corrosion p	protection						Pickling					
Operation range	Heating	Ambient	Min.~Max.	°C	5~30								
		Water side	Min.~Max.	°C		15 ~65							
	Domestic	Ambient	Min.~Max.	°CDB	5~35								
	hot water	Water side	Max.	°C				70					
Sound power level	Nom.			dBA		42							
Sound pressure level	Nom.			dBA				28					
Outdoor Unit				ERGA	04	DV	06	DV	08	DV			
Dimensions	Unit		HeightxWidthxDepth	mm		740x884x388							
Weight	Unit			kg	58.5								
Compressor	Quantity				1								
	Type				Hermetically sealed swing compressor								
Operation range	Cooling		Min.~Max.	°CDB	10~43								
	Domestic h	not water	Min.~Max.	°CDB	-25~35								
Refrigerant	Туре				R-32								
	GWP							675.0					
	Charge			kg				1.50					
	Charge			TCO2Eq				1.01					
	Control							Expansion valve					
Sound power level	Heating		Nom.	dBA	5	8	6	0	6	52			
	Cooling Nom. dB/			dBA	61 62								
Sound pressure level	Heating		Nom.	dBA	4	4		7	-	19			
	Cooling		Nom.	dBA	4	-8	4	9	5	50			
Power supply	Name/Phas	se/Frequency	/Voltage	Hz/V				V3/1N~/50/230					
Current	Recommen	nded fuses		А				25					

(1) Cooling Ta 35°C - LWE 18°C (DT = 5°C); heating Ta DB/WB 7°C/6°C - LWC 35°C (DT = 5°C) (2) Cooling Ta 35°C - LWE 7°C (DT = 5°C); heating Ta DB/WB 7°C/6°C - LWC 45°C (DT = 5°C) (3) According to EU n°811/2013 label lay-out 2019, on a scale from G to A+++.

### .

# **Daikin Altherma 3** low temperature split integrated floor standing unit

Floor standing air to water heat pump for heating, cooling and hot water; ideal for low energy houses

- > A combined stainless steel domestic hot water tank of 180 or 230L and heat pump for easy installation
- > Inclusion of all hydraulic components means no third party components are required
- > PCB board and hydraulic components are located in the front for easy access
- > Small installation footprint of 595 x 600 mm
- > Integrated back-up heater choice of 3, 6, 9 kW
- > Outdoor unit extracts heat from the outdoor air, even at -25°C









							(5)	(5)		
Efficiency data			EHVX +	ERGA	04S18D3V(G)/ D6V(G) + 04DV	04S23D3V(G)/ D6V(G) + 04DV	08S18D6V(G)/ D9W(G) + 06DV	08S23D6V(G)/ D9W(G) + 06DV	08S18D6V(G)/ D9W(G) + 08DV	08S23D6V(G)/ D9W(G) + 08DV
Heating capacity	Nom.			kW	4.30 (1)	/ 4.60 (2)	6.00 (1)	/ 5.90 (2)	7.50 (1)	/ 7.80 (2)
Power input	Heating	Nom.		kW	0,850 (1)	/ 1.26 (2)	1.24 (1)	/ 1.69 (2)	1.63 (1)	/ 2.23 (2)
Cooling capacity	Nom.			kW	5.56 (1)	/ 4.37 (2)	5.96 (1)	/ 4.87 (2)	6.25 (1)	/ 5.35 (2)
Power input	Cooling	Nom.		kW	0,940 (1)	/ 1.14 (2)	1.06 (1)	/ 1.33 (2)	1.16 (1)	/ 1.51 (2)
COP					5.10 (1)	/ 3.65 (2)	4.85 (1)	/ 3.50 (2)	4.60 (1)	/ 3.50 (2)
EER					5.94 (1)	/ 3.84 (2)	5.61 (1)	/ 3.67 (2)	5.40 (1)	/ 3.54 (2)
Space heating	Average General SCOP					3.	26		3.	32
	climate water	ns (Seasonal space %		%		1	1	30		
	outlet 55°C		heating efficiency)							
<b>1</b>			Seasonal space heating eff. o	class			++			
	Average	General	SCOP		4.	48	4.	47	4.	56
	climate water		ns (Seasonal space	%		1	76		1	79
	outlet 35°C		heating efficiency)							
			Seasonal space heating eff. o	class			A++	-+(3)		
Domestic hot water heating	General	Declared l	oad profile		L	XL	L	XL	L	XL
_	Average	ŋwh (water	heating efficiency)	%	127	134	125	133	125	133
<b>~</b>	climate	Water heat	ting energy efficiency clas			A+	(3)			

Indoor Unit				EHVX	04S18D3V(G)/D6V(G)	04S23D3V(G)/D6V(G)	08S18D6V(G)/D9W(G)	08S23D6V(G)/D9W(G)	08S18D6V(G)/D9W(G)	08S23D6V(G)/D9W(C		
Casing	Colour						White	+ Black				
	Material						Resin / Sh	leet metal				
Dimensions	Unit	HeightxWic	lthxDepth	mm	1,650x595x625	1,850x595x625	1,650x595x625	1,850x595x625	1,650x595x625	1,850x595x625		
Weight	Unit			kg	131	139	131	139	131	139		
Tank	Water volu			1	180	230	180	230	180	230		
	Maximum v	water temper	ature	°C	70							
		water pressur	e	bar	10							
	Corrosion p				Pickling							
Operation range	Heating	Ambient	Min.~Max.	°C				·30				
		Water side	Min.~Max.	°C				~65				
	Cooling	Ambient	Min.~Max.	°CDB	<u> </u>							
		Water side	Min.~Max.	°C								
	Domestic	Ambient	Min.~Max.	°CDB				·35				
	hot water	Water side	Max.	°C	70							
Sound power level	Nom.			dBA				2				
Sound pressure level	Nom.			dBA			2	8				
Outdoor Unit				ERGA	04	DV	06	DV	08	DV		
Dimensions	Unit		HeightxWidthxDepth	mm			740x8	84x388				
Weight	Unit			kg			58	3.5				
Compressor	Quantity							1				
	Туре							d swing compressor				
Operation range	Cooling		Min.~Max.	°CDB				~43				
	Domestic h	ot water	Min.~Max.	°CDB				~35				
Refrigerant	Туре							32				
	GWP							5.0				
	Charge			kg				50				
	Charge TCO2Eq 1.01											
Control							Expansi	on valve				
			N	dBA	5	8	6	0	6	2		
Sound power level	Heating		Nom.	<b>UBA</b>						-		
Sound power level	Heating Cooling		Nom.	dBA	6			6	52			
Sound power level Sound pressure level	Cooling					1	4					
•	Cooling Heating Cooling		Nom. Nom. Nom.	dBA	6	1			52 4			
•	Cooling Heating Cooling	e/Frequency	Nom. Nom. Nom.	dBA dBA	6	1 4	4	.7	52 4	9		

(1) Cooling Ta 35°C - LWE 18°C (DT = 5°C); heating Ta DB/WB 7°C/6°C - LWC 35°C (DT = 5°C) (2) Cooling Ta 35°C - LWE 7°C (DT = 5°C); heating Ta DB/WB 7°C/6°C - LWC 45°C (DT = 5°C)

(3) According to EU n°811/2013 label lay-out 2019, on a scale from G to A+++

### BLUEVOLUTION

altherma



# Daikin Altherma 3 low temperature split integrated bi-zone

# Floor standing integrated with **two different temperature zones monitoring**

- > A combined stainless steel domestic hot water tank of 180 or 230L and heat pump for easy installation
- Inclusion of all hydraulic components means no third party components are required
- > PCB board and hydraulic components are located in the front for easy access
- > Small installation footprint of 595 x 600 mm
- > Integrated back-up heater choice of 6 or 9 kW
- > Outdoor unit extracts heat from the outdoor air, even at -25°C





altherma



**BLUEVOLUTION** 

Efficiency data			EHVZ + ERGA	04S18D6V(G) + 04DV	08S18D6V(G)/D9W(G) + 06DV	08S23D6V(G)/D9W(G) + 06DV	08S18D6V(G)/D9W(G) + 08DV	08S23D6V(G)/D9W(G) + 08DV
Heating capacity	Nom.		kW	4.30 (1) / 4.60 (2)	6.00 (1)	/ 5.90 (2)	7.50 (1)	/ 7.80 (2)
Power input	Heating	Nom.	kW	0.850 (1) / 1.26 (2)	1.24 (1)	/ 1.69 (2)	1.63 (1)	/ 2.23 (2)
COP				5.10 (1) / 3.65 (2)	4.85 (1)	/ 3.50 (2)	4.60 (1)	/ 3.50 (2)
Space heating	Average	General	SCOP		3.26		3.	32
climate water outlet 55°C		ns (Seasonal space % heating efficiency)	127			130		
			Seasonal space heating eff. class		A++			
	Average	General	SCOP	4.48	4.	47	4.	56
	climate water outlet 35°C		ns (Seasonal space % heating efficiency)		176		179	
			Seasonal space heating eff. class			A+++ (3)		
Domestic hot water heating	General	Declared I	oad profile		L	XL	L	XL
	Average	ŋwh (water	heating efficiency) %		125	133	125	133
climate		Water heating energy efficiency class			A+ (3)			

Indoor Unit				EHVZ	04S18D6V(G)	08S18D6V(G)/D9W(G)	08S23D6V(G)/D9W(G)	08S18D6V(G)/D9W(G)	08S23D6V(G)/D9W(G)			
Casing	Colour						White + Black	(				
-	Material						Resin / Sheet me	etal				
Dimensions	Unit	HeightxWio	lthxDepth	mm	1,	650x595x625	1,850x595x625	1,650x595x625	1,850x595x625			
Weight	Unit			kg		136	144	136	144			
Tank	Water volu	me		I	180 230 180 230							
	Maximum	water temper	ature	°C			70					
	Maximum	water pressur	e	bar		10						
	Corrosion p	protection					Pickling					
Operation range	Heating	Ambient	Min.~Max.	°C	5~30							
		Water side	Min.~Max.	°C			15 ~65					
	Domestic	Ambient	Min.~Max.	°CDB			5~35					
	hot water	Water side	Max.	°C	70							
Sound power level	Nom.			dBA	42							
Sound pressure level	Nom.			dBA		28						
Outdoor Unit				ERGA	04DV	06	DV	08	DV			
Dimensions	Unit		HeightxWidthxDepth	mm			740x884x388					
Weight	Unit			kg	58.5							
Compressor	Quantity				1							
	Туре						Hermetically sealed swing	J compressor				
Operation range	Cooling		Min.~Max.	°CDB			10~43					
	Domestic h	ot water	Min.~Max.	°CDB			-25~35					
Refrigerant	Type						R-32					
	GWP						675.0					
	Charge			kg			1.50					
	Charge			TCO2Eq			1.01					
	Control			Expansion valve								
Sound power level	Heating		Nom.	dBA	58 60 62				2			
	Cooling Nom. dB				A 61 62							
Sound pressure level	Heating		Nom.	dBA	44	4	47	4	.9			
	Cooling Nom.		Nom.	dBA	48	4	19	50				
Power supply	Name/Phas	se/Frequency	/Voltage	Hz/V	V V3/1N~/50/230							
Current	Recommen	nded fuses		Α			25					

(1) Cooling Ta 35°C - LWE 18°C (DT = 5°C); heating Ta DB/WB 7°C/6°C - LWC 35°C (DT = 5°C) (2) Cooling Ta 35°C - LWE 7°C (DT = 5°C); heating Ta DB/WB 7°C/6°C - LWC 45°C (DT = 5°C) (3) According to EU n°811/2013 label lay-out 2019, on a scale from G to A+++.

### 12

# Daikin Altherma 3 low temperature split integrated floor standing unit without backup heater

# Floor standing air to water heat pump for **heating and hot water**; ideal for low energy houses

- > A combined stainless steel domestic hot water tank of 180 or 230L and heat pump for easy installation
- Inclusion of all hydraulic components means no third party components are required
- > PCB board and hydraulic components are located in the front for easy access
- > Small installation footprint of 595 x 600 mm
- > Outdoor unit extracts heat from the outdoor air, even at -25°C





FRGA-DV

DAI

altherma








Efficiency data			EHVH +	ERGA	04S23DV(G) + 04DV	08S23DV(G) + 06DV	08S23DV(G) + 08DV			
Heating capacity	Nom.			kW	4.30 (1) / 4.60 (2)	6.00 (1) / 5.90 (2)	7.50 (1) / 7.80 (2)			
Power input	Heating	Nom.		kW	0.850 (1) / 1.26 (2)	1,24 (1) / 1,69 (2)	1,63 (1) / 2.23 (2)			
COP					5.10 (1) / 3.65 (2)	4,85 (1) / 3,50 (2)	4,60 (1) / 3.50 (2)			
Space heating	Average climat	e General	SCOP		3	3.26	3.32			
	water outlet 55°C		ns (Seasonal space heating efficiency)	%	1	127	130			
			Seasonal space heating eff. class			A++				
	Average climat	e General	SCOP		4.48	4.47	4.56			
	water outlet 35°C		ns (Seasonal space heating efficiency)	%	1	179				
			Seasonal space heating eff. class		A+++(3)					
Domestic hot water heating	General	Declared I	oad profile		XL					
	Average	ŋwh (water	heating efficiency)	%	134					
*	climate	Water heat	ing energy efficiency class			A+ (3)				
Indoor Unit				EHVH	04S23DV(G)	08S23DV(G)	08S23DV(G)			
Casing	Colour					White + Black				
	Material					Resin / Sheet metal				
Dimensions	Unit	HeightxW	idthxDepth	mm		1,850x595x625				
Weight	Unit			kg	139					
Tank	Water volur	me		I		230				
	Maximum v	water tempe	erature	°C		70				
	Maximum v	water pressu	ire	bar		10				
	Corrosion p	protection				Pickling				
	Heating	Ambient	Min.~Max.	°C		5~30				
		Water side	Min.~Max.	°C	<u> </u>					
	Domestic	Ambient	Min.~Max.	°CDB						
	hot water	Water side	Max.	°C		70				
Sound power level	Nom.			dBA		42				
Sound pressure level	Nom.			dBA		28				
Outdoor Unit				ERGA	04DV	06DV	08DV			
Dimensions	Unit		HeightxWidthxDepth	mm		740x884x388				
Weight	Unit			kg		58.5				
Compressor	Quantity					1				
	Туре					Hermetically sealed swing compressor				
Operation range	Cooling		Min.~Max.	°CDB		10~43				
	Domestic h	ot water	Min.~Max.	°CDB		-25~35				
Refrigerant	Туре					R-32				
	GWP					675.0				
	Charge			kg		1.50				
	Charge		T	CO2Eq		1.01				
	Control					Expansion valve				
Sound power level	Heating		Nom.	dBA	58	60	62			
	Cooling		Nom.	dBA	61	52				
Sound pressure level			Nom.	dBA	44	47	49			
	Cooling	<i>(</i> =	Nom.	dBA	48	49	50			
Power supply		e/Frequenc	y/Voltage	Hz/V		V3/1N~/50/230				
Current	Recommen	ided fuses		A		25				

(1) Condition 1: cooling Ta 35°C - LWE 18°C (DT = 5°C); heating Ta DB/WB 7°C/6°C - LWC 35°C (DT = 5°C) | (2) Condition 2: cooling Ta 35°C - LWE 7°C (DT = 5°C); heating Ta DB/WB 7°C/6°C - LWC 45°C (DT = 5°C) (3) According to EU n°811/2013 label lay-out 2019, on a scale from G to A+++.

**BLUEVOLUTION** 

# Options

	Туре	Material name		Daikin Altherma 3 LT split Wall mounted	Daikin Altherma 3 LT split Floor standing
	Remote user interface	BRC1HHDW/S/K	(St.)	•	•
	LAN Adapter + PV Solar connection	BRP069A61	-	•	•
Controls	LAN only	BRP069A62	-	•	•
Controis	Room thermostat (wired)	EKRTWA		•	•
	Room thermostat (wireless)	EKRTR1	L.	•	•
	External sensor	EKRTETS	Q	•	•
Adaptor	Demand PCB	EKRP1AHTA	Sounday	•	•
Adapter	Digital I/O PCB	EKRP1HBAA		•	•
Back-up heater	Back-up heater kit	EKLBUHCB6W1			• only for EHVH-DV(G)
Installation	Bi-zone kit (watts kit)	BZKA7V3		•	• (excluding EHVZ)
Concorr	Remote indoor sensor	KRCS01-1	×	•	•
Sensors	Remote outdoor sensor	EKRSCA-1		•	•
	PC USB Cable	EKPCCAB4	J	•	٠
Others	Conversion kit	EKHBCONV		•	
		EKHVCONV			•
	Low sound cover for ERGA-D	EKLN-A		•	•





# BLUEVOLUTION





The Daikin Altherma low temperature split integrated ECH<sub>2</sub>O is renowned for its ability to maximise renewable energy sources to provide the ultimate comfort in heating, domestic hot water and cooling

#### Intelligent storage management


- The unit is 'Smart Grid' ready to take advantage of low energy tariffs and efficiently store thermal energy for space heating and domestic hot water
- Continuous heating during defrost mode and use of stored heat for space heating (500l tank only)
- Electronic management of both heat pump and ECH<sub>2</sub>O thermal store maximises energy efficiency, as well as convenient heating and domestic hot water
- > Achieves the highest standards for water sanitation
- > Uses more renewable energy with solar connection

#### Innovative and high-quality tank

- > Lightweight plastic tank
- > No corrosion, anode, scale or lime deposits
- Contains impact resistant polypropylene inner and outer walls filled with high-grade insulation foam to reduce heat losses to a minimum

#### Combinable with other heat sources

The bivalent option allows heat from other sources such as oil, gas or pellet-fired boilers to be stored in the solar system, further lowering energy consumption



#### Advanced user interface



The Daikin-Eye

The intuitive Daikin eye shows you in real time the status of your system. Blue is perfect! Should the eye

turn red, an error has occurred.

#### Quick to configure

Log in and you'll be able to completely configure the unit in less than 10 steps. You can even check if the unit is ready for use by running test cycles!

#### Easy operation

The user interface works really fast thanks to its iconbased menus.

#### Beautiful design

The interface was especially designed to be very intuitive. The high contrasted colour screen delivers stunning and practical visuals that really help you as installer or service engineer.

# 

#### ECH<sub>2</sub>O thermal store range: additional hot water comfort

Combine your indoor unit with a thermal store to achieve the ultimate comfort at home.

- Fresh water principle: receive domestic hot water on demand while eliminating the risk of contamination and sedimentation
- > Optimal domestic hot water performance: the low temperature evolution enables high tapping performance
- > Fit for the future: possibility to integrate with renewable solar energy and other heat sources, e.g. fireplace
- Lightweight and robust build of the unit combined with the cascade principle offers flexible installation options

Built for small and large homes, customers can choose between a pressureless and a pressurised hot water system.

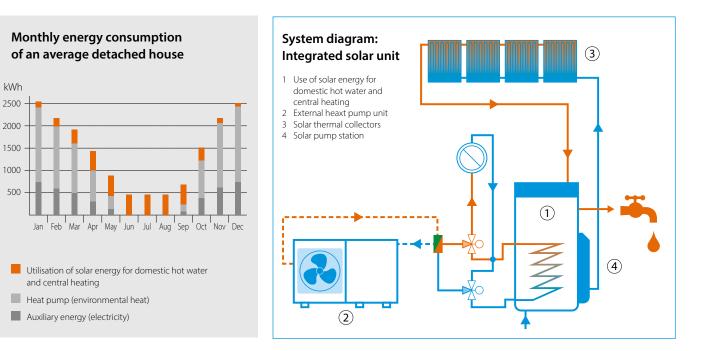
# Pressureless (drain-back) solar system (EHSH-D, EHSX-D)

- The solar collectors are only filled with water when sufficient heating is provided by the sun
- The pumps in the control and pump unit switch on briefly and fill the collectors with storage tank water
- After filling, water circulation is maintained by the remaining pump

Pressurised solar system

#### (EHSHB-D, EHSXB-D)

- System is filled with heat transfer fluid with the correct amount of antifreeze to avoid freezing in winter
- System is pressurised and sealed

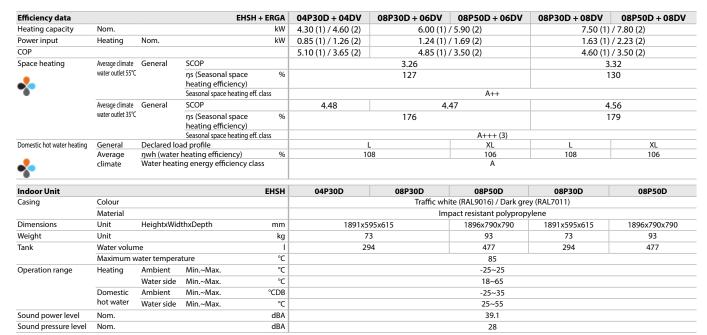


# Daikin Altherma 3 ECH, O

Floor standing air to water heat pump for heating and hot water with thermal solar support

- Integrated solar unit, offering top comfort in heating and hot water
- Maximum use of renewable energy: uses heat pump technology for heating and solar support for space heating and domestic hot water production
- Fresh water principle: hygienic water, with no need for thermal legionella disinfection
- Maintenance-free tank: no corrosion, anode, scale or lime deposits, and no loss of water through safety valve
- Solar support of domestic hot water with pressureless (drain-back) solar system
- > Heat loss is reduced to a minimum thanks to the high quality insulation
- App control possible for managing heating, hot water and cooling operation
- > Outdoor unit extracts heat from the outdoor air, even at -25℃
- Possible to connect to photovoltaïc solar panels to provide energy for your heat pump





Outdoor Unit			ERGA	04DV	06DV	08DV			
Dimensions	Unit	HeightxWidthxDepth	mm		740x884x388				
Weight	Unit		kg		58.5				
Compressor	Quantity				1				
	Туре				Hermetically sealed swing cor	npressor			
Operation range	Cooling	Min.~Max.	°CDB		10.0~43.0				
	Domestic hot water	Min.~Max.	°CDB		-25 ~35				
Refrigerant	Туре				R-32				
	GWP			675.0					
	Charge		kg	1.50					
	Charge		TCO2Eq	1.01					
	Control			Expansion valve					
Sound power level	Heating	Nom.	dBA	58	60	62			
	Cooling	Nom.	dBA	61		62			
Sound pressure level	Heating	Nom.	dBA	44	47	49			
	Cooling	Nom.	dBA	48	49	50			
Power supply	Name/Phase/Frequenc	y/Voltage	Hz/V		V3/1N~/50/230	·			
Current	Recommended fuses		A	25					

(1) Cooling Ta 35°C - LWE 18°C (DT = 5°C); heating Ta DB/WB 7°C/6°C - LWC 35°C (DT = 5°C) (2) Cooling Ta 35°C - LWE 7°C (DT = 5°C); heating Ta DB/WB 7°C/6°C - LWC 45°C (DT = 5°C) (3) According to EU n°811/2013 label lay-out 2019, on a scale from G to A+++.



# BLUEVOLUTION





ERGA-DV

# Daikin Altherma 3 ECH<sub>2</sub>O

# Floor standing air to water heat pump for bivalent heating and hot water with thermal solar support

- Integrated solar unit, offering top comfort in heating and hot water
- Maximum use of renewable energy: uses heat pump technology for heating and solar support for space heating and domestic hot water production
- Fresh water principle: hygienic water, with no need for thermal legionella disinfection
- Maintenance-free tank: no corrosion, anode, scale or lime deposits, and no loss of water through safety valve
- > Bivalent system: combinable with a secondary heat source
   > Heat loss is reduced to a minimum thanks to the high
- quality insulationApp control possible for managing heating and hot water operation







BLUEVOLUTIO





EHSHB-D



Efficiency data			EHS	6HB + ERGA	04P30D + 04DV	08P30D + 06DV	08P50D + 06DV	08P30D + 08DV	08P50D + 08DV			
Heating capacity	Nom.			kW	4.30 (1) / 4.60 (2)	6.00 (1)	( 5.90 (2)	7.50 (1)	/ 7.80 (2)			
Power input	Heating	Nom.		kW	0.85 (1) / 1.26 (2)	1.24 (1)		1.63 (1)	/ 2.23 (2)			
COP					5.10 (1) / 3.65 (2)	4.85 (1)	.,		/ 3.50 (2)			
Space heating	Average climate	General	SCOP			3.26		3.32				
	water outlet		ns (Seasonal space	%		127			30			
•	55℃		heating efficiency)									
			Seasonal space h eff. class	eating			A++					
	Average climate	General	SCOP		4.48	4.4	47	4	56			
	water outlet35°C		ns (Seasonal space	%		176			79			
			heating efficiency)			-	(2)					
			Seasonal space h	eating			A+++ (3)					
Domestic hot water heating	General	Declared lo	eff. class bad profile			L	XL	L	XL			
,	Average		eating efficiency)	%	1	08	109	108	109			
*	climate		ng energy efficiency of				A					
-0-			5 . 57									
Indoor Unit				EHSHB	04P30D	08P30D	08P50D	08P30D	08P50D			
Casing	Colour					Traffic whi	te (RAL9016) / Dark grey	(RAL7011)				
	Material						pact resistant polypropy					
Dimensions	Unit	HeightxWi	dthxDepth	mm	1891x5	1891x595x615 1896x790x790		1891x595x615	1896x790x790			
Weight	Unit			kg	7	'3	93	73	93			
Tank	Water volun	ater volume I		2	94	477	294	477				
	Maximum water temperature			°C			85					
Operation range He	Heating	Ambient	Min.~Max.	°C			-25~25					
		Water side	Min.~Max.	°C			18~65					
	Domestic	Ambient	Min.~Max.	°CDB								
	hot water	Water side	Min.~Max.	°C			25~55					
Sound power level	Nom.			dBA			39.1					
Sound pressure level	Nom.			dBA			28					
Outdoor Unit				ERGA	04DV	06	υV	08	N			
Dimensions	Unit		HeightxWidthxDepth	mm	0401		740x884x388					
Weight	Unit			kg			58.5					
Compressor	Quantity						1					
	Туре					Herme	tically sealed swing con	nressor				
Operation range	Cooling		Min.~Max.	°CDB		Therme	10.0~43.0	ipiessoi				
	Domestic he	ot water	Min.~Max.	°CDB			-25 ~35					
Refrigerant	Туре						R-32					
5	GWP						675.0					
	Charge			kg			1.50					
	Charge			TCO2Eq	1.01							
	Control			100224			Expansion valve					
Sound power level	Heating		Nom.	dBA	58	6		6	2			
	Cooling		Nom.	dBA	61			52				
	Heating		Nom.	dBA	44	4			9			
Sound pressure level								49 50				
Sound pressure level	Cooling		Nom.	dBA	48	4	9	5	0			
Sound pressure level Power supply	-	e/Frequency		dBA Hz/V	48	4	9 V3/1N~/50/230	5	0			

(1) Cooling Ta 35°C - LWE 18°C (DT = 5°C); heating Ta DB/WB 7°C/6°C - LWC 35°C (DT = 5°C) (2) Cooling Ta 35°C - LWE 7°C (DT = 5°C); heating Ta DB/WB 7°C/6°C - LWC 45°C (DT = 5°C) (3) According to EU n°811/2013 label lay-out 2019, on a scale from G to A+++.

# Daikin Altherma 3 ECH<sub>2</sub>O

#### Floor standing air to water heat pump for heating, cooling and hot water with thermal solar support

- > Integrated solar unit, offering top comfort in heating, hot water and cooling
- > Maximum use of renewable energy: uses heat pump technology for heating and solar support for space heating and domestic hot water production
- > Fresh water principle: hygienic water, with no need for thermal legionella disinfection
- > Maintenance-free tank: no corrosion, anode, scale or lime deposits, and no loss of water through safety valve
- > Solar support of domestic hot water with pressureless (drainback) solar system
- > Heat loss is reduced to a minimum thanks to the high quality insulation
- > App control possible for managing heating, hot water and cooling operation
- > Outdoor unit extracts heat from the outdoor air, even at -25°C
- > Possible to connect to photovoltaïc solar panels to provide energy for your heat pump



Efficiency data			EHS	5X + ERGA	04P30D + 04DV	04P50D + 04DV	08P30D + 06DV	08P50D + 06DV	08P30D + 08DV	08P50D + 08DV	
Heating capacity	Nom.			kW	4.30 (1)	/ 4.60 (2)	6.00 (1)	/ 5.90 (2)	7.50 (1)	/ 7.80 (2)	
Power input	Heating	Nom.		kW	0.85 (1)	/ 1.26 (2)	1.24 (1)	/ 1.69 (2)	1.63 (1)	/ 2.23 (2)	
Cooling capacity	Nom.			kW		/ 4.37 (2)		/ 4.87 (2)		/ 5.35 (2)	
Power input	Cooling	Nom.		kW		/ 1.14 (2)		/ 1.33 (2)		/ 1.51 (2)	
COP	3				5.10(1)	/ 3.65 (2)	4.85 (1)	/ 3.50 (2)	4.60 (1)	/ 3.50 (2)	
EER						/ 3.84 (2)		/ 3.67 (2)		/ 3.54 (2)	
Space heating	Average climate	General	SCOP			3.			32		
space neuting	water outlet 55°C		ns (Seasonal space	%			30				
	nater oddet oo e		heating efficiency)			1.					
			Seasonal space heating	eff. class			\++				
	Average climate	General	SCOP		4.	48	4.	47	4.	56	
	water outlet 35°C		ns (Seasonal space	%		1	76		1	79	
			heating efficiency)								
			Seasonal space heating	eff. class			A+-	++ (3)			
Domestic hot water heating	General	Declared lo	oad profile		L	XL	L	XL	L	XL	
	Average	ŋwh (water h	eating efficiency)	%	108	106	108	106	108	106	
<b>*</b>	climate	Water heating	g energy efficiency class					A			
Indoor Unit				EHSX	04P30D	04P50D	08P30D	08P50D	08P30D	08P50D	
Casing	Colour					Tr	affic white (RAL901	6) / Dark grey (RAL7 nt polypropylene	011)		
	Material										
Dimensions	Unit	HeightxWi	dthxDepth	mm	1891x595x615	1896x790x790	1891x595x615	1896x790x790	1891x595x615	1896x790x790	
Weight	Unit			kg	73	93	73	93	73	93	
Tank	Water volu			1	294	477	294	477	294	477	
	Maximum	water tempe	rature	°C				85			
Operation range	Heating	Ambient	Min.~Max.	°C			-2	5~25			
. 3	-	Water side	Min.~Max.	°C			18	3~65			
	Cooling	Ambient	Min.~Max.	°CDB			10	)~43			
		Water side	Min.~Max.	°C	5~22						
	Domestic	Ambient	Min.~Max.	°CDB	-25~35						
	hot water	Water side	Min.~Max.	°C			25	5~55			
Sound power level	Nom.			dBA			3	9.1			
Sound pressure level	Nom.			dBA				28			
Outdoor Unit				ERGA	04	DV	0	5DV	08	DV	
Dimensions	Unit		HeightxWidthxDepth	mm				384x388	v		
Weight	Unit		перникичникоерин	kg				8.5			
Compressor	Quantity			ĸġ				1			
compressor	Type						Hormotically scale	d swing compresso	r		
Operation range	Cooling		Min.~Max.	°CDB				a swing compresso )~43.0	1		
operation range	Domestic h	ot water	Min.~Max. Min.~Max.	°CDB				7~43.0 5 ~35			
Defrigerant		ot water	win.~Wax.	CDB				-35 -32			
Refrigerant	Туре										
	GWP							75.0			
	Charge			kg				.50			
	Charge			TCO2Eq				.01			
	Control							ion valve			
Sound power level	Heating		Nom.	dBA		58		60		52	
	Cooling		Nom.	dBA		51			62		
Sound pressure level	Heating		Nom.	dBA						19	
	Cooling		Nom.	dBA	4	18		49	5	50	
			011.	11 0/	Hz/V V3/1N~/50/230						
Power supply	Name/Phas Recommen	e/Frequency	//Voltage	HZ/V				~/50/230			

A Recommended fuses (1) Cooling Ta 35°C - LWE 18°C (DT = 5°C); heating Ta DB/WB 7°C/6°C - LWC 35°C (DT = 5°C) (2) Cooling Ta 35°C - LWE 7°C (DT = 5°C); heating Ta DB/WB 7°C/6°C - LWC 45°C (DT = 5°C)

(3) According to EU n°811/2013 label lay-out 2019, on a scale from G to A+++



## BLUEVOLUTIO





# Daikin Altherma 3 ECH<sub>2</sub>O



## BLUEVOLUTIO

# EHSXB-D FRGA-D\



Floor standing air to water neat pump for bivalen	ι
heating, cooling and hot water with thermal solar	r
support	

or standing air to water beat pump for bivalant

- > Integrated solar unit, offering top comfort in heating and hot water
- > Maximum use of renewable energy: uses heat pump technology for heating and solar support for space heating and domestic hot water production
- > Fresh water principle: hygienic water, with no need for thermal legionella disinfection
- > Maintenance-free tank: no corrosion, anode, scale or lime deposits, and no loss of water through safety valve
- > Bivalent system: combinable with a secondary heat source
- > Heat loss is reduced to a minimum thanks to the high quality insulation
- > App control possible for managing heating and hot water operation



Nom. Cooling Average climate water outlet 35°C Average climate water outlet 35°C General Average climate		SCOP ns (Seasonal space heating efficiency) SCOP ns (Seasonal space heating efficiency) Seasonal space heating ad profile ating efficiency energy efficiency class	%	4.30 (1) / 0.85 (1) / 5.56 (1) / 0.94 (1) / 5.10 (1) / 5.94 (1) / 4.	/ 1.26 (2) / 4.37 (2) / 1.14 (2) / 3.65 (2) / 3.84 (2) 3. 12 48	1.24 (1) 5.96 (1) 1.06 (1) 4.85 (1) 5.61 (1) 26 27	/ 5.90 (2) / 1.69 (2) / 4.87 (2) / 1.33 (2) / 3.50 (2) / 3.67 (2) +++ 47	7.50 (1) / 1.63 (1) / 6.25 (1) / 1.16 (1) / 4.60 (1) / 5.40 (1) / 3.3 13 4.4 17 17	/ 2.23 (2) / 5.35 (2) / 1.51 (2) / 3.50 (2) / 3.54 (2) 32 30 56	
Nom. Cooling Average climate water outlet 55°C Average climate water outlet 35°C General Average climate	Nom. General General Declared lo ŋwh (water he	ns (Seasonal space heating efficiency) Seasonal space heating SCOP ns (Seasonal space heating efficiency) Seasonal space heating ad profile ating efficiency)	kW kW eff. class % eff. class	0.85 (1), 5.56 (1), 0.94 (1), 5.10 (1), 5.94 (1), 4.	/ 1.26 (2) / 4.37 (2) / 1.14 (2) / 3.65 (2) / 3.84 (2) 3. 12 48	1.24 (1) 5.96 (1) 1.06 (1) 4.85 (1) 5.61 (1) 26 27	/ 1.69 (2) / 4.87 (2) / 1.33 (2) / 3.50 (2) / 3.67 (2)	1.63 (1)/ 6.25 (1)/ 1.16 (1)/ 4.60 (1)/ 5.40 (1)/ 3.3 13	/ 2.23 (2) / 5.35 (2) / 1.51 (2) / 3.50 (2) / 3.54 (2) 32 30 56	
Cooling Average climate water outlet 55°C Average climate water outlet 35°C General Average climate	General General Declared lo ŋwh (water he	ns (Seasonal space heating efficiency) Seasonal space heating SCOP ns (Seasonal space heating efficiency) Seasonal space heating ad profile ating efficiency)	kW % eff. class % eff. class	5.56 (1), 0.94 (1), 5.10 (1), 5.94 (1), 4.	/ 4.37 (2) / 1.14 (2) / 3.65 (2) / 3.84 (2) 3. 1: 48	5.96 (1) 1.06 (1) 4.85 (1) 5.61 (1) 26 27 4. 4. 4. 4. 4. 4. 4. 4. 4. 4.	/ 4.87 (2) / 1.33 (2) / 3.50 (2) / 3.67 (2) +++	6.25 (1) / 1.16 (1) / 4.60 (1) / 5.40 (1) / 3.3 13	/ 5.35 (2) / 1.51 (2) / 3.50 (2) / 3.54 (2) 32 30 56	
Cooling Average climate water outlet 55°C Average climate water outlet 35°C General Average climate	General General Declared lo ŋwh (water he	ns (Seasonal space heating efficiency) Seasonal space heating SCOP ns (Seasonal space heating efficiency) Seasonal space heating ad profile ating efficiency)	kW % eff. class % eff. class	0.94 (1) / 5.10 (1). 5.94 (1) / 4.	/ 1.14 (2) / 3.65 (2) / 3.84 (2) 3. 1. 48	1.06 (1) 4.85 (1) 5.61 (1) 26 27 <i>P</i> 4.	/ 1.33 (2) / 3.50 (2) / 3.67 (2) +++	1.16 (1) / 4.60 (1) / 5.40 (1) / 3.3 13	/ 1.51 (2) / 3.50 (2) / 3.54 (2) 32 30 56	
Average climate water outlet 55°C Average climate water outlet 35°C General Average climate	General General Declared lo ŋwh (water he	ns (Seasonal space heating efficiency) Seasonal space heating SCOP ns (Seasonal space heating efficiency) Seasonal space heating ad profile ating efficiency)	% eff. class % eff. class	5.10 (1) / 5.94 (1) / 4.	/ 3.65 (2) / 3.84 (2) 3. 1. 48	4.85 (1) 5.61 (1) 26 27 <i>A</i> 4.	/ 3.50 (2) / 3.67 (2) +++	4.60 (1) / 5.40 (1) / 3.3 13	/ 3.50 (2) / 3.54 (2) 32 30 56	
water outlet 55°C Average climate water outlet 35°C General Average climate	General Declared lo ŋwh (water he	ns (Seasonal space heating efficiency) Seasonal space heating SCOP ns (Seasonal space heating efficiency) Seasonal space heating ad profile ating efficiency)	eff. class % eff. class	5.94 (1) / 4.	/ 3.84 (2) 3. 12 48	5.61 (1) 26 27 <i>A</i> 4.	/ 3.67 (2)	5.40 (1) / 3.: 13	/ 3.54 (2) 32 30 56	
water outlet 55°C Average climate water outlet 35°C General Average climate	General Declared lo ŋwh (water he	ns (Seasonal space heating efficiency) Seasonal space heating SCOP ns (Seasonal space heating efficiency) Seasonal space heating ad profile ating efficiency)	eff. class % eff. class	4. L	3. 1: 48	26 27 4.	.++	3.: 13	32 30 56	
water outlet 55°C Average climate water outlet 35°C General Average climate	General Declared lo ŋwh (water he	ns (Seasonal space heating efficiency) Seasonal space heating SCOP ns (Seasonal space heating efficiency) Seasonal space heating ad profile ating efficiency)	eff. class % eff. class	L	48	27 		13	56	
Average climate water outlet 35°C General Average climate	Declared lo ŋwh (water he	heating efficiency) Seasonal space heating SCOP ns (Seasonal space heating efficiency) Seasonal space heating ad profile ating efficiency)	eff. class % eff. class	L	48	4.		4.	56	
water outlet 35°C General Average climate	Declared lo ŋwh (water he	Seasonal space heating SCOP ns (Seasonal space heating efficiency) Seasonal space heating ad profile ating efficiency)	% eff. class	L		4.				
water outlet 35°C General Average climate	Declared lo ŋwh (water he	SCOP ns (Seasonal space heating efficiency) Seasonal space heating ad profile ating efficiency)	% eff. class	L		4.				
water outlet 35°C General Average climate	Declared lo ŋwh (water he	ns (Seasonal space heating efficiency) Seasonal space heating ad profile ating efficiency)	eff. class	L			47			
General Average climate	ŋwh (water he	heating efficiency) Seasonal space heating ad profile ating efficiency)	eff. class		I.	70		1 1		
Average climate	ŋwh (water he	Seasonal space heating ad profile ating efficiency)							9	
Average climate	ŋwh (water he	ad profile ating efficiency)				A 1	++ (3)			
Average climate	ŋwh (water he	ating efficiency)	%		XL	L	XL		XL	
climate			%					L		
	water neating	energy emciency class		108	109	108	109	108	109	
C.L.							A			
			EHSXB	04P30D	04P50D	08P30D	08P50D	08P30D	08P50D	
					Tr			011)		
						Impact resista	nt polypropylene			
Unit	HeightxWic	lthxDepth	mm	1891x595x615	1896x790x790	1891x595x615	1896x790x790	1891x595x615	1896x790x79	
Unit			kg	76	99	76	99	76	99	
Water volun	ne		Ĩ	294	477	294	477	294	477	
Maximum water temperature °C							85			
Heating			°C			-2	5~25			
				18~65						
Cooling				10~43						
						5	~22			
Domestic										
	water side	WIIII. ~ WIAX.								
NOM.			UDA				20			
			ERGA	04	DV	00	DV	08	DV	
Unit		HeightxWidthxDepth	mm			740x8	84x388			
Unit			kq			5	8.5			
Quantity							1			
						Hermetically seale	d swing compresso	r		
		Min ~Max	°CDB							
	at water									
	ot water	WITH, TVICA,	CDD							
-										
			TCO2Eq			1.01				
Control										
Heating		Nom.	dBA	5	58		50	6	52	
Cooling		Nom.	dBA	6	51			62		
Heating		Nom.	dBA	4	14		47	4	9	
Cooling		Nom.	dBA	4	18		19	5	0	
	e/Frequency		Hz/V							
	Unit Water volun Maximum w Heating Cooling Domestic hot water Nom. Unit Quantity Type Cooling Domestic ho Type Cooling Cooling Cooling Cooling Cooling Cooling Cooling Cooling Cooling Cooling Cooling	Material Unit HeightxWic Unit HeightxWic Water volume Maximum water temper Heating Ambient Water side Cooling Ambient Water side Domestic Ambient Unit Unit Unit Unit Unit Unit Unit Cooling Domestic hot water Type Charge Charge Charge Control Heating Cooling Heating Cooling Cool	Material Unit HeightxWidthxDepth Unit HeightxWidthxDepth Water volume Maximum water temperature Heating Ambient Min.~Max. Water side Min.~Max. Cooling Ambient Min.~Max. Water side Min.~Max. Water side Min.~Max. Nom. Nom. Unit HeightxWidthxDepth Unit Quantity Type Cooling Min.~Max. Domestic hot water Min.~Max. SWP Charge Charge Control Heating Nom. Cooling Nom. Cooling Nom. Cooling Nom.	Material Unit HeightxWidthxDepth mm Unit HeightxWidthxDepth mm Water volume I Maximum water temperature °C Heating Ambient Min.~Max. °CC Water side Min.~Max. °CCB Water side Min.~Max. °CDB water side Min.~Max. °CDB not water Mater side Min.~Max. °CCB Nom. dBA Nom. dBA    ERGA Unit HeightWidthxDepth mm Unit HeightWidthxDepth mm Unit HeightWidthxDepth mm Unit Kg Quantity Type Cooling Min.~Max. °CDB Cooling Min.~Max. °CCB SWP Charge Kg Charge Kg Charge TCC02Eq Control Heating Nom. dBA Cooling Nom. dBA	Material     I891x595x615       Unit     HeightxWidthxDepth     mm       Nater volume     I     294       Maximum water temperature     °C       Heating     Ambient     Min.~Max.     °C       Water side     Min.~Max.     °C       Cooling     Ambient     Min.~Max.     °C       Domestic     Ambient     Min.~Max.     °C       Cooling     Ambient     Min.~Max.     °C       Domestic     Ambient     Min.~Max.     °C       Nom.     dBA         Nom.     dBA         Unit     HeightxWidthxDepth     mm        Gooling     Min.~Max.     °CDB <td< td=""><td>Material         1891x595x615         1896x790x790           Unit         HeightxWidthxDepth         mm         1891x595x615         1896x790x790           Water volume         I         294         477           Maximum water temperature         °C        </td><td>MaterialImpact resistarUnitHeightxWidthxDepthmm1891x595x6151896x790x7901891x595x615Water volumeI294477294Water volumeI294477294Maximum water temperature°C</td><td>MaterialImpact resistant polypropyleneUnitHeightXWidthxDepthnm1891x595x6151896x790x790Water volume11294477Maximum water temperature°CAmbientMin.~Max.°C-25-25Water sideMin.~Max.°C-25-25Water sideMin.~Max.°C-25-35OmesticAmbientMin.~Max.°C°C-25-35DomesticAmbientMin.~Max.°CNom.dBAVater sideMin.~Max.°C-25-35Nom.dBAVater sideMin.~Max.°C-25-35Nom.dBAVater sideMin.~Max.°C-25-35Nom.dBAVater sideMin.~Max.°CDB-25-35Vater sideMin.~Max.°CDB-25-35Nom.dBAVater sideMin.~Max.°CDB-25-35Vater sideMin.~Max.°CDB-25-35Vater sideS8-5Quantity-10.0-43.0Vater sideMin.~Max.°CDB-25-35Vater sideMin.~Max.°CDB-25-35Vater sideMin.~Max.°CDB-25-35Vater sideMin.~Max.°CDB-25-35Vater sideMin.~Max.°CDB-25-35Vater sideMin.~Max.<td>Material         Impact resistant polypropylene           Unit         HeightxWidthxDepth         mm         1891x595x615         1896x790x790         1891x595x615         1896x790x790         1891x595x615           Water volume         I         294         477         294         477         294           Maximum water temperature         °C        </td></td></td<>	Material         1891x595x615         1896x790x790           Unit         HeightxWidthxDepth         mm         1891x595x615         1896x790x790           Water volume         I         294         477           Maximum water temperature         °C	MaterialImpact resistarUnitHeightxWidthxDepthmm1891x595x6151896x790x7901891x595x615Water volumeI294477294Water volumeI294477294Maximum water temperature°C	MaterialImpact resistant polypropyleneUnitHeightXWidthxDepthnm1891x595x6151896x790x790Water volume11294477Maximum water temperature°CAmbientMin.~Max.°C-25-25Water sideMin.~Max.°C-25-25Water sideMin.~Max.°C-25-35OmesticAmbientMin.~Max.°C°C-25-35DomesticAmbientMin.~Max.°CNom.dBAVater sideMin.~Max.°C-25-35Nom.dBAVater sideMin.~Max.°C-25-35Nom.dBAVater sideMin.~Max.°C-25-35Nom.dBAVater sideMin.~Max.°CDB-25-35Vater sideMin.~Max.°CDB-25-35Nom.dBAVater sideMin.~Max.°CDB-25-35Vater sideMin.~Max.°CDB-25-35Vater sideS8-5Quantity-10.0-43.0Vater sideMin.~Max.°CDB-25-35Vater sideMin.~Max.°CDB-25-35Vater sideMin.~Max.°CDB-25-35Vater sideMin.~Max.°CDB-25-35Vater sideMin.~Max.°CDB-25-35Vater sideMin.~Max. <td>Material         Impact resistant polypropylene           Unit         HeightxWidthxDepth         mm         1891x595x615         1896x790x790         1891x595x615         1896x790x790         1891x595x615           Water volume         I         294         477         294         477         294           Maximum water temperature         °C        </td>	Material         Impact resistant polypropylene           Unit         HeightxWidthxDepth         mm         1891x595x615         1896x790x790         1891x595x615         1896x790x790         1891x595x615           Water volume         I         294         477         294         477         294           Maximum water temperature         °C	

(1) Cooling Ta 35°C - LWE 18°C (DT = 5°C); heating Ta DB/WB 7°C/6°C - LWC 35°C (DT = 5°C); (2) Cooling Ta 35°C - LWE 7°C (DT = 5°C); heating Ta DB/WB 7°C/6°C - LWC 45°C (DT = 5°C); (3) According to EU n°811/2013 label lay-out 2019, on a scale from G to A+++.

# Options

Туре		Material name	Daikin Altherma 3 ECH <sub>2</sub> O
	Room thermostat	RoCon U1 / EHS157034	
	Mixer module	RoCon M1 / EHS157068	
ontrols	Remote outdoor sensor	EKRSC1	ROTEX
	Gateway for apps	RoCon G1 / EHS157056	
	Back-up heater 1 kW + Switchbox	EKBUB1C + EKBUHSWB	
ack-up heater	Back-up heater 3 kW + Switchbox	EKBUB3C + EKBUHSWB	
	Back-up heater 9 kW + Switchbox	EKBU9C + EKBUHSWB	
	Hydraulic separator	HWC / 172900	p <u>arran</u>
lydraulics	Heat insulation for HWC	WHWC / 172901	
	Pump group with mixer module	156075	<b></b>
'ump group	Pump group without mixer module	156077	<b>↓</b> .Ⅰ ↓.Ⅰ
	Dirt separator SAS1	SAS1 / 156021	۶.
	Dirt separator SAS2	SAS2 / 156023	₽.
dditional onnections	Biv connector kit	141589	
	DB connector kit	141590	
	Terminal connection kit	141592	
	Connector external heater	141591	
Other	Low sound cover for ERGA-D	EKLN-A	







### **BLUEVOLUTION**


# Daikin Altherma 3 wall mounted unit

# Why choose Daikin wall mounted unit?

The Daikin Altherma 3 split wall mounted unit offers heating and cooling with high flexibility for a quick and easy installation, with an optional connection to deliver domestic hot water.

# High flexibility for installation and domestic hot water connection

- Inclusion of all hydraulic components means no third party components are required
- > PCB board and hydraulic components are located in the front for easy access
- > Compact dimensions allows for small installation space, as almost no side clearances are required.
- > The unit's sleek design blends in with other household appliances.
- > Combine with a stainless steel or ECH,O thermal store



#### Flexibility in providing domestic hot water

If the end user only requires hot water and installation height is limited, a separate stainless steel tank provides the required installation flexibility.

ECH<sub>2</sub>O thermal store range: additional hot water comfort

Combine your wall mounted unit with a thermal store for additional hot water comfort.

- Fresh water principle: receive domestic hot water on demand while eliminating the risk of contamination and sedimentation
- > Optimal domestic hot water performance: with high tapping performance
- > Fit for future possibility to integrate with renewable solar energy and other heat sources, e.g. fireplace
- Lightweight and robust build on the unit combined with cascade principle offers flexible installation options



#### How does it work?

Build for small and large homes, customers can choose between a pressureless and pressurised hot water system

Example of installation with a stainless steel domestic hot water tank.



Daikin Altherma 3

wall mounted unit

for low energy houses

components are required

no side clearances are required.

easy access

011-1W0218-219

011-1W0221 011-1W0246-247

low temperature split

Wall mounted heating only air-to-water heat pump ideal

> PCB board and hydraulic components are located in the front for

> Compact dimensions allows for small installation space, as almost

> The unit's sleek design blends in with other household appliances. > Combine with a stainless steel tank or ECH<sub>2</sub>O thermal store. > Outdoor unit extracts heat from the outdoor air, even at -25°C

> Inclusion of all hydraulic components means no third party



## BLUEVOLUTION









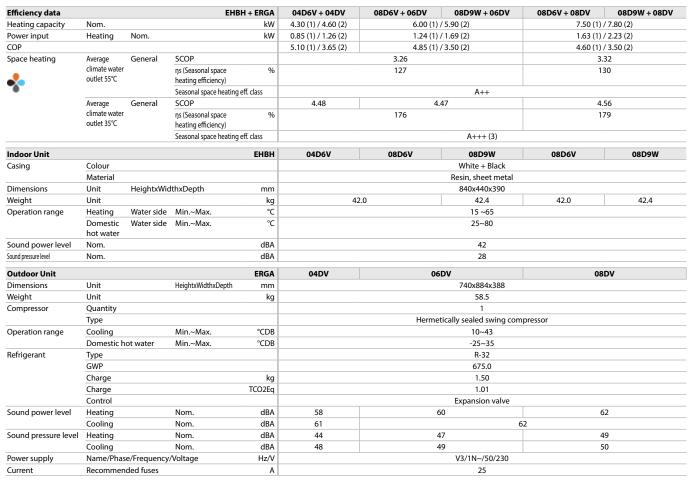


FRGA-DV

(3)







(1) Cooling Ta 35°C - LWE 18°C (DT = 5°C); heating Ta DB/WB 7°C/6°C - LWC 35°C (DT = 5°C) (2) Cooling Ta 35°C - LWE 7°C (DT = 5°C); heating Ta DB/WB 7°C/6°C - LWC 45°C (DT = 5°C); (3) According to EU n°811/2013 label lay-out 2019, on a scale from G to A+++

**Daikin Altherma 3** 

wall mounted unit

low energy houses

easy access

011-1W0218-219

011-1W0221 011-1W0246-247

Efficiency data

c

components are required

no side clearances are required.

low temperature split

> Inclusion of all hydraulic components means no third party

> PCB board and hydraulic components are located in the front for

> Compact dimensions allows for small installation space, as almost

> The unit's sleek design blends in with other household appliances. > Combine with a stainless steel tank or ECH<sub>2</sub>O thermal store. > Outdoor unit extracts heat from the outdoor air, even at -25°C



### **BLUEVOLUTION**





EHBX-D6V



(3)

08D6V + 06DV



08D9W + 08DV



08D9W + 06DV



08D6V + 08DV

Heating capacity	Nom.			kW	4.30 (1) / 4.60 (2)	6.00 (1)	/ 5.90 (2)	7.50 (1)	/ 7.80 (2)		
Power input	Heating	Nom.		kW	0.850 (1) / 1.26 (2)	1.24 (1)	/ 1.69 (2)	1.63 (1) / 2.23 (2)			
Cooling capacity	Nom.			kW	5.56 (1) / 4.37 (2) 5.96 (1) / 4.87 (2)			6.25 (1) / 5.35 (2)			
Power input	Cooling	Nom.		kW	0.940 (1) / 1.14 (2) 1.06 (1) / 1.33 (2)			1.16 (1) / 1.51 (2)			
СОР					5.10 (1) / 3.65 (2)	4.85 (1)	/ 3.50 (2)	4.60 (1)	/ 3.50 (2)		
EER					5.94 (1) / 3.84 (2)	5.61 (1)	/ 3.67 (2)	5.40 (1) / 3.54 (2)			
Space heating	Average	General	SCOP		3.26			3.32			
	climate water outlet 55°C		ns (Seasonal space heating efficiency)	%	127			130			
•			Seasonal space heating	g eff. class			A++				
	Average	General	SCOP		4.48	4.	.47	4	.56		
	climate water outlet 35°C		ns (Seasonal space heating efficiency)	%		176		1	79		
			Seasonal space heating	g eff. class		A+++ (3)					
Indoor Unit				EHBX	04D6V	08D6V	08D9W	08D6V	08D9W		
Casing	Colour		LIDA				White + Black				
-	Material			i			Resin, sheet metal	Resin, sheet metal			
Dimensions	Unit	HeightxWio	dthxDepth	mm			840x440x390				
Weight	Unit	-		kg	42.0	)	42.4	42.0	42.4		
Operation range	Heating	Water side	Min.~Max.	°C	15 ~65						
	Domestic hot water	Water side	Min.~Max.	°C			25~80				
Sound power level	Nom.			dBA			42				
Sound pressure level	Nom.			dBA			28				
Outdoor Unit				ERGA	04DV	06	DV	30	BDV		
Dimensions	Unit		HeightxWidthxDepth	mm			740x884x388				
Weight	Unit			kg			58.5				
Compressor	Quantity						1				
	Туре					Herme	tically sealed swing comp	ressor			
Operation range	Cooling		Min.~Max.	°CDB			10~43				
	Domestic h	ot water	Min.~Max.	°CDB			-25~35				
Refrigerant	Туре						R-32				
	GWP						675.0				
	Charge			kg			1.50				
	Charge			TCO2Eq			1.01				
	Control						Expansion valve				
Sound power level	Heating		Nom.	dBA	58	6	50		52		
Cooling Nom. dBA 61				62							
Sound pressure level	Heating		Nom.	dBA	44	2	17		49		
	Cooling		Nom.	dBA	48	2	19	1	50		
Power supply	Name/Phas	e/Frequency	Noltage	Hz/V	V3/1N~/50/230						
rowei suppiy	Nume/Thus	e/mequency	/ voltage	112/ 1	25						

(1) Cooling Ta 35°C - LWE 18°C (DT = 5°C); heating Ta DB/WB 7°C/6°C - LWC 35°C (DT = 5°C) (2) Cooling Ta 35°C - LWE 7°C (DT = 5°C); heating Ta DB/WB 7°C/6°C - LWC 45°C (DT = 5°C)

EHBX + ERGA


04D6V + 04DV

(3) According to EU n°811/2013 label lay-out 2019, on a scale from G to A+++

#### 27

# Options

	Туре	Material name		Daikin Altherma 3 LT split Wall mounted	Daikin Altherma 3 LT split Floor standing
	Remote user interface	BRC1HHDW/S/K	-21-	•	•
	LAN Adapter + PV Solar connection	BRP069A61	-	•	•
Controls	LAN only	BRP069A62	-	•	•
Controis	Room thermostat (wired)	EKRTWA	000 Press	•	•
	Room thermostat (wireless)	EKRTR1	1	•	•
	External sensor	EKRTETS	Q	•	•
	Demand PCB	EKRP1AHTA	General B	•	•
Adapter	Digital I/O PCB	EKRP1HBAA		•	•
Back-up heater	Back-up heater kit	EKLBUHCB6W1			only for EHVH-DV(G)
Installation	Bi-zone kit (watts kit)	BZKA7V3		•	(excluding EHVZ)
Consore	Remote indoor sensor	KRCS01-1		•	•
Sensors	Remote outdoor sensor	EKRSCA-1		•	•
	PC USB Cable	EKPCCAB4	J	•	•
Others	Conversion kit	EKHBCONV		•	
		EKHVCONV			•
	Low sound cover for ERGA-D	EKLN-A		•	•



# Thermal stores and tank Hot water heating installation options

# Why choose a thermal store or domestic hot water tank?

Whether you only need hot water or you want to combine your hot water with solar systems, we offer you the best solutions to the highest levels of comfort, energy efficiency and reliability.





Stai

# Domestic Thermal store hot water tank

#### Stainless steel tanks

#### Comfort

> Available in 150, 180, 200, 250 and 300 litres in stainless steel EKHWS(U)-D

#### Efficiency

- > High-quality insulation keeps heat loss to a minimum
- > Efficient temperature heating: from 10°C to 50°C in only 60 minutes
- > Available as an integrated solution or separate tank

#### Reliability

> At necessary intervals, the unit can heat up water up to 60°C to prevent the risk of bacteria growth

# The ECH<sub>2</sub>O thermal store range

# **ECH**<sub>2</sub>**O** thermal store: additional hot water comfort

Combine your monobloc with a thermal store to achieve the ultimate comfort at home.

- Fresh water principle: receive domestic hot water on demand while eliminating the risk of contamination and sedimentation
- Optimal domestic hot water performance: the low temperature evolution enables high tapping performance
- > Fit for the future: possibility to integrate with renewable solar energy and other heat sources, e.g. fireplace
- Lightweight and robust build of the unit combined with the cascade principle offers flexible installation options

Built for small and large homes, customers can choose between a pressureless and a pressurised hot water system.

#### Pressureless (drain-back) solar system

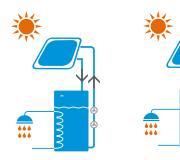
- The solar collectors are only filled with water when sufficient heating is provided by the sun
- The pumps in the control and pump unit switch on briefly and fill the collectors with storage tank water
- After filling, water circulation is maintained by the remaining pump

#### Efficiency

- > Fit for the future: maximise renewable energy sources
   > Intelligent Heat Storage Management: ensures continuous heating during defrost mode, and uses
- stored heat for space heating
  > High-quality insulation keeps heat loss to a minimum

#### Reliability

 Maintenance-free tank: no corrosion, anode, scale or lime deposits, and no water loss through the safety valve

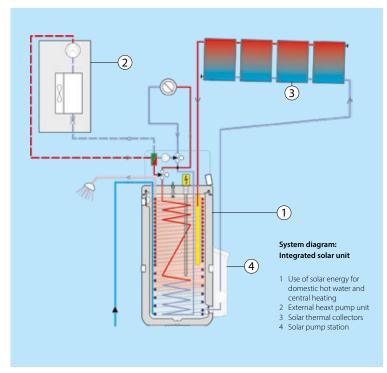


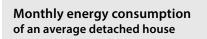
Drain-back solar system

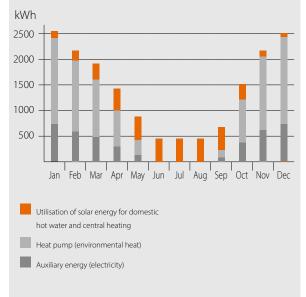
Pressurised solar system

#### Pressurised solar system

- System is filled with heat transfer fluid with the correct amount of antifreeze to avoid freezing in winter
- > System is pressurised and sealed







# Thermal store

#### Plastic domestic hot water tank with solar support

- Tank designed for connection with pressurised thermal solar system
- > Tank designed for connection with drainback thermal solar system
- > Available in 300 and 500 liters
- > Large hot water storage tank to provide domestic hot water at any time
- > Heat loss is reduced to a minimum thanks to the high quality insulation
- > Space heating support possible (500l tank only)



EKHWP500B

EKHWP300B

Accessory			EKHWP	300B	500B	300PB	500PB		
Casing	Colour			Traffic white (RAL9016) / Dark grey (RAL7011)					
	Material			Impact resistant polypropylene					
Dimensions	Unit	Width	mm	595	790	595	790		
		Depth	mm	615	790	615	790		
Weight	Unit	Empty	kg	58	82	58	89		
Tank	Water volu	me	1	294	477	294	477		
	Material				Polypro	pylen			
	Maximum	water temperature	°C		85	5			
	Insulation	Heat loss	kWh/24h	1.5	1.7	1.5	1.7		
	Energy effic	ciency class			В				
	Standing h	eat loss	W	64	72	64	72		
	Storage vol	lume	1	294	477	294	477		
Heat exchanger	Domestic	Quantity		1					
	hot water	Tube material			Stainless steel	(DIN 1.4404)			
		Face area	m²	5.600	5.800	5.600	5.900		
		Internal coil volume	1	27.1	28.1	27.1	28.1		
		Operating pressure	bar		6				
		Average specifc thermal output	W/K	2,790	2,825	2,790	2,825		
	Charging	Quantity			1				
		Tube material			Stainless steel	(DIN 1.4404)			
		Face area	m²	3	4	3	4		
		Internal coil volume	1	13	18	13	18		
		Operating pressure	bar		3				
		Average specifc thermal output	W/K	1,300	1,800	1,300	1,800		
	Pressurised solar	Average specifc thermal output	W/K		-	390.00	840.00		
	Auxiliary solar	Tube material		-	Stainless steel (DIN 1.4404)	-	Stainless stee (DIN 1.4404)		
	heating	Face area	m²	-	1	-	1		
		Internal coil volume	1	-	4	-	4		
		Operating pressure	bar	-	3	-	3		
		Average specifc thermal output	W/K	-	280	-	280		

# Domestic hot water tank

#### Stainless steel domestic hot water tank

> Available in 150, 180, 200, 250 and 300 litres in stainless steel EKHWS(U)-D



Accessory			EKHWS	150(U)D3V3	180(U)D3V3	200(U)D3V3	250(U)D3V3	300(U)D3V3		
Casing	Colour			Neutral white						
	Material			Epoxy coated steel / Epoxy-coated mild steel						
Weight	Unit	Empty	kg	45	50	53	58	63		
Tank	Water volu	me	1	145	174	192	242	292		
	Material			Stainless steel (EN 1.4521)						
<b>_</b>	Maximum water temperature °C			75						
•	Insulation	Insulation Heat loss		1.1	1.2	1.3	1.4	1.6		
	Energy effi	Energy efficiency class		В						
	Standing h	Standing heat loss		45	50	55	60	68		
	Storage vo	ume	1	145	174	192	242	292		
Heat exchanger	Domestic	Domestic Quantity		1						
	hot water	Tube material								
		Face area	m²	1.050	1.400		1.800			
		Internal coil volume	1	4.9	6.5		8.2			
		Operating pressure	bar	10						
Booster heater	Capacity		kW			3				
Power supply	Phase/Freq	uency/Voltage	Hz/V			1~/50/230				



# Madoka The beauty of simplicity.



RAL 9006 (metallic) BRC1HHDS



RAL 9005 (matt) BRC1HHDK



# User-friendly wired remote controller with premium design

# Madoka combines refinement and simplicity

- > Sleek and elegant design
- > Intuitive touch-button control
- > Three colours to match any interior
- > Compact, measures only 85 x 85 mm



reddot award 2018 winner



#### BRC1HHDW / BRC1HHDS / BRC1HHDK

# Madoka wired remote controller for Daikin Altherma 3

A new generation of user interface, redesigned and intuitive



> Replacing EKRUDAS for the Daikin Altherma 3 wall mounted and floor standing:





# Intuitive control with a premium design:

The smooth curves of the Madoka controller offer a sleek, refined shape which is distinguished by its striking blue circular display. Presenting a clear visual reference with large easy to read numbers, the controller features are accessed through three touch buttons, which combine intuitive control with easy adjustability for an enhanced user experience.



# Three colours to match any interior design:

No matter your interior design, Madoka will match it. Silver gives an additional touch to stand out in any interior or application, while Black is an ideal match for darker, stylish interiors. White offers a sleek, modern look.

# Easily set operation parameters:

Setting and finetuning your controller is simple and helps you attain higher energy savings and more comfort. The system enables you to select the space operation mode (heating, cooling or automatic), set the desired room teperature and control the domestic hot water temperature.

#### Easy Update via Bluetooth:

It is strongly recommended that the user interface has the latest software version. To update the software or check if updates are available, you need a mobile device and the Madoka Assistant app. This app is available from Google Play and the Apple Store







# www.daikin.eu/madoka



# Daikin Online Controller

The Daikin Online Controller application can control and monitor the status of your heating system and allows you to:

#### Monitor

- > The status of your heating system
- > Your energy consumption graphs\*

#### Schedule

- > Schedule the set temperature\* and operation mode
- with up to 6 actions per day for 7 days
- > Enable holiday mode
- > View in intuitive mode

#### Control \*\*

- > The operation mode and set temperature
- > Remotely control your system and domestic
- hot water \*Starting with ERGA-D

- \*Control via the app > Room thermostat control for space heating and domestic hot water > Leaving water temperature control for domestic hot water
- External control for domestic hot wate



#### **Daikin Online Heating Control**

The Daikin Online Control Heating app is a multifaceted programme that allows customers to control and monitor the status of their heating system.

#### Main features

- > 'Daikin Eye' (intuitive setting)
- > Tank temperature monitoring
- > Equipped with GDPR (data protection)
- > Remote firmware update of LAN Adapter
- > Control over multiple unit locations

#### **Applicable Daikin units**

- > Daikin Altherma low temperature split
- > Daikin Altherma low temperature monobloc (5-7 kW)
- > Daikin Altherma ground source heat pump
- > Daikin Altherma hybrid heat pump
- > Wall mounted gas condensing boiler D2CND
- > GCU compact

# EKRTR/EKRTW

#### Control

The LCD screen of the room thermostat presents the necessary information regarding the setting of the Daikin Altherma system.

#### Comfort

An external sensor (EKRTETS) can be placed between the underfloor heating and the floor, as an alternative to the wireless room thermostat.

#### **General features**

- > Set the temperature of the room based on measurements from the built-in or external sensor
- > Off function (with integrated frost-protection
- function)
- > Holiday function mode
- Comfort and reduced function modes
- > Time (day and month)
- > Programmable weekly timer with 2 user defined and 5 preset programmes, with up to 12 actions per day
- Keylock function
- > Set limits: the installer can change the upper and lower limits
- > Floor temperature protection

#### Applicable Daikin units

> Combinable to all Daikin units



# Discover a world of silence

The low sound cover is the ideal and practical way to lower the sound of the Daikin Altherma outdoor unit. It allows for the unit to be ine line with local regulations on sound emission or in the case of limited space, when the unit is installted close to a neighbouring property. With the use of this new Low Sound Cover, the sound performances of the Daikin Altherma outdoor units can be reduced with an additional -3 dB(A).

### Sound reduction

Reducing the emitted sound with -3 dB(A) which corresponds to more than 50% reduction of the sound level
To use with Daikin Altherma ERGA-D or ERLQ-C outdoor units

- In night mode, the sound is reduced to less than 35 dB(A) at 3 metres.

# Functional and modern outlook



The smooth and discrete design blends in with today's house architecture.

# Safeguarded performance & warranty

- The installation of the low sound cover has no impact on the heating performances of your outdoor unit, only the noise is reduced. - Your warranty remains unchanged.




# Quick installation

- The low sound cover is delivered in a flat pack

- It can be installed over a floor or a wall mounted outdoor unit
- The cover can easily be assembled, based on a set of simple and straightforward instructions, delivered with the pack
- The installation of the low sound cover takes less than 20 minutes

			Wall m	nounted	Floor standing	integrated tank
						EHVH08S23DAV(G)
						EHVH08S18DA6V(G)
					EHVH04S23DAV(G)	EHVH08S23DA6V(G)
					EHVH04S18DA6V(G)	EHVH08S18DA9W(G)
					EHVH04S23DA6V(G)	EHVH08S23DA9W(G)
				EHBH08DA6V	EHVX04S18DA3V(G)	EHVX08S18DA6V(G)
				EHBH08DA9W	EHVX04S18DA6V(G)	EHVX08S23DA6V(G)
			EHBH04DA6V	EHBX08DA6V	EHVX04S23DA3V(G)	EHVX08S18DA9W(G)
Туре	Description	Material name	EHBX04DA6V	EHBX08DA9W	EHVX04S23DA6V(G)	EHVX08S23DA9W(G)
Outdoor unit	,	ERGA04DAV3	٢		0	
		ERGA06DAV3		0		•
		ERGA08DAV3		0		•
Options	Digital PCB	EKRP1HBAA	•	0	•	•
	Demand PCB	EKRP1AHTA	•	6	•	•
	User interface	BRC1HHDK/S/W	•	0	•	
		BRP069A61		0	•	
	LAN Adapter	BRP069A62	•		•	•
	Remote indoor sensor	KRCS01-1	•	0	•	•
	Remote outdoor sensor	EKRSCA1	•	6	•	•
	PC USB Cable	EKPCCAB4		0	•	•
	Back-up heater kit	EKLBUHCB6W1	-		<ul> <li>only for EHVH-DV(G)</li> </ul>	only for EHVH-DV(G)
Heat pump convector		FWXV15AVEB	•	0	•	•
	-	FWXV20AVEB			•	
Thermal stores	Polypropylene (with drainback solar)	EKHWP300B	•	0	-	-
		EKHWP500B	•	6		
	Polypropylene (with pressurised solar)	EKHWP300PB	•			
		EKHWP500PB	•	6		
Bi-zone kit	Watts kit	BZKA7V3	•	6	•	•
Room thermostat	Wired	EKRTWA				
Norm mermostat	Wireless	EKRTWA EKRTR1			•	
	External sensor	EKRTETS			•	-
Stainless steel tank		EKHWS(U)-D	•	0		
Stamess steer tark	-		•			
0.41.000		EKSRPS4A				
Options	Room thermostat					
	Mixer module					
	Outdoor sensor for RoCon controller					
	Gateway for apps					
	Back-up heater 1 kW / 3kW / 9kW					
	Hydraulic separator					
	Heat insulation for HWC					
	Mixing group with integrated high efficiency pump					
	Mixing group with integrated high efficiency pump (PWM)					
	Pump group with mixer module					
	Pump group without mixer module					
	Connection kit for MK1	<u></u>				
	Dirt separator SAS1					
	Dirt separator SAS2		Τ	Γ		
	Biv connector kit			<b></b>		
	DB connector kit					
	Terminal connection kit					
	Connector external heater					
						1

Floor standing in	ntegrated bi-zone	Floor standing integrated ECH2O	Solar kit	Outdoor drain pan kit	Moutning feet	Heater tape for drain pan	Valve kit	Low sound cover
	EHVZ08S18DA6V(G)	EHSH-D						
	EHVZ08S23DA6V(G)	EHSHB-D						
	EHVZ08S18DA9W(G)	EHSB-D						
EHVZ04S18DA6V(G)	EHVZ08S23DA9W(G)	EHSBX-D	EKSRPS4A	EKDP008D	EKFT008D	EKDPH008CA	EKVKHPC	
٥		•		•	•	•		•
	6	•		•	۲	•		•
	•	•		•	٠	•		•
•	•							
0	•							
0								
0								
0								
0								
٥								
0								
		•						_
0	<b>O</b>						<u> </u>	
0								
			0					
			0					
			0					
			•					
0								
		<b>O</b>						
		0						
		•						
		•						
		•						
		•						
		•						
		•						
		٢						
		•						
		•						
		•						
		•						
								_
		0						
		•						



Daikin Europe N.V. Naamloze Vennootschap Zandvoordestraat 300 · 8400 Oostende · Belgium · www.daikin.eu · BE 0412 120 336 · RPR Oostende (Publisher)





Daikin Europe N.V. participates in the Eurovent Certified Performance programme for Liquid Chilling Packages and Hydronic Heat Pumps, Fan Coil Units and Variable Refrigerant Flow systems. Check ongoing validity of certificate: www.eurovent-certification.com

ECPEN18-786B





Printed on non-chlorinated paper.